



Not All Technology Funds Are Created Equal

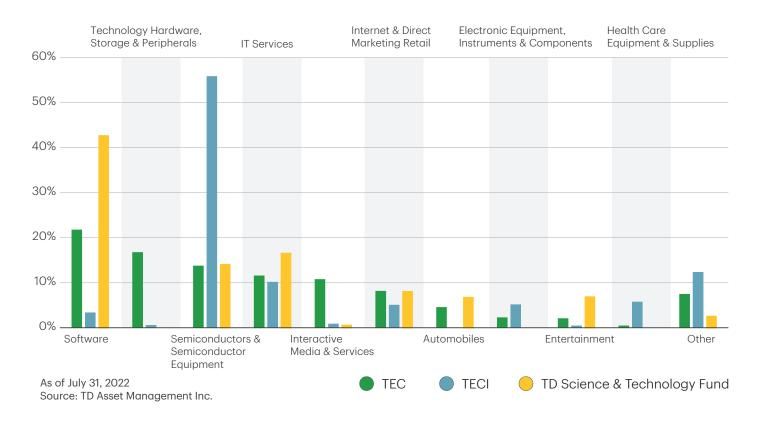
Comparing TD Technology Funds

There are a variety of funds out there that are known as "technology centric". However, not all funds are created equal and there are some important differences. TD Asset Management Inc. (TDAM) has three TD technology focused funds that can be used together, or individually to gain exposure to the technology sector.

| As of July 31, 2022 | TD Global Technology Leaders Index ETF (TEC) | TD Global Technology Innovators Index ETF (TECI) | TD Science & Technology Fund |
|---|---|---|--|
| Investment Approach | Passively managed and seeks to replicate a custom designed technology index | Passively managed and seeks to replicate a custom designed technology index | Actively managed and buy and sell decisions made by the portfolio manager |
| Focus Area | Broad Coverage: Core Technology + Emerging Technology Themes | Technology of Tomorrow, Today: Invest in the technology trends of the next decade | Growth & Innovation: Companies engaged in R&D related to Science & Technology |
| Currency Hedge | Unhedged | Unhedged | Opportunistic, up to 100% |
| Market Cap. Focus | Large (some mid.) | Mid-Large (Max \$500B mkt cap) | All-Cap |
| Emerging Mkts Exposure | De Minimis | Permitted | Permitted |
| Management Fee | 0.35% | 0.45% | 1.25% (F-series) |
| Current # Holdings | 272 | 100 | 75 |
| Current Portfolio Concentration (Top 10) | 58% | 61% | 56% |

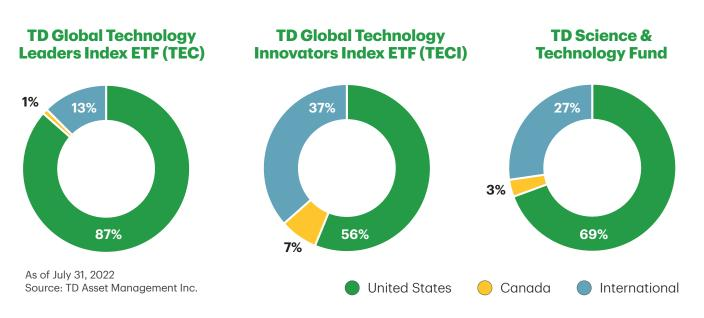
What sectors are they invested in?

While all three funds could be viewed as technology centric, they each focus on different technological themes within the sector. Let's take a closer look at the sector breakdown within these funds.



As you can see, using all three funds in a portfolio can have diversification benefits, especially within software, technology hardware and semi-conductor sub-sectors.

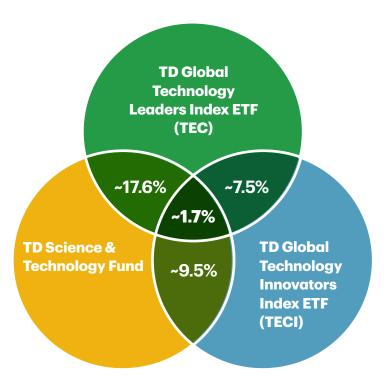
Where are they invested?



Should I only have one technology fund in my portfolio?

The correct answer to this question is a little more complicated than just looking at the investment approach of the fund. **Figure 1** below shows how there is very little holdings overlap¹ amongst the three funds. Therefore, owning all three together could provide a broader exposure to the technology sector.

Figure 1



As of June 30, 2022. Source: TD Asset Management Inc.

¹ Overlap is calculated by comparing the common holdings. For example, if the TD Global Technology Leaders Index ETF holds Company A at 8% weighting, and the TD Science & Technology Fund holds Company A at 3% weighting, the result would be 3% common holding (3% overlap).

Owning all three of these technology funds would yield only three common holdings held in each fund, resulting in an overlap of just 1.7%. Additionally, if you combine any two of the funds, the most overlap you would achieve is 17.6%.

Not surprisingly, the Technology Sector is always changing, and as such, diversification should be top of mind when gaining exposure. At TDAM, we purposefully built these solutions with diversification benefits in mind:

TD Global Technology Leaders Index ETF (TEC): Get instant pure broad exposure to the global technology space with an ETF that is designed to evolve with the market through a custom index.

TD Global Technology Innovators Index ETF (TECI): Gain exposure to the technology companies of tomorrow.

TD Science & Technology Fund: Get active management and access to a high conviction portfolio of quality technology names.

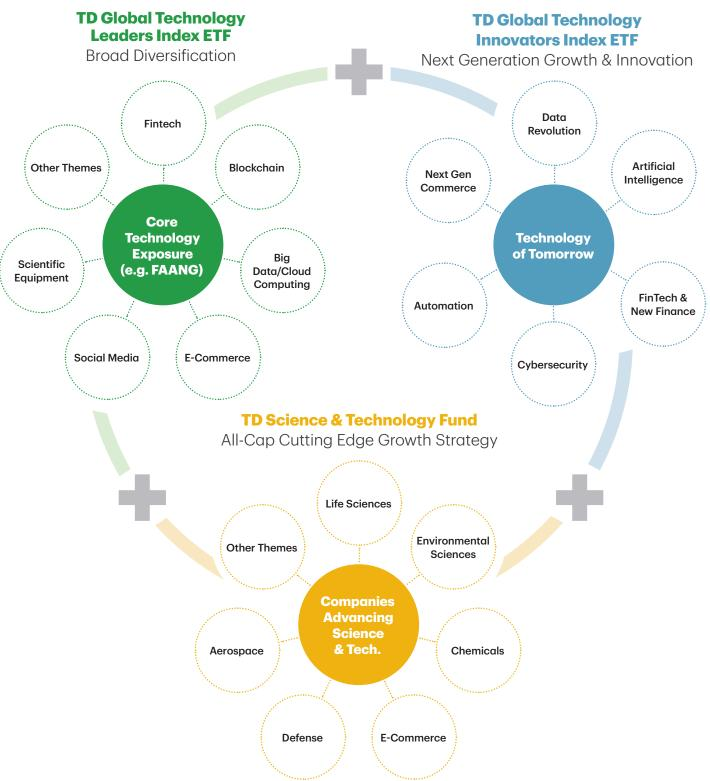
With TDAM solutions, you have the option of using one, two, or all three in your portfolio to meet your unique needs — **the choice is yours**.

Diversification

Core Technology Exposure = Passive Diversification + Active Growth

The graphic (Figure 2) below gives a look into what exposures investors receive in each fund as well as the exposure characteristics of each fund. Core technology exposure can be achieved through passive diversification within the TD Global Technology Leaders Index ETF and TD Global Technology Innovators Index ETF, while an active growth strategy can be offered through the TD Science and Technology Fund.

Figure 2





To learn more about the TD Technology ETFs, visit our **Technology ETF landing Page** >

Connect with TD Asset Management



(0922)







The information contained herein has been provided by TD Asset Management Inc. (TDAM) and is for information purposes only. The information has been drawn from sources believed to be reliable. Graphs and charts are used for illustrative purposes only and do not reflect future values or future performance of any investment. The information does not provide financial, legal, tax or investment advice. Particular investment, tax, or trading strategies should be evaluated relative to each individual's objectives and risk tolerance. Certain statements in this document may contain forward-looking statements ("FLS") that are predictive in nature and may include words such as "expects", "anticipates", "intends", "believes", "estimates" and similar forward-looking expressions or negative versions thereof. FLS are based on current expectations and projections about future general economic, political and relevant market factors, such as interest and foreign exchange rates, equity and capital markets, the general business environment, assuming no changes to tax or other laws or government regulation or catastrophic events. Expectations and projections about future events are inherently subject to risks and uncertainties, which may be unforeseeable. Such expectations and projections may be incorrect in the future. FLS are not guarantees of future performance. Actual events could differ materially from those expressed or implied in any FLS. A number of important factors including those factors set out above can contribute to these digressions. You should avoid placing any reliance on FLS. Commissions, management fees and expenses all may be associated with mutual fund and/or exchange- traded fund ("ETF") investments (collectively, "the Funds"). Trailing commissions may be associated with mutual fund investments. ETF units are bought and sold at market price on a stock exchange and brokerage commissions will reduce returns. Please read the fund facts or summary documents and the prospectus, which contain detailed investment information, before investing in the Funds. The Funds are not covered by the Canada Deposit Insurance Corporation or by any other government deposit insurer and are not guaranteed or insured. Their values change frequently. There can be no assurances that a money market fund will be able to maintain its net asset value per unit at a constant amount or that the full amount of your investment will be returned to you. Past performance may not be repeated. The TD Global Technology Leaders Index ETF is not sponsored, promoted, sold or supported in any other manner by Solactive AG nor does Solactive AG offer any express or implicit guarantee or assurance either with regard to the results of using the Solactive Global Technology Leaders Index (CA NTA) ("Index") and/or any trademark(s) associated with the Index or the price of the Index at any time or in any other respect. The Index is calculated and published by Solactive AG. Solactive AG uses its best efforts to ensure that the Index is calculated correctly. The TD Global Technology Innovators Index ETF is not sponsored, promoted, sold or supported in any other manner by Solactive AG nor does Solactive AG offer any express or implicit guarantee or assurance either with regard to the results of using the Solactive Global Technology Innovators Index (CA NTR) ("Index") and/or any trademark(s) associated with the Index or the price of the Index at any time or in any other respect. The Index is calculated and published by Solactive AG. Solactive AG uses its best efforts to ensure that the Index is calculated correctly. Irrespective of its obligations towards TDAM, Solactive AG has no obligation to point out errors in the Index to third parties including but not limited to investors and/or financial intermediaries of the TD ETF. Neither publication of the Index by Solactive AG nor the licensing of the Index or any trademark(s) associated with the Index for the purpose of use in connection with the TD ETF constitutes a recommendation by Solactive AG to invest capital in said TD ETF nor does it in any way represent an assurance or opinion of Solactive AG with regard to any investment in this TD ETF. TD Asset Management Inc. is a wholly-owned subsidiary of The Toronto-Dominion Bank. ® The TD logo and other TD trademarks are the property of The Toronto-Dominion Bank or its subsidiaries.