THE TORONTO-DOMINION BANK

Notice of annual meeting of common shareholders and management proxy circular

Annual meeting March 30, 2017





Welcome to TD Bank's Notice of Annual Meeting of Common Shareholders and Management Proxy Circular. This PDF version of the Circular has been enhanced with navigation and task buttons to help you navigate through the document and find the information you want more quickly. The table of contents, highlighted page references and URLs link to pages and sections within the document as well as to outside websites. The task buttons provide quick access to search, print, save to disk and view options, but may not work on all browsers or tablets.

Navigation and Task buttons



Search

Print

Save to Disk

Two Page View

Single Page View

Table of Contents

Next Page

Previous Page

Last Page Visited

The Toronto-Dominion Bank Notice of Annual Meeting of Common Shareholders

WHEN WHERE

Thursday, March 30, 2017 9:30 a.m. (Eastern)

Design Exchange TD Centre, 234 Bay Street Toronto, Ontario M5K 1B2

BUSINESS OF THE MEETING

At the meeting, shareholders will be asked to:

- Receive the financial statements for the year ended October 31, 2016, and the auditor's report on the statements
- 2. Elect directors
- 3. Appoint the auditor
- Consider an advisory resolution on the approach to executive compensation disclosed in the management proxy circular
- 5. Consider the shareholder proposals set out on pages 59 to 65 of this management proxy circular
- 6. Consider any other business which may properly come before the meeting

You can read about each item of business beginning on page 6 of the management proxy circular.

Holders of common shares on February 1, 2017 are eligible to vote on each of the matters to be voted on at the meeting, subject to applicable *Bank Act* (Canada) restrictions. There were 1,859,768,292 common shares of The Toronto-Dominion Bank outstanding on February 1, 2017.

Your vote is important. If you cannot attend the meeting, you are encouraged to vote your shares. To ensure your vote is counted, proxies must be received by the bank's transfer agent or corporate secretary at least 24 hours prior to the meeting. Detailed voting instructions for registered and non-registered shareholders begin on page 2 of the management proxy circular.

By order of the Board of Directors

Rasha El Sissi

Vice President and Corporate Secretary

Toronto, Ontario, Canada

February 1, 2017



Dear shareholders,

Please join us at our 161st annual meeting of common shareholders in Toronto on March 30, 2017.

We look forward to the annual meeting as an opportunity to review the accomplishments and challenges of the past year, discuss the year ahead, and hear directly from our shareholders.

We encourage you to read this management proxy circular and vote your shares, regardless of whether or not you attend the meeting in person. This circular describes the business to be conducted at the meeting and provides you, our shareholders, with information on the bank's approach to executive compensation and to corporate governance. Instructions on the ways you can exercise your voting rights are found starting on page 2 of this circular and also in the enclosed form of proxy or voting instruction form.

If you are able to attend the meeting in person, there will be an opportunity to ask questions as well as to meet your fellow shareholders. If you are unable to attend or participate, there are other ways that you can watch the meeting:

- Live Webcast: We will provide live coverage of the meeting from our website at www.td.com/investor-relations/ir-homepage/annual-meetings/2017/index.jsp
- Replay: A recorded version of the meeting will be available on our website following the meeting at www.td.com/investor-relations/ir-homepage/annual-meetings/2017/index.jsp

We look forward to hearing directly from shareholders at our meeting on March 30th and hope that you will be able to participate.

Sincerely.

Brian M. Levitt
Chairman of the Board

Bharat B. Masrani

Group President and Chief Executive Officer

Sharak Neura

TD is committed to communicating effectively and responsively with shareholders, other interested parties and the public. TD offers shareholders several ways to communicate directly with the independent directors through the chairman of the board, including by email c/o TD Shareholder Relations at *tdshinfo@td.com*. Emails from shareholders expressing an interest in communicating directly with the independent directors will be provided to the chairman.



MANAGEMENT PROXY CIRCULAR

WHAT'S INSIDE					
VOTING INFORMATION	2	2016 PERFORMANCE AND			
BUSINESS OF THE MEETING	6	COMPENSATION	34		
Receive Financial Statements	6	2016 Pay for Performance Under	2.4		
Elect Directors	6	the Executive Compensation Plan	34		
Appoint Auditor	6	Summary Compensation Table	44		
Advisory Vote on Approach to		Incentive Plan Awards	45		
Executive Compensation	7	Bank Performance and Executive Compensation	47		
Shareholder Proposals	7	ADDITIONAL DISCLOSURE	48		
DIRECTOR NOMINEES	8	Material Risk Takers	48		
DIRECTOR COMPENSATION	16	Additional Summary Compensation	40		
Elements of Director Compensation	16	Information	48		
Director Share Ownership Requirement	17	Retirement Plan Benefits	50		
Director Compensation Table	18	Pension Arrangements for			
HUMAN RESOURCES COMMITTEE		Mr. Masrani	51		
LETTER TO SHAREHOLDERS	19	Accrued NEO Pension Obligation	52		
REPORT OF THE HUMAN RESOURCES COMMITTEE	21	Termination and Change of Control			
COMPENSATION DISCUSSION AND	21	Benefits	53		
ANALYSIS	23	Stock Options	55		
APPROACH TO EXECUTIVE		SHAREHOLDER PROPOSALS	59		
COMPENSATION	23	DIRECTORS' AND EXECUTIVE OFFICERS' INDEBTEDNESS AND			
Executive Compensation Principles	23	OTHER TRANSACTIONS WITH THE			
Overview of Executive Compensation	24	BANK	66		
Alignment to Financial Stability Board		DIRECTORS' AND OFFICERS' LIABILITY			
Principles	24	INSURANCE	66		
Incentive Award Determination	25	DIRECTORS' APPROVAL	66		
Other Key Policies and Practices		SCHEDULE A — CORPORATE			
Aligned with FSB Guidelines	26	GOVERNANCE	67		
Determining Variable Compensation — How the Executive Compensation		Policies and Practices	67		
Plan Works	27	Reports of the Board of Directors	0.4		
		and Committees	81		
		Shareholder inquiries	Inside Back		
			Cover		

All information in this management proxy circular (the circular) is as of January 26, 2017, and all dollar amounts are in Canadian dollars, unless otherwise stated. In this circular, the bank and TD refer to The Toronto-Dominion Bank, you and your refer to holders of the bank's common shares, and common shares and shares refer to the bank's common shares.

Financial information about the bank is found in our comparative consolidated financial statements and management's discussion and analysis for the year ended October 31, 2016 (MD&A). Financial information and additional information about the bank are available on the bank's website (www.td.com), SEDAR (www.sedar.com), and on the U.S. Securities and Exchange Commission (SEC) website (www.sec.gov), or can be obtained free of charge on request from TD Shareholder Relations using the contact information on the inside back cover of this circular.

VOTING INFORMATION

PROXY SOLICITATION

You received this circular in connection with management's solicitation of proxies for the annual meeting of common shareholders of the bank (the meeting) to be held at the time and place and for the purposes listed in the notice of annual meeting accompanying this circular. The bank is soliciting proxies primarily by mail, and you may also be contacted by telephone, in writing or in person by directors, officers and employees of the bank. The bank may also retain an outside agency to solicit proxies on its behalf. The cost of solicitation will be borne by the bank.

WHO CAN VOTE

On February 1, 2017, the date for determining which shareholders are entitled to vote at the meeting, there were 1,859,768,292 outstanding common shares that were eligible to vote on each of the matters to be voted on at the meeting, subject to applicable Bank Act (Canada) (the Bank Act) restrictions. Shares cannot be voted if they are beneficially held by:

- the Government of Canada or any of its agencies
- the government of a province or any of its agencies
- the government of a foreign country or any political subdivision of a foreign country or any of its agencies
- any person or entity who has acquired more than 10% of the common shares without approval in accordance with Bank Act provisions

In addition, no person or entity may cast votes in respect of any shares beneficially owned by the person, or by any entity controlled by that person, that represent, in the aggregate, more than 20% of the eligible votes.

Management and the board are not aware of any person who beneficially owns, directly or indirectly, or exercises control or direction over, more than 10% of the common shares.

HOW MANY VOTES DO YOU GET

You are entitled to one vote for each common share registered in your name or beneficially owned by you on February 1, 2017, subject to the restrictions described above.

HOW TO VOTE

How you vote depends on whether you are a non-registered (beneficial) or registered shareholder. Most of the bank's shareholders are 'beneficial owners' who are non-registered shareholders.

	Beneficial Owners	Registered Shareholders
Type of shareholder	You are a beneficial owner if your common shares are held in the name of an intermediary, such as a bank, trust company, securities broker or trustee, and therefore do not have the shares registered in your own name. You may vote in person at the meeting or appoint another person, called a proxyholder, to attend the meeting and vote on your behalf (see "Appointing a Different Proxyholder" below for details). For your shares to be voted, carefully follow the instructions on the voting instruction form that you have received from your intermediary in the package containing this circular.	You are a registered shareholder if your name appears on your common share certificate or if you hold your common shares through the Direct Registration System (DRS) in the United States. You can vote in person at the meeting. If you will not be attending the meeting in person, you can authorize another person, called a proxyholder, to attend the meeting and vote on your behalf (see "Appointing a Different Proxyholder" below for details). Carefully follow the instructions on the form of proxy that you have received in the package containing this circular.

	Beneficial Owners	Registered Shareholders
To vote in person at the meeting	Either: (a) insert your name in the space provided or mark the appropriate box on the enclosed voting instruction form to appoint yourself as the proxyholder, sign and date the form (do not complete the voting section) and return it in the envelope provided or as otherwise permitted by your intermediary; or (b) if available, go to www.proxyvote.com and enter your control number listed on the enclosed voting instruction form and insert your name in the "Change Appointee" section on the voting site. In some cases, your intermediary may send you additional documentation that must also be completed in order for you to vote in person at the meeting. Please register with the bank's transfer agent, CST Trust Company (CST), when you arrive at the meeting.	Do not complete the form of proxy or return it. Please register with the bank's transfer agent, CST, when you arrive at the meeting.
To vote by proxy if you do not wish to attend the meeting	Either: (a) complete the enclosed voting instruction form and return it in the envelope provided or as otherwise permitted by your intermediary; or (b) if available, go to www.proxyvote.com and enter your control number listed on the enclosed voting instruction form and follow the instructions on the voting site. You can either mark your voting instructions in the voting section of the form or appoint a proxyholder to attend the meeting and vote your shares for you (see "Appointing a Different Proxyholder" below for details).	Complete and sign the enclosed form of proxy or another legal form of proxy and return the form in the envelope provided or as otherwise indicated on the form of proxy (see "Appointing a Different Proxyholder" below for details). You also have the option to vote online by either going to: (a) www.cstvotemyproxy.com (if you hold a share certificate); or (b) www.investorvote.com/TDM (if you hold your shares via the DRS), and following the instructions on the enclosed form of proxy.
Returning the Form	CST must receive your voting instructions from your intermediary at least 24 hours prior to the meeting. Therefore, your intermediary must receive your voting instructions in sufficient time to act on them, generally one day before the proxy deadline.	You may return your completed form of proxy by mail or hand delivery to the bank's corporate secretary, c/o Legal Department, The Toronto-Dominion Bank, TD Bank Tower, 66 Wellington Street West, 12th Floor, Toronto, Ontario M5K 1A2. Proxies must be received at least 24 hours prior to the meeting.
Changing your vote	Please contact your intermediary for instructions on how to revoke your voting instructions.	If you have signed and returned the enclosed form of proxy or another legal form of proxy, you may revoke it by delivering written notification to the bank's corporate secretary in any of the ways indicated on the enclosed form of proxy not later than 5:00 p.m. (Eastern) on March 29, 2017 or to the chairman of the meeting before the start of the meeting or in any other way permitted by law. Your written notification must state clearly that you wish to revoke the proxy.

APPOINTING A DIFFERENT PROXYHOLDER

You can appoint a different proxyholder if you are a registered shareholder or beneficial owner. The persons named as proxyholders in the enclosed form of proxy or voting instruction form are directors and/or officers of the bank. If you wish to appoint a different person to represent you at the meeting, you may do so in one of the following ways. Proxies must be received by CST or the bank's corporate secretary at least 24 hours before the meeting. Contact information for the bank's transfer agent is provided on the inside back cover of this circular. Contact information for the corporate secretary is set out above under the heading "Registered Shareholders – Returning the Form".

Reneficial Owners

Registered Shareholders	(Canada only)	(U.S. only)
Insert the person's name in the blank space provided in the form of proxy or complete another legal form of proxy. Deliver the proxy in the envelope provided or as otherwise indicated on the form of proxy.	Insert the person's name in the blank space provided in the voting instruction form provided by your intermediary. Follow the voting procedures provided by your intermediary and return the voting instructions in a manner permitted by your intermediary.	Check the box "To attend the meeting and vote these shares in person" on the voting instruction form provided by your intermediary, thereby requesting a legal proxy to be sent to you. Follow the voting procedures provided by your intermediary and return the voting instructions in a manner permitted by your intermediary. In the legal proxy that is sent to you, appoint a designate to attend the meeting and vote your shares in person.

Your proxyholder must attend the meeting in person in order for your vote to be taken.

HOW YOUR PROXY WILL BE VOTED

If you are eligible to vote and you have properly voted, the proxyholder will be required to vote your common shares in accordance with your instructions. For the election of directors and the appointment of the auditor, you may vote FOR or WITHHOLD; for the advisory vote on the approach to executive compensation, you may vote FOR or AGAINST; and for each of the shareholder proposals, you may vote FOR, AGAINST or ABSTAIN. An abstention will be counted as present for quorum purposes but will not be counted as a vote cast in determining whether the requisite majority of votes cast has approved each shareholder proposal.

If you appoint the persons designated in the enclosed form of proxy or voting instruction form as the proxyholder, unless otherwise specified, your shares will be voted at the meeting as follows:

- FOR the election of each nominee set out under the heading "Director Nominees";
- FOR the appointment of Ernst & Young LLP as auditor;
- FOR the approach to executive compensation disclosed in the "Report of the Human Resources Committee" and "Approach to Executive Compensation" sections of this circular; and
- AGAINST each shareholder proposal set out on pages 59 to 65.

SHAREHOLDER APPROVAL

A simple majority of the votes cast, in person or by proxy, will constitute approval of each matter specified in this circular.

AMENDMENTS TO MATTERS RAISED OR NEW MATTERS BROUGHT BEFORE THE MEETING

The enclosed form of proxy or voting instruction form gives authority to the persons named on it to use their discretion in voting on amendments or variations to matters identified in this circular, or other matters that may properly come before the meeting. As of the time of printing of this circular, management is not aware of any amendment, variation or other matter expected to come before the meeting. If other matters properly come before the meeting, it is intended that the person appointed as proxyholder will vote on them in such manner as the proxyholder considers proper in his or her discretion.

VOTING CONFIDENTIALITY

To keep your vote confidential, proxies are counted and tabulated by CST. Proxies are only submitted to the bank when legally necessary or when a shareholder clearly intends to communicate comments to management or the board. Shareholders wishing to maintain complete confidentiality of their holdings and their voting may register their common shares in the name of a nominee.

VOTING RESULTS

Voting results of the meeting will be available shortly after the meeting on the bank's website (www.td.com/investor) and at www.sedar.com and www.sec.gov.

ELECTRONIC DELIVERY OF SHAREHOLDER MATERIALS

The bank offers electronic delivery (e-delivery) of shareholder materials, including this circular for beneficial owners and registered shareholders. Shareholders who have enrolled in e-delivery will be notified via e-mail when documents are made available, at which time they can be viewed and/or downloaded from www.td.com/investor. How you enroll depends on whether you are a beneficial or registered shareholder. The chart below outlines the process by which shareholders can sign-up for e-delivery.

	Before the Meeting	After the Meeting
Registered Shareholders (Certificate)	Go to www.cstvotemyproxy.com and use the control number provided on your form of proxy.	Sign-up for e-delivery at www.canstockta.com/electronicdelivery or by contacting CST (contact information is provided on the inside back cover of this circular) for further instructions.
Registered Shareholders (DRS)	Go to www.investorvote.com/TDM and use the control number provided on your form of proxy.	Sign-up for e-delivery at www.computershare.com/investor or by contacting Computershare (contact information is provided on the inside back cover of this circular) for further instructions.
Beneficial Owners	Go to www.proxyvote.com and use the control number provided on your voting instructions form.	Contact your intermediary for a unique enrollment number and further instructions.

BUSINESS OF THE MEETING

RECEIVE FINANCIAL STATEMENTS

The bank's comparative consolidated financial statements and management's discussion and analysis for the year ended October 31, 2016 (the 2016 MD&A), together with the auditor's report on those statements, will be presented to the bank's shareholders at the meeting. These documents are included in the bank's 2016 annual report, which has been mailed to shareholders with this circular and is available at www.td.com, www.td.com, www.sec.gov.

ELECT DIRECTORS

The 14 nominees proposed for election as directors were recommended to the board of directors by the corporate governance committee. Information about each nominated director can be found in the "Director Nominees" section of this circular. The bank's majority voting policy is located in Schedule A to this circular.

Unless otherwise instructed, the persons designated in the enclosed form of proxy or voting instruction form intend to vote FOR the nominees listed in the "Director Nominees" section of this circular. If, for any reason at the time of the meeting, any of the nominees are unable to serve, and unless otherwise instructed, the persons designated in the enclosed form of proxy or voting instruction form may vote in their discretion for any substitute nominee(s).

The board recommends that you vote FOR the election as director of each nominee whose name is set out under the heading "Director Nominees".

APPOINT AUDITOR

The audit committee of the board of directors has assessed the performance and independence of Ernst & Young LLP (EY) and the board recommends that EY be reappointed as auditor of the bank (the shareholders' auditor) until the close of the next annual shareholders' meeting. Unless otherwise instructed, the persons designated in the enclosed form of proxy or voting instruction form intend to vote FOR the reappointment of EY as the shareholders' auditor. EY was appointed as the shareholders' auditor for the year ended October 31, 2016, in accordance with the Bank Act and the recommendation by the audit committee, and has been the bank's sole independent external auditor since the beginning of the year ended October 31, 2006. A representative of EY will be in attendance at the meeting and available to answer your questions.

The board recommends that you vote FOR the appointment of Ernst & Young LLP as auditor.

PRE-APPROVAL POLICIES AND SHAREHOLDERS' AUDITOR SERVICE FEES

The bank's audit committee has implemented a policy restricting the services that may be performed by the shareholders' auditor to and for the bank, its subsidiaries and entities over which it has significant influence. Any service to be performed by the shareholders' auditor must be permitted by law and the policy, and must be pre-approved by the audit committee pursuant to the policy, along with the associated fees for those services. For further information on the pre-approval policies and shareholders' auditor service fees, see the bank's 2016 annual information form (www.td.com/investor/other.jsp or www.sedar.com).

The fees paid to EY, the current shareholders' auditor, for services performed during the past three fiscal years are detailed in the table below.

	Fees F	Paid to Ernst & You	ng LLP
(\$ millions)	2016	2015	2014
Audit fees(1)	22.2	22.2	21.4
Audit-related fees ⁽²⁾	1.6	2.6	2.0
Tax fees(3)	2.6	2.8	5.1
All other fees ⁽⁴⁾	1.5	0.9	0.6
Total	27.9	28.5	29.1

⁽¹⁾ Audit fees are fees for the professional services in connection with the audit of the bank's financial statements and the audit of its subsidiaries, other services that are normally provided by the shareholders' auditor in connection with statutory and regulatory filings or engagements, and the performance of specified procedures with respect to qualified intermediary requirements for reporting to the Internal Revenue Service, United States.

- (2) Audit-related fees are fees for assurance and related services that are performed by the shareholders' auditor. These services include: employee benefit plan audits; audit of charitable organizations; audit services for certain special purpose entities administered by the bank; accounting and tax consultation in connection with mergers, acquisitions, divestitures and restructurings; attest services in connection with mergers and acquisitions including audit procedures related to opening balance sheet and purchase price allocation; application and general controls reviews; interpretation of accounting, tax and reporting standards; attest services that are not required by statute or regulation; translation of financial statements and reports in connection with the audit or review; and information technology advisory services.
- (3) Tax fees comprise: general tax planning and advice related to mergers and acquisitions and financing structures; electronic and paper-based tax knowledge publications; income and commodity tax compliance and advisory services; and transfer pricing services and customs and duties issues.
- (4) All other fees include fees for insolvency and viability matters, limited to cases in which the bank is a minority syndicate participant and not in a position to influence or select the external audit firm to use. In these instances, the shareholders' auditor is retained to provide assistance on operational business reviews, lender negotiations, business plan assessments, debt restructuring and asset recovery. Also included in this category are fees for: reports on control procedures at a service organization; audit and tax services for SEC-registered funds, subject to the SEC investment company complexes rules; database for tax compliance; benchmark studies; regulatory advisory services; and performance and process improvement services.

ADVISORY VOTE ON APPROACH TO EXECUTIVE COMPENSATION

Shareholders may cast an advisory vote on the approach to executive compensation disclosed in the "Report of the Human Resources Committee" and "Approach to Executive Compensation" sections of this circular. These sections describe the role of the human resources committee of the board of directors (HRC) in overseeing compensation at the bank, as well as the bank's executive compensation principles and the key design features of compensation plans for executives.

Unless otherwise instructed, the persons designated in the enclosed form of proxy or voting instruction form intend to vote FOR the following resolution:

"RESOLVED that, on an advisory basis and not to diminish the role and responsibilities of the board of directors, the shareholders accept the approach to executive compensation disclosed in the Report of the Human Resources Committee and Approach to Executive Compensation sections located on pages 23 to 33 of the management proxy circular."

While the advisory vote is non-binding, the HRC and the board of directors will take the results of the vote into account, as they consider appropriate, when considering future compensation policies, procedures and decisions. If a significant number of the shares represented at the meeting are voted against the advisory resolution, the chairman of the board will oversee a process to better understand opposing shareholders' specific concerns. The HRC will then review the approach to executive compensation in the context of shareholders' specific concerns and may make recommendations to the board of directors. Following the review by the HRC, the bank will aim to disclose a summary of the process undertaken and an explanation of any resulting changes to executive compensation within six months of the shareholders' meeting and, in any case, not later than in the management proxy circular relating to the subsequent annual shareholders' meeting.

The board recommends that you vote FOR the approach to executive compensation.

SHAREHOLDER PROPOSALS

Shareholder proposals submitted for consideration at the meeting are set out on pages 59 to 65 of this circular. If these proposals are put forward at the meeting, unless otherwise instructed, the persons designated in the enclosed form of proxy or voting instruction form intend to vote AGAINST each of these proposals.

The board recommends that you vote AGAINST each shareholder proposal set out on pages 59 to 65 of this circular. The board's reasons for opposing each proposal are also set out on pages 59 to 65 of this circular.

The deadline for submitting proposals to be considered at next year's annual shareholders' meeting is November 3, 2017. Proposals should be sent to the Corporate Secretary, Legal Department, The Toronto-Dominion Bank, TD Bank Tower, 66 Wellington Street West, 12th Floor, Toronto, Ontario M5K 1A2, or by email to tdshinfo@td.com or facsimile to 416-982-6166.

DIRECTOR NOMINEES

Fourteen director nominees are proposed for election to the board of directors at the meeting.

Independence	Gen	der	Tenur	e
Independent 93%	Female	36%	0-5 years	64%
Non-Independent 7%	Male	64%	6-10 years 11-15 years	29% 7%

INDEPENDENCE

Thirteen of the nominees proposed for election, including the chairman of the board, are independent – they are not part of management and do not have relationships with the bank that would make them personally beholden to the bank or that would otherwise interfere with the exercise of their independent judgment. Bharat Masrani is not independent because of his role as Group President and Chief Executive Officer of the bank.

TENURE AND GENDER DIVERSITY

The average tenure of our nominees is 4.6 years. The distribution of tenures shown in the table above provides a balance between fresh perspectives and experience and organizational knowledge acquired over time. You can read more about our Retirement Age and Term Limits on page 78 of this circular.

The board has a goal that women and men each comprise at least 30% of the board's independent directors. Thirty eight percent of the independent nominees are female. You can read more about gender diversity on pages 75 and 76 of this circular.

COMPETENCIES AND SKILLS/EXPERIENCES

The nominees have been selected based on their ability to make a valuable contribution to the board. The bank believes the nominees have the right mix of experience, expertise and personal attributes to enable the board and its committees to carry out their wide-ranging responsibilities. Details regarding the competencies of the independent nominees are described under the heading "Key Areas of Expertise/Experience" below and information regarding the board's approach to its composition, director nominations and board renewal are described in Schedule A to this circular.

DIRECTOR PROFILES

The profiles below provide important information on each director nominee, including information about their experience, expertise, principal place of residence and current bank equity ownership (consisting of common shares beneficially owned, directly or indirectly, or controlled or directed, as well as deferred share units (DSUs) (each equivalent to a common share, as described in greater detail on page 17) credited to each nominee as part of their compensation). The total equity value and amount by which each nominee's bank equity ownership exceeds the nominee's share ownership requirement (SOR) is based on the bank's stock price at the end of the preceding calendar year and is presented in Canadian dollars. SOR is described further under the heading "Director Share Ownership Requirement" in the "Director Compensation" section of this circular.



William E. Bennett
Age: 70
Chicago, IL, USA
Independent
Director since
May 2004
Results of 2016 vote:
99.2% in favour
Designated Audit

Committee Financial Expert⁽¹⁾

Mr. Bennett is a Corporate Director. He is the former President and Chief Executive Officer of Draper & Kramer, Inc., a Chicago-based financial services and real estate company. Mr. Bennett is the former Chief Credit Officer of First Chicago Corporation and its principal subsidiary First National Bank of Chicago. Mr. Bennett holds an undergraduate degree in economics from Kenyon College and a master's degree in business administration from the University of Chicago.

Key Areas of Expertise/Experience

- Audit/Accounting
 Legal/Regulatory
- Financial Services
 Risk Management

Board and Committee Meeting Attendance for Fiscal 2016			Other Public Company directorships (for past five years)
Board	10 of 10	100%	Capital Power Corporation (2009 – 2015)
Audit ⁽²⁾	8 of 8	100%	
Corporate Governance	4 of 4	100%	
Risk (chair)(3)	9 of 9	100%	
Combined Total	31 of 31	100%	

Equity O	Common		Total Common Shares	Total Value of Common Shares	Amount Exceeding	Total as a Multiple of
Year ⁽⁴⁾	Shares	DSUs ⁽⁵⁾	and DSUs	and DSUs ⁽⁶⁾	SOR	SOR ⁽⁴⁾
2017	500	93,245	93,745	\$6,207,794	\$5,562,794	9.62
2016	500	86,341	86,841	\$4,710,256	\$4,170,256	8.72



Amy W. Brinkley
Age: 61
Charlotte, NC, USA
Independent
Director since
September 2010
Results of 2016 vote:

99.8% in favour

Ms. Brinkley, Consultant, is owner and founder of AWB Consulting, LLC, an executive advising and risk management consulting firm. She is the former Global Risk Executive at Bank of America and was a director of the Institute of International Finance, Inc. Ms. Brinkley holds an undergraduate degree in interdisciplinary studies from the University of North Carolina. She also serves as a commissioner for the Carolinas Healthcare

Key Areas of Expertise/Experience

- Financial Services
- Risk Management
- Legal/Regulatory
 Talent Management & Executive Compensation

Board and Committee Meeting Attendance for Fiscal 2016			Other Public Company directorships (for past five years)
Board Human Resources Risk Combined Total	10 of 10 6 of 6 9 of 9 25 of 25		Carter's, Inc. (2010 – present) Roper Technologies, Inc. (2015 – present)

Equity O	wnership					
			Total	Total Value of	Amount	Total as a
	Common		Common Shares	Common Shares	Exceeding	Multiple of
Year ⁽⁴⁾	Shares	DSUs ⁽⁵⁾	and DSUs	and DSUs ⁽⁶⁾	SOR	SOR ⁽⁴⁾
2017	2,400	36,735	39,135	\$2,591,520	\$1,946,520	4.02
2016	2.400	30.745	33.145	\$1,797,785	\$1,257,785	3.33



Brian C. Ferguson
Age: 60
Calgary, AB, Canada

Independent
Director since
March 2015
Results of 2016 vote:
99.0% in favour
Designated Audit
Committee Financial
Expert(1)

Mr. Ferguson is the President & Chief Executive Officer of Cenovus Energy Inc., a Canadian integrated oil company. Prior to leading Cenovus Energy Inc., Mr. Ferguson was the Executive Vice-President and Chief Financial Officer of Encana Corporation. Mr. Ferguson holds an undergraduate degree in commerce from the University of Alberta. Mr. Ferguson is a Fellow of Chartered Professional Accountants Alberta.

Key Areas of Expertise/Experience

- · Audit/Accounting
- Capital Markets/Treasury
- Corporate Responsibility
- Government/Public Affairs

Board and Committee Meeting Attendance for Fiscal 2016 ⁽⁷⁾			Other Public Company directorships (for past five years) (8)
Board	9 of 10	90%	Cenovus Energy Inc. (2009 – present)
Audit	6 of 8	75%	
Combined Total	15 of 18	83%	

_		_		
Fn	unitv	Own	ers	hir

Yea	ommon Shares	DSUs	Total Common Shares and DSUs	Total Value of Common Shares and DSUs ⁽⁶⁾	Amount Exceeding SOR ⁽⁹⁾	Total as a Multiple of SOR ^{(4) (9)}
20	1,066	8,640	9,706	\$642,731	(\$ 2,269)	0.99
20	1,027	4,834	5,861	\$317,901	(\$222,099)	0.59



Colleen A. Goggins Age: 62 Princeton, NJ, USA Independent Director since March 2012

Results of 2016 vote: 99.6% in favour

Ms. Goggins is a Corporate Director. She was the Worldwide Chairman, Consumer Group at Johnson & Johnson and a member of its Executive Committee from 2001 to 2011. Ms. Goggins is a member of the advisory board of SIG Combibloc Group AG. Ms. Goggins holds an undergraduate degree in food chemistry from the University of Wisconsin and a master's degree in management from the Kellogg School of Management, Northwestern University.

Key Areas of Expertise/Experience

- Corporate Responsibility
- Marketing/Brand Awareness
- Risk Management
- Talent Management & Executive Compensation

Board and Commit for Fiscal 2016	tee Meeting A		Other Public Company directorships (for past five years) (10)
Board	10 of 10	100%	Valeant Pharmaceuticals International Inc. (2014 – 2016)
Risk	9 of 9	100%	
Combined Total	19 of 19	100%	

Equity C	wnership		Total	Total Value of	Amount	Total as a
Year ⁽⁴⁾	Common Shares	DSUs	Common Shares and DSUs	Common Shares and DSUs ⁽⁶⁾	Exceeding SOR	Multiple of SOR ⁽⁴⁾
2017 2016	6,800 6,800	23,447 19,084	30,247 25,884	\$2,002,956 \$1,403,948	\$1,357,956 \$ 863,948	3.10 2.60



Mary Jo Haddad Age: 61 Oakville, ON, Canada Independent

Director since December 2014 Results of 2016 vote: 99.8% in favour

Ms. Haddad is a Corporate Director. She was the President and Chief Executive Officer of The Hospital for Sick Children, Toronto from November 2004 to December 2013. Ms. Haddad holds an undergraduate degree from the Faculty of Nursing at the University of Windsor; a master's degree in health science from the University of Toronto, and honorary doctorates in law from Ryerson University, the University of Ontario Institute of Technology, and the University of Windsor.

Key Areas of Expertise/Experience

- · Government/Public Affairs
- Talent Management & Executive Compensation
- Risk Management
- Technology Management

- mark management			. mology management
Board and Committee for Fiscal 2016	ee Meeting A	ttendance	Other Public Company directorships (for past five years)
Board Human Resources Combined Total	10 of 10 6 of 6 16 of 16	100% 100% 100%	Telus Corporation (2014 – present)

Equity O	wnership					
Year ⁽⁴⁾	Common Shares	DSUs	Total Common Shares and DSUs	Total Value of Common Shares and DSUs ⁽⁶⁾	Amount Exceeding SOR ⁽⁹⁾	Total as a Multiple of SOR(4)(9)
2017 2016	100 100	9,086 5,611	9,186 5,711	\$608,297 \$309,765	(\$36,703) (\$230,235)	0.94 0.57



Jean-René Halde Age: 68 Saint-Laurent, QC, Canada

Independent Director since December 2015 Results of 2016 vote:

99.8% in favour

Mr. Halde is a Corporate Director. He was the President and Chief Executive Officer of the Business Development Bank of Canada from June 2005 to June 2015. Prior to June 2005, Mr. Halde held chief executive officer positions at several leading companies, including Metro-Richelieu Inc., Culinar Inc., and Livingston Group Inc. Mr. Halde holds an undergraduate degree from the Collège Saint-Marie, a master's degree in Economics from the University of Western Ontario, and a master's degree in business administration from the Harvard Business School.

Key Areas of Expertise/Experience

- Audit/Accounting
- Government/Public Affairs
- Financial Services Risk Management

Board and Committee Meeting Attendance for Fiscal 2016			Other Public Company directorships (for past five years)
Board ⁽¹¹⁾	10 of 10	100%	• Rona Inc. (2015 – 2016)
Audit ⁽¹¹⁾	7 of 7	100%	
Combined Total	17 of 17	100%	

Equity O	wnership		Total	Total Value of	Amount	Total as a
Year ⁽⁴⁾	Common Shares	DSUs	Common Shares and DSUs	Common Shares and DSUs ⁽⁶⁾	Exceeding SOR ⁽⁹⁾	Multiple of SOR ^{(4) (9)}
2017 2016	2,000 2,000	5,290 1,897	7,290 3,897	\$482,744 \$211,373	(\$162,256) (\$328,627)	0.75 0.39



David E. Kepler Age: 64 Sanford, MI, USA Independent

Director since December 2013 Results of 2016 vote: 99.9% in favour

Mr. Kepler is a Corporate Director. He was an Executive Vice President of The Dow Chemical Company, a chemical, plastics and advanced materials manufacturer, from March 2008 to January 2015. As an Executive Vice President, Mr. Kepler had responsibility for Business Services, and was the Chief Sustainability Officer and Chief Information Officer of The Dow Chemical Company. Mr. Kepler holds an undergraduate degree in chemical engineering from the University of California, Berkeley, and serves as a trustee for the Berkeley

Key Areas of Expertise/Experience

- · Corporate Responsibility
- Risk Management
- · Legal/ Regulatory

Family Orange and the

- · Technology Management
- **Board and Committee Meeting Attendance** Other Public Company directorships for Fiscal 2016 (for past five years) Autoliv Inc. (2015 – present) **Board** 10 of 10 100%

9 of 9 Risk 100% Teradata Corporation (2007 – present) Combined Total 19 of 19 100%

Year ⁽⁴⁾	Common Shares	DSUs	Total Common Shares and DSUs	Total Value of Common Shares and DSUs ⁽⁶⁾	Amount Exceeding SOR	Total as a Multiple of SOR ⁽⁴⁾
2017	6,610	8,412	15,022	\$994,757	\$349,757	1.54
2016	5,363	6,522	11,885	\$644,642	\$104,642	1.19



Brian M. Levitt Age: 69 Lac Brome, QC, Canada Independent Director since December 2008 Chairman since January 2011

Mr. Levitt is the chairman of the board of directors of the bank. He is the former President and Chief Executive Officer of Imasco Limited, a Canadian consumer goods and services company. Mr. Levitt also previously served in various executive and non-executive leadership positions at the law firm Osler, Hoskin & Harcourt LLP. Mr. Levitt holds a law degree from the University of Toronto, where he also completed his Bachelor of Applied Science degree in Civil Engineering.

Key Areas of Expertise/Experience

- Capital Markets/Treasury
- Government/Public Affairs

· Financial Services

Legal/Regulatory

Board and Committee Mee for Fiscal 2016	ting Attend	lance	Other Public Company directorships (for past five years)
Board	10 of 10	100%	Domtar Corporation (2007 – present)
Corporate Governance (chair)	4 of 4	100%	TD Ameritrade Holding Corporation (2016 – present)
Human Resources	6 of 6	100%	 Talisman Energy Inc. (2013 – 2015)
Combined Total	20 of 20	100%	

Equity Ownership			Total	Total Value of	Amount	Total as a
Year ⁽⁴⁾	Common Shares	DSUs	Common Shares and DSUs	Common Shares and DSUs ⁽⁶⁾	Exceeding SOR	Multiple of SOR(4)
2017 2016	30,000 30,000	75,030 65,455	105,030 95,455	\$6,955,087 \$5,177,479	\$5,680,087 \$3,977,479	5.45 4.31



Results of 2016 vote: 99.7% in favour

Alan N. MacGibbon Age: 60 Oakville, ON, Canada Independent Director since April 2014 Results of 2016 vote: 99.9% in favour Designated Audit Committee Financial

Expert(1)

Mr. MacGibbon is a Corporate Director. He was Managing Partner and Chief Executive of Deloitte LLP (Canada) prior to June 2012 and also served as Global Managing Director, Quality, Strategy and Communications of Deloitte Touche Tohmatsu Limited from June 2011 to September 2013 and Senior Counsel to Deloitte LLP (Canada) from June 2012 to December 2013. Mr. MacGibbon holds an undergraduate degree in business administration and an honorary doctorate degree from the University of New Brunswick, Mr. MacGibbon is a Chartered Professional Accountant, a Chartered Accountant and a Fellow of the Chartered Professional Accountants Ontario.

Key Areas of Expertise/Experience

- · Audit/Accounting · Risk Management
- Talent Management & Executive Compensation
- · Technology Management

Board and Committee Me for Fiscal 2016	eeting Atten	dance	Other Public Company directorships (for past five years)
Board	10 of 10	100%	CAE Inc. (2015 – present)
Audit (chair)(3)	8 of 8	100%	
Corporate Governance(12)	2 of 2	100%	
Risk ⁽¹²⁾	5 of 5	100%	
Combined Total	25 of 25	100%	

Equity Ownership		Total	Total Value of	Amount	Total as a			
		Common	501.0	Common Shares	Common Shares	Exceeding	Multiple of	
	Year ⁽⁴⁾	Shares	DSUs ⁽⁵⁾	and DSUs	and DSUs ⁽⁶⁾	SOR	SOR ⁽⁴⁾	
	2017	4,044	17,428	21,472	\$1,421,876	\$776,876	2.20	
	2016	4.044	10.805	14,849	\$ 805,410	\$265,410	1.49	



Karen E. Maidment Age: 58 Cambridge, ON, Canada Independent Director since September 2011 Results of 2016 vote: 99.9% in favour

Ms. Maidment is a Corporate Director. Ms. Maidment was the Chief Financial and Administrative Officer of BMO Financial Group from 2007 to 2009. Prior to that, she was the Senior Executive Vice President and Chief Financial Officer of BMO from 2003 to 2007. Ms. Maidment holds an undergraduate degree in commerce from McMaster University. Ms. Maidment is a Chartered Professional Accountant, a Chartered Accountant and a Fellow of the Chartered Professional Accountants Ontario.

Key Areas of Expertise/Experience

Financial Services

- Risk Management
- Insurance
- Talent Management & Executive Compensation

Board and Committee Mee for Fiscal 2016	eting Atten	dance	Other Public Company directorships (for past five years)
Board	10 of 10	100%	TD Ameritrade Holding Corporation (2010 – present)
Audit ⁽¹³⁾	4 of 4	100%	TransAlta Corporation (2010 – 2015)
Corporate Governance	4 of 4	100%	·
Human Resources (chair)(3)(12)	4 of 4	100%	
Risk ⁽²⁾	9 of 9	100%	
Combined Total	31 of 31	100%	

Equity Ownership				Total	Total Value of	Amount	Total as a
	Common		Common Shares	Common Shares	Exceeding	Multiple of	
	Year ⁽⁴⁾	Shares	DSUs	and DSUs	and DSUs ⁽⁶⁾	SOR	SOR ⁽⁴⁾
	2017	11,590	29,995	41,585	\$2,753,759	\$2,108,759	4.27
	2016	11,590	24,562	36,152	\$1,960,884	\$1,420,884	3.63



Bharat B. Masrani Age: 60 Toronto, ON, Canada Non-Independent(14) Director since April 2014 Results of 2016 vote: 99.9% in favour

Mr. Masrani is the Group President and Chief Executive Officer of the bank. From July 2013 to October 2014, Mr. Masrani was the Chief Operating Officer of the bank. Prior to July 2013, he was Group Head, U.S. Personal and Commercial Banking of the bank and President and Chief Executive Officer, TD Bank US Holding Company and TD Bank, N.A. Mr. Masrani holds an undergraduate degree in administrative studies from York University and a master's degree in business administration from the Schulich School of Business, York University.

Key Areas of Expertise/Experience

- · Financial Services
- Risk Management

Board and Committee Meeting Attendance	Other Public Company directorships

for Fiscal 2016 (for past five years) 10 of 10 100% TD Ameritrade Holding Corporation (2013 – present) **Board**

Equity O	wnership		Total
Year ⁽⁴⁾	Common Shares	DSUs ⁽¹⁵⁾	Common Shares and DSUs
2017	617,445	257,167	874,612
2016	617 419	247 586	865 005

For required and actual share ownership as an executive, see "Share Ownership Requirements" on pages 26 and 38.



Irene R. Miller Age: 64 New York, NY, USA Independent

Director since May 2006(16) Results of 2016 vote: 99 6% in favour Designated Audit Committee Financial Expert(1)

Ms. Miller is the Chief Executive Officer of Akim, Inc., an investment management and consulting firm. Ms. Miller is the former Vice Chairman and Chief Financial Officer of Barnes & Noble, Inc. Ms. Miller previously held senior investment banking and corporate finance positions with Morgan Stanley & Co. and Rothschild Inc., respectively. Ms. Miller holds an undergraduate degree in science from the University of Toronto and a master's of science degree in chemistry and chemical engineering from Cornell University.

Key Areas of Expertise/Experience

- Audit/Accounting
- Financial Services
- Capital Markets/Treasury
- Marketing/Brand Awareness

	,		3
Board and Committee for Fiscal 2016	ee Meeting A	ttendance	Other Public Company directorships (for past five years)
Board Audit	10 of 10 8 of 8	100%	 TD Ameritrade Holding Corporation (2015 – present) Barnes & Noble, Inc. (1995 – 2012)
Combined Total	18 of 18	100%	 Coach, Inc. (2001 – 2014) Inditex, S.A. (2001 – 2016)

vnership					
Common Shares	DSUs	Total Common Shares and DSUs	Common Shares and DSUs ⁽⁶⁾	Amount Exceeding SOR	Total as a Multiple of SOR ⁽⁴⁾
20,000	69,800 63,649	89,800 83,649	\$5,946,556 \$4,537,122	\$5,301,556 \$3,997,122	9.22 8.40
	Common Shares	Common Shares DSUs 20,000 69,800	Total Common Shares DSUs and DSUs 20,000 69,800 89,800	Common Shares DSUs Total Common Shares and DSUs Total Value of Common Shares and DSUs 20,000 69,800 89,800 \$5,946,556	Common SharesDSUsTotal Common Shares and DSUsTotal Value of Common Shares and DSUsAmount Exceeding and DSUs20,00069,80089,800\$5,946,556\$5,301,556



Nadir H. Mohamed Age: 60 Toronto, ON, Canada Independent Director since April 2008

Results of 2016 vote: 99.7% in favour

Mr. Mohamed is a Corporate Director. He was the President and Chief Executive Officer of Rogers Communications Inc., a diversified Canadian communications and media company, from March 2009 to December 2013. Prior to that, Mr. Mohamed was the President and Chief Operating Officer, Communications Group of Rogers Communications Inc. Mr. Mohamed holds an undergraduate degree in commerce from the University of British Columbia. Mr. Mohamed is a Chartered Professional Accountant, a Chartered Accountant and a Fellow of the Chartered Professional Accountants British Columbia.

Key Areas of Expertise/Experience

- Capital Markets/Treasury
- Talent Management & Executive Compensation
- Marketing/Brand Awareness
- · Technology Management

Board and Committ for Fiscal 2016	ee Meeting A	ttendance	Other Public Company directorships (for past five years)
Board Human Resources Combined Total	10 of 10 6 of 6 16 of 16		Alignvest Acquisition Corporation (2015 – present) Rogers Communications Inc. (2005 – 2013)

. ,	Common		Total Common Shares	Total Value of Common Shares	Amount Exceeding	Total as a Multiple of
Year ⁽⁴⁾	Shares	DSUs	and DSUs	and DSUs ⁽⁶⁾	SOR	SOR ⁽⁴⁾
2017	6,600	47,210	53,810	\$3,563,298	\$2,918,298	5.52
2016	6,600	42,300	48,900	\$2,652,336	\$2,112,336	4.91



Claude Mongeau Age: 55 Montreal, QC, Canada Independent

Director since
March 2015
Results of 2016 vote:
97.1% in favour
Designated Audit
Committee Financial
Expert(1)

Mr. Mongeau is a Corporate Director. He was the President and Chief Executive Officer of Canadian National Railway Company, a North American railroad and transportation company, from January 2010 to June 2016. Prior to that, Mr. Mongeau was Executive Vice-President and Chief Financial Officer of Canadian National Railway Company. Mr. Mongeau holds an undergraduate degree in psychology from the University of Quebec and a master's degree in business administration from McGill University.

Key Areas of Expertise/Experience

- Audit/Accounting
- Capital Markets/Treasury
- Corporate Responsibility
- Government/Public Affairs

Board and Committee for Fiscal 2016 ⁽¹⁷⁾	ee Meeting A		Other Public Company directorships (for past five years) (8) (18)
Board	8 of 10	80%	Cenovus Energy Inc. (2016 – present)
Audit	5 of 8	63%	Canadian National Railway Company (2009 – 2016)
Combined Total	13 of 18	72%	 SNC-Lavalin Group Inc. (2003 – 2015)

Equity O	wnership					
	C		Total Common Shares	Total Value of	Amount	Total as a
Year ⁽⁴⁾	Common Shares	DSUs	and DSUs	Common Shares and DSUs ⁽⁶⁾	Exceeding SOR	Multiple of SOR ⁽⁴⁾
2017	36,547	8,331	44,878	\$2,971,821	\$2,326,821	4.61
2016	36,547	4,710	41,257	\$2,237,780	\$1,697,780	4.14

- (1) As defined in Item 407(d)(5)(ii) of Regulation S-K, promulgated by the SEC.
- (2) Stepped down as chair of the committee on March 31, 2016.
- (3) Appointed chair of the committee on March 31, 2016.
- (4) Common share and DSU equity ownership amounts for 2017 are as of January 26, 2017. Common share and DSU equity ownership amounts for 2016 are as of January 28, 2016. The total equity value and amount by which it exceeds the director's share ownership requirement (SOR) is based on the bank's stock price at the end of the preceding calendar year and is presented in Canadian dollars. For fiscal 2017, the SOR requirement for the Chairman of the board is \$1,275,000 and for independent directors is \$645,000. For fiscal 2016, the SOR requirement for the Chairman of the board was \$1,200,000 and for independent directors was \$540,000.
- (5) Mr. Bennett's total DSUs includes DSUs earned in respect of service on the boards of TD Bank US Holding Company, TD Bank, N.A. and TD Bank USA, N.A. for 2016 and 2017. Ms. Brinkley's total DSUs include DSUs earned in respect of service on the board of TD Group US Holdings LLC for 2016 and 2017. Mr. MacGibbon's total DSUs include DSUs earned in respect of service on the boards of TD Group US Holdings LLC, TD Bank US Holding Company, TD Bank, N.A. and TD Bank USA, N.A. for 2016 and 2017.
- (6) For 2017 and 2016, respectively, securities held were valued at the closing price of common shares on the Toronto Stock Exchange (TSX) on December 30, 2016 (\$66.22) and December 31, 2015 (\$54.24).
- (7) Mr. Ferguson was unable to attend certain of the board and audit committee meetings as there was a conflict with the timing of the board meetings of Cenovus Energy Inc. (Cenovus) where he is the CEO. The board was aware of these timing conflicts at the time when Mr. Ferguson was asked to join the board. The board recommended the nomination of Mr. Ferguson based on his industry experience and knowledge and the fact that he is a sitting CEO factors which have proven to be beneficial to the board. There are no conflicts between our board and committee meeting schedules and the Cenovus board meeting schedules in fiscal 2017.
- (8) Director nominees who serve on other boards together, other than TD Ameritrade Holding Corporation, are Mr. Ferguson and Mr. Mongeau, who are directors of Cenovus.
- (9) Directors have five years from their respective first election date to meet the SOR.
- (10) Ms. Goggins was, prior to June 14, 2016, a director of Valeant Pharmaceuticals International, Inc. (Valeant). Management cease trade orders were issued for directors and officers of Valeant by the Autorité des Marchés financiers (Quebec) while Ms. Goggins was a director of Valeant. These orders were effective from March 31, 2016 to April 29, 2016 and from May 17, 2016 to June 8, 2016.
- (11) Appointed to the board and the audit committee on December 2, 2015.
- (12) Joined the committee on March 31, 2016.
- (13) Stepped down from the committee on March 31, 2016.
- (14) Because of his position, Mr. Masrani, Group President and Chief Executive Officer of the bank, is not considered "independent" under bank policy or the Canadian Securities Administrators' National Policy 58-201 — Corporate Governance Guidelines and is "affiliated" under the Bank Act.
- (15) Mr. Masrani's DSUs total includes vesting share units (VSUs), which are comparable to DSUs and all of which have previously vested. Mr. Masrani held a total of 95,970 VSUs as of January 28, 2016 and 99,684 VSUs as of January 26, 2017. Additional details on VSUs can be found on page 54.

- (16) Although Ms. Miller's initial 10 years on the board will expire at the Annual Meeting, on the recommendation of the corporate governance committee, the board proposes that Ms. Miller be nominated for up to an additional 5 years based on the extensive experience she brings to the board. The board strives to find a balance between a fresh perspective and the experience that is required for a complex banking organization. In that regard Ms. Miller brings great insight and expertise to the board based on the numerous executive finance positions she has held and audit committees she has served on during her career. Ms. Miller was not engaged in discussions nor did she vote on the motion for her term extension at the board meeting.
- (17) Mr. Mongeau was unable to attend board and audit committee meetings for part of fiscal 2016 due to a health condition which required throat surgery and radiation treatments. Mr. Mongeau resumed his attendance at board and audit committee meetings in February 2016 and has since attended 100% of all board and audit committee meetings.
- (18) Mr. Mongeau was, prior to August 10, 2009, a director of Nortel Networks Corporation and Nortel Networks Limited, each of which initiated creditor protection proceedings under the Companies' Creditors Arrangement Act (Canada) on January 14, 2009. Certain U.S. subsidiaries filed voluntary petitions in the United States under Chapter 11 of the U.S. Bankruptcy Code, and certain Europe, Middle East and Africa subsidiaries made consequential filings in Europe and the Middle East.

Key Areas of Expertise/Experience

All of our directors have broad experience and expertise acquired from senior level involvement in major organizations. As a result, each director has significant expertise in strategic leadership and governance. In addition, the following chart consolidates the four "key areas of expertise/experience" set out above for each independent director nominee.

		Skills/Experience									
Director	Audit/Accounting	Capital Markets/ Treasury	Corporate Responsibility	Financial Services	Government/ Public Affairs	Insurance	Legal/Regulatory	Marketing/ Brand Awareness	Risk Management	Talent Management & Executive Compensation	Technology Management
William E. Bennett	1			1			1		1		
Amy W. Brinkley				1			1		1	1	
Brian C. Ferguson	1	1	1		1						
Colleen A. Goggins			1					1	1	1	
Mary Jo Haddad					1				1	1	√
Jean-René Halde	1			1	1				/		
David E. Kepler			1				1		/		√
Brian M. Levitt		1		1	1		1				
Alan N. MacGibbon	1								1	1	√
Karen E. Maidment				1		1			1	1	
Irene R. Miller	1	1		1				1			
Nadir H. Mohamed		1						1		1	√
Claude Mongeau	1	1	/		1						

Board and Committee Meeting Attendance

During the 12-months ended October 31, 2016, the board held nine regularly scheduled meetings and one special meeting. Special meetings are called on shorter notice than regularly scheduled meetings, which are scheduled a year or more in advance. In addition to the attendance listed below, directors from time to time attend other committee meetings by invitation. The bank's directors collectively attended 97% of all board and applicable committee meetings during fiscal 2016. All nominees who are currently directors (with the exception of Mr. Mongeau, as described in the footnote to the table below) attended more than 75% of total eligible board and committee meetings during fiscal 2016. The following chart summarizes each director nominee's attendance at board and applicable committee meetings during fiscal 2016.

Director	Board Meetings Attended	Committee Meetings Attended	Total Me Atten	
William E. Bennett	10 of 10	21 of 21	31 of 31	100%
Amy W. Brinkley	10 of 10	15 of 15	25 of 25	100%
Brian C. Ferguson	9 of 10	6 of 8	15 of 18	83%
Colleen A. Goggins	10 of 10	9 of 9	19 of 19	100%
Mary Jo Haddad	10 of 10	6 of 6	16 of 16	100%
Jean-René Halde	10 of 10	7 of 7	17 of 17	100%
David E. Kepler	10 of 10	9 of 9	19 of 19	100%
Brian M. Levitt	10 of 10	10 of 10	20 of 20	100%
Alan N. MacGibbon	10 of 10	15 of 15	25 of 25	100%
Karen E. Maidment	10 of 10	21 of 21	31 of 31	100%
Bharat B. Masrani	10 of 10	N/A	10 of 10	100%
Irene R. Miller	10 of 10	8 of 8	18 of 18	100%
Nadir H. Mohamed	10 of 10	6 of 6	16 of 16	100%
Claude Mongeau ⁽¹⁾	8 of 10	5 of 8	13 of 18	72%

⁽¹⁾ Mr. Mongeau was unable to attend board and audit committee meetings for part of fiscal 2016 due to a health condition which required throat surgery and radiation treatments. Mr. Mongeau resumed his attendance at board and audit committee meetings in February 2016 and has since attended 100% of all board and audit committee meetings.

Additional Information About Directors Who Served During Fiscal 2016

Mr. John L. Bragg, the Chairman, President and Co-Chief Executive Officer of Oxford Frozen Foods Limited, a food manufacturer, served as an independent director from October 2004 until his retirement from the board on March 31, 2016. Mr. Bragg attended 3 of 4 meetings of the board and 4 of 4 meetings of the audit committee during the portion of fiscal 2016 in which he was a director of the bank. Mr. Harold H. MacKay, counsel to the law firm MacPherson Leslie & Tyerman LLP, served as an independent director from November 2004 until his retirement from the board on March 31, 2016. Mr. MacKay attended 4 of 4 meetings of the board, 2 of 2 meetings of the corporate governance committee, and 4 of 4 meetings of the risk committee during the portion of fiscal 2016 in which he was a director of the bank. Mr. Wilbur J. Prezzano, Corporate Director, served as an independent director from April 2003 and Chairman of the human resources committee from April 2008 until his retirement from the board on March 31, 2016. Mr. Prezzano attended 4 of 4 meetings of the board, 2 of 2 meetings of the corporate governance committee, and 2 of 2 meetings of the human resources committee during the portion of fiscal 2016 in which he was a director of the bank. Ms. Helen K. Sinclair, founder and Chief Executive Officer of BankWorks Trading Inc., a provider of broadcast and webcast services for businesses, served as an independent director from June 1996 until her retirement from the board on March 31, 2016. Ms. Sinclair attended 3 of 4 meetings of the board, 2 of 2 meetings of the human resources committee, and 4 of 4 meetings of the risk committee during the portion of fiscal 2016 in which she was a director of the bank.

DIRECTOR COMPENSATION

Director compensation is structured to compensate directors appropriately for their time and effort overseeing the effective operation of the bank and to align directors' interests with those of shareholders. All of the bank's directors devote considerable time to their duties, in light of the size and complexity of the bank and the intensity of regulatory oversight and scrutiny. In addition, the chairman and committee chairs engage regularly with the bank's regulators to engender trust and confidence in the quality of the board's governance and effective oversight of the bank, as well as to clarify expectations, seek guidance, and discuss issues. The bank believes in a simple, easy to understand director compensation structure and, as such, directors are compensated on an annual basis to cover all aspects of their workload and responsibilities as directors of the bank. The board's corporate governance committee is responsible for reviewing all aspects of director compensation to satisfy itself that director compensation remains appropriate within the market. The board determines the form and amount of director compensation based on the recommendation of the corporate governance committee.

In reviewing the compensation paid to directors, compensation is benchmarked against a peer group of large banks and, for reference purposes, is also reviewed against a group of large Canadian publicly-traded companies, both of which are listed below.

Large Banks	Large Canadian Publicly Traded Companies			
 Bank of Montreal Canadian Imperial Bank of Commerce Royal Bank of Canada The Bank of Nova Scotia 	BCE Inc. Canadian National Railway Company Canadian Natural Resources Limited Enbridge Inc. Manulife Financial Corporation	 Potash Corporation of Saskatchewan Inc. Sun Life Financial Inc. Suncor Energy Inc. TransCanada 		

Following a comprehensive review of director compensation in 2016, the corporate governance committee recommended, and the board approved, certain changes to the director compensation arrangements for fiscal 2017. The changes include an increase in the combined value of the annual cash retainer and equity award of 7.5% for directors (from \$200,000 to \$215,000) and 6.25% for the Chairman of the Board (from \$400,000 to \$425,000), as well as a change in mix to provide an even split between the annual cash retainer and equity award for all directors. The last changes to director compensation were made following the completion of a similar review in 2013.

In recommending these changes, the corporate governance committee considered the workload and responsibilities of the directors as well as compensation at the peer group of companies outlined above. In addition, the committee considered the alignment of these recommendations with the average change to employee compensation at TD over the same three-year period.

ELEMENTS OF DIRECTOR COMPENSATION

The following table provides an outline of the different elements of director compensation for nonmanagement directors for fiscal 2016, prior to the changes described above, and fiscal 2017, reflecting those changes. Mr. Masrani does not receive any compensation for serving as a director because he is compensated in his role as Group President and Chief Executive Officer of the bank.

Annual Cash Retainer	2016	2017
Chairman of the board ⁽¹⁾	\$200,000	\$212,500
Other directors ⁽²⁾	\$ 90,000	\$107,500
Equity Award ⁽³⁾		
Chairman of the board	\$200,000	\$212,500
Other directors	\$110,000	\$107,500
Additional Committee Membership Fees		
Chair of a board committee ⁽⁴⁾	\$ 50,000	\$ 50,000
Additional committee memberships ⁽⁵⁾	\$ 15,000	\$ 15,000
Special board and committee meeting fee ⁽⁶⁾	\$ 1,500	\$ 1,500

- (1) Does not receive any committee or special meeting fees.
- (2) Includes compensation for serving on one committee.
- (3) Subject to board approval, directors may receive an equity award paid in the form of DSUs.
- (4) A minimum of 50% of committee chair fees are paid in DSUs.

- (5) Applies to directors who serve on more than one committee. Committee chairs are not paid an additional fee for serving on the corporate governance committee.
- (6) For each special (i.e., non-scheduled) meeting in excess of an aggregate of five special board or committee meetings attended during the fiscal year.

In addition to the fees listed above, certain directors are entitled to annual travel fees in recognition of time spent travelling to board and committee meetings: \$10,000 for directors with a principal residence in Quebec, \$20,000 for directors with a principal residence outside Ontario or Quebec, and an additional \$15,000 for any director for whom there are no direct flights departing near the location of his or her city of principal residence.

In addition, for acting as the audit committee of the bank's Canadian federally regulated financial institution subsidiaries and insurance subsidiaries, the audit committee chair annually receives an additional \$5,000 and all other audit committee members annually receive an additional \$2,500.

Under the bank's Outside Director Share Plan, a non-employee director may elect to receive all or a portion of his or her annual cash fees in the form of cash, common shares and/or DSUs, in all cases paid quarterly. Common shares are valued using an average cost per common share on the TSX on the purchase date. DSUs are phantom share units that track the price of the common shares, receive additional DSUs when dividends are paid on common shares and have no voting rights. DSUs are valued using the closing price for common shares on the TSX on the trading day prior to the purchase date or grant date. DSUs vest immediately and may be redeemed in cash after the director leaves the service of the board.

The bank does not issue stock options as part of director compensation.

DIRECTOR SHARE OWNERSHIP REQUIREMENT

Under the bank's director share ownership requirement, non-employee directors are expected to acquire common shares with a value equivalent to at least six times their annual cash retainer. DSUs are considered the equivalent of common shares for the purposes of the directors' share ownership requirement.

Directors have five years from their first election date to meet the share ownership requirement. A minimum of 60% of the annual fees (excluding any equity grant) payable to a director must be received in the form of DSUs or common shares until the share ownership requirement has been achieved. Directors who are also officers of the bank are subject to separate share ownership requirements, as described in the "Approach to Executive Compensation" section of this circular.

The share ownership requirements for non-employee directors, incorporating the changes made for fiscal 2017, are:

- Chairman of the board: 6 x annual cash retainer (6 x \$212,500 = \$1,275,000)
- Other directors: 6 x annual cash retainer (6 x \$107,500 = \$645,000)

Each of the bank's non-employee directors has satisfied the share ownership requirement, except for Ms. Haddad (appointed to the board on December 3, 2014), Mr. Ferguson (elected to the board on March 26, 2015), and Mr. Halde (appointed to the board on December 2, 2015). Ms. Haddad and Messrs. Ferguson and Halde are accumulating equity in accordance with director share ownership guidelines. Each director's share ownership is set out in the "Director Nominees" section of this circular.

DIRECTOR COMPENSATION TABLE

The following table summarizes compensation paid to non-employee directors during fiscal 2016.

	Fees Earned								
Name ⁽¹⁾	Annual Cash Retainer (\$)	Additional Committee (\$)	Special Meetings ⁽²⁾ (\$)	Committee Chairman (\$)	Travel Allowance (\$)	Total Annual Fees ⁽³⁾ (\$)	Share- based Awards ⁽⁴⁾ (\$)	All Other Compen- sation (\$)	Total ⁽⁵⁾ (\$)
William E. Bennett ⁽⁷⁾	90,000	15,000	5,000	50,000	20,000	180,000	107,500	309,292	596,792
John L. Bragg ⁽⁸⁾	45,000	_	2,500	_	10,000	57,500	_	_	57,500
Amy W. Brinkley ⁽⁹⁾	90,000	15,000	_	_	20,000	125,000	107,500	50,000	282,500
Brian C. Ferguson	90,000	_	_	_	20,000	110,000	107,500	_	217,500
Colleen A. Goggins	90,000	_	_	_	20,000	110,000	107,500	_	217,500
Mary Jo Haddad	90,000	_	_	_	_	90,000	107,500	_	197,500
Jean-René Halde(10)	82,500	_	2,500	_	9,167	94,167	107,500	_	201,667
David E. Kepler	90,000	_	_	_	20,000	110,000	107,500	_	217,500
Brian M. Levitt	200,000	_	_	_	10,000	210,000	212,500	_	422,500
Alan N. MacGibbon ⁽⁷⁾	90,000	7,500	2,500	25,000	_	125,000	107,500	245,298	477,798
Harold H. MacKay ⁽⁸⁾	45,000	7,500	_	_	10,000	62,500	_	_	62,500
Karen E. Maidment	90,000	15,000	2,500	50,000	_	157,500	107,500	_	265,000
Irene R. Miller	90,000	_	2,500	_	20,000	112,500	107,500	_	220,000
Nadir H. Mohamed	90,000	_	_	_	_	90,000	107,500	_	197,500
Claude Mongeau	90,000	_	_	_	10,000	100,000	107,500	_	207,500
Wilbur J. Prezzano ⁽⁸⁾⁽¹¹⁾	45,000	_	_	25,000	17,500	87,500	_	216,630	304,130
Helen K. Sinclair ⁽⁸⁾	45,000	7,500	_	_	_	52,500	_	_	52,500

- (1) Details of compensation received by Mr. Masrani, as Group President and Chief Executive Officer, for fiscal 2016 are provided in the "Summary Compensation Table" on page 44 of this circular, Mr. Masrani does not appear in this table as he was an employee-director and named chief executive officer of the bank in fiscal 2015. Mr. Masrani did not receive any compensation for serving as director of the bank or on any bank subsidiary boards (TD Group US Holdings LLC, TD Bank US Holding Company, TD Bank, N.A., and TD Bank USA, N.A.).
- (2) Amounts reported in the "Special Meetings" column were paid to members of the audit committee for acting as the audit committee of the bank's Canadian federally regulated financial institution subsidiaries and insurance subsidiaries. No other amounts were paid in respect of special board or committee meetings held in fiscal 2016.
- (3) Amounts reported in the "Total Annual Fees" column were received entirely in DSUs or common shares, instead of cash, except as follows:

Name	Annual Cash Retainer	Other Annual Fees
William E. Bennett	100% Cash	100% Cash
David E. Kepler	100% Common Shares	100% Cash
Harold H. MacKay	100% Cash	100% DSUs
Helen K. Sinclair	100% Cash	100% Cash

- (4) DSUs awarded on December 12, 2016 relate to the period from November 1, 2016 to October 31, 2017. The grant date fair value is determined using the closing price for common shares on the TSX on the trading day prior to the grant date.
- (5) The amount reported in the "All Other Compensation" column represents the fees paid for serving as a board member of certain bank subsidiaries. Directors of TD Group US Holdings LLC were paid an annual fee of \$50,000 in fiscal 2016. Compensation arrangements for Directors of TD Bank US Holding Company, TD Bank, N.A., and TD Bank USA, N.A included the following in 2016 as applicable: an annual cash retainer of US\$60,000, an annual equity award of US\$72,500, an additional committee membership fee for serving on two committees of US\$10,000, risk and audit committee chair fees of US\$35,000, and special meeting fees of US\$1,500 per meeting. The exchange rate used to convert U.S. dollars to Canadian dollars was the Bank of Canada average exchange rate for the period of November 2, 2015 to October 31, 2016 (C\$1.3263 = US\$1.00).
- (6) The total director compensation paid in fiscal 2016, which is comprised of the amounts disclosed in "Total Annual Fees" column and equity awarded on December 9, 2015, was \$3,568,337.
- (7) The amount reported in the "All Other Compensation" column represents the fees paid to Mr. Bennett and Mr. MacGibbon for serving as a board member of the following bank subsidiaries: TD Group US Holdings LLC, TD Bank US Holding Company, TD Bank, N.A., and TD Bank USA, N.A.
- (8) Ms. Sinclair and Messrs. Bragg, MacKay and Prezzano did not stand for re-election at the annual meeting held on March 31, 2016 and their annual retainer fees were pro-rated accordingly.
- (9) The amount reported in the "All Other Compensation" column represents director retainer fees paid to Ms. Brinkley for serving as a board member of the bank's subsidiary TD Group US Holdings LLC.
- (10) Mr. Halde was appointed as a director on December 2, 2015 and his annual fees were pro-rated accordingly.
- (11) The amount reported in the "All Other Compensation" column represents the pro-rated director fees paid to Mr. Prezzano for serving as a board member of the following bank subsidiaries: TD Bank US Holding Company, TD Bank, N.A., and TD Bank USA, N.A. Mr. Prezzano received a pro-rated equity award of US\$50,000 on March 31, 2016 and an equity award of US\$72,500 on December 14, 2016.

HUMAN RESOURCES COMMITTEE LETTER TO SHAREHOLDERS

Dear Shareholder.

On behalf of the board of directors, the HRC oversees the bank's approach to executive compensation, including the compensation decisions for the Chief Executive Officer (CEO) and members of the Senior Executive Team (SET). These executives participate in the Executive Compensation Plan, which is designed to reward executives for successfully executing the bank's strategy, and for delivering long-term value to shareholders.

Our objective is to provide clear and comprehensive disclosure to allow you to make an informed decision when you cast your advisory vote on executive compensation (say-on-pay) at the meeting. We have been pleased with the high levels of support the bank has received on these votes to date (95.5% last year), and continue to believe that our approach as described in this circular is appropriate.

2016 was a strong year, with the bank delivering record earnings reflecting the strength of our diverse business mix and growth strategy. We increased dividends for the sixth consecutive year, operated within the risk appetite, and ended the year with strong capital and liquidity positions. At the same time, TD maintained focus on the medium to long term with substantial investments in technology, including continued enhancements to mobile and digital capabilities to continue to deliver a differentiated customer experience.

Outlined below is a summary of the key performance metrics that were considered when determining the funding for incentive compensation in respect of fiscal 2016, and additional information regarding CEO performance and compensation. More extensive disclosure of the bank's approach to compensation and the compensation decisions for the named executive officers is provided in the "Compensation Discussion and Analysis" section of this circular.

2016 COMPENSATION FUNDING

When determining year-end funding under the Executive Compensation Plan, the committee considers bank performance against a number of key measures and targets that are established at the beginning of the year, as well as performance against the bank's risk appetite and consideration of discretionary adjustments. The following table provides a summary of results for fiscal 2016 (full details can be found starting on page 35 of the circular):

Internal Measures ^{(1) (2)}	Target	Result	Comment	Impact on Funding
Adjusted Net Income After Tax (NIAT)	\$8,930	\$9,292	Results above target	+3.3%
Customer Experience ⁽³⁾	46.5%	45.3%	Results below target	-1.2%
Relative Measures(1)(4)	TD	Peer Avg	Comment	Impact on Funding
Adjusted Earnings Per Share (EPS) Growth	5.6%	4.7%	Median position	Comparable to peers, no
1-Year Total Shareholder Return (TSR) (year ending Oct 31)	17.9%	15.4%	Above median position	adjustment up or down
Adjusted Cash Return on Risk Weighted Assets (RoRWA)	2.31%	2.15%	Median position	
Risk Measure			Comment	Impact on Funding
Chief risk officer (CRO) review of performance against the risk appetite of the bank during the year with results presented to a joint session of the risk and human resources committees			TD was found to be in alignment with the risk appetite in 2016	No adjustment
Discretionary Adjustments			Comment	Impact on Funding
HRC review of material unanticipated or unexpected events that occurred during the year			Reduction to achieve a final outcome the HRC felt was an appropriate reflection of the year	-2.0%
Final Funding Factor				+ 0.1%

- (1) Adjusted results are different from reported results determined in accordance with IFRS, the current generally accepted accounting principles (GAAP). Adjusted results, items of note, and related terms are not defined under IFRS and, therefore, may not be comparable to similar terms used by other issuers. See "How the Bank Reports" on page 11 of the 2016 annual report for further explanation and reconciliation of the bank's non-GAAP measures to reported basis results.
- (2) Details on the formula used to calculate the Impact on Funding for Internal Measures can be found on page 35 of this circular.

- (3) Customer experience results are based on survey measurement programs that track customers' experiences with TD. Details on the methodology used to determine the results can be found on page 29 of this circular.
- (4) Relative performance is evaluated against the following Canadian bank peers: Bank of Montreal, Canadian Imperial Bank of Commerce, Royal Bank of Canada, and The Bank of Nova Scotia. In addition to the measures listed, the committee considers a number of additional performance indicators including return on equity, operating leverage, capital ratios, three-year TSR and three-year EPS.

As outlined in the table above, discretionary adjustments are formally considered each year when finalizing the results under the Plan. We do not believe there is a perfect formula for achieving appropriate outcomes, so we use discretion to account for unexpected or unanticipated internal or external developments. In 2016, we applied discretion of -2.0% to adjust for the impact of changes in foreign exchange on the bank's financial results and the impact of the impairment charge relating to the Direct Investing business in Europe. A more formulaic approach to compensation would have resulted in awards that were higher than we believe were appropriate in these circumstances.

A final funding factor of +0.1% means that the incentive compensation pool for the CEO and other SET members was 100.1% of their aggregate variable compensation targets. The 2016 factor was 0.9% less than the final factor that was used to determine pool funding in 2015.

CEO PERFORMANCE AND COMPENSATION

In addition to the funding available under the Executive Compensation Plan, when determining the final compensation awards for the CEO we also considered the results of a comprehensive assessment process that incorporated feedback from all board members. The assessment included consideration of performance against the goals and objectives that were agreed to by Mr. Masrani and the board at the beginning of the year, as well as performance on a range of key indicators including financial, operational, customer, employee and community measures. The board was pleased with Mr. Masrani's performance during the year, noting strong progress on the majority of objectives and key indicators, with the exception of customer experience which was below our internal target for 2016.

After considering his personal performance, the performance of the bank during the year, and the distribution of incentive awards to other members of the SET, the board approved total direct compensation for Mr. Masrani of \$8,950,000, \$50,000 less than his target compensation for the year. This represents a decrease of 0.6% from compensation awarded to Mr. Masrani during 2015, consistent with the year-over-year decrease in the funding factor.

During 2016, the committee also worked with its independent advisor Frederic W. Cook & Co. Inc. (FWC) to review the target compensation for the CEO. In completing this review, the committee considered market compensation levels, together with the scale, scope, complexity and performance of the bank relative to peer organizations. The committee found that Mr. Masrani's compensation was below median. Following the review, the committee recommended and the board approved an increase in the CEO's total direct compensation target to \$10 million for 2017. The target compensation includes a salary of \$1.25 million, a cash incentive target of \$1.75 million and an equity incentive target of \$7.0 million, ensuring that the significant majority of his compensation will continue to be deferred and aligned to increases in shareholder value over the longer-term.

SHAREHOLDER ENGAGEMENT

We are committed to effectively engaging with shareholders and other critical stakeholders on the topic of executive compensation on an ongoing basis. Supporting this commitment, each year we reach out to the bank's largest institutional investors offering to discuss TD's approach to executive compensation. We also work closely with management as appropriate to respond to shareholder queries regarding compensation that are received throughout the year, and periodically meet with other stakeholders such as proxy advisory firms to engage in dialogue regarding the bank's approach. We value the feedback that we receive through these interactions, and have made a number of changes to the executive compensation disclosure within the circular in response to feedback received.

We continue to welcome your feedback on the bank's approach to compensation, and invite you to write to us c/o TD Shareholder Relations at the following email address: tdshinfo@td.com should vou have any questions. Emails from shareholders that are addressed to the chairman of the board and express an interest to communicate directly with the independent directors on this topic will be provided to us.

Brian Levitt Chairman of the Board Chair of the Human Resources Committee

REPORT OF THE HUMAN RESOURCES COMMITTEE

Committee Members (at fiscal year-end)

Karen E. Maidment (chair); Amy W. Brinkley; Mary Jo Haddad; Brian M. Levitt; and Nadir H. Mohamed

Independence

The committee is composed entirely of independent directors

Meetings

6 during fiscal 2016, including 1 joint session with the risk committee

Charter Review

The HRC reviewed its charter and is satisfied that it has fulfilled its responsibilities for fiscal 2016

- The HRC oversees the bank's compensation, retirement (including defined benefit pension plans and defined contribution plans) and benefits programs on a global basis, as well as its talent management strategy and progress, including succession planning for the senior-most executives at the bank.
- The committee utilizes independent advisors to assist in executing its compensation-related responsibilities.
- The committee also discusses programs for the broader employee population, including the design of material employee compensation plans, significant or strategically important compensation initiatives, and broad-based retirement and benefit programs.

The committee's oversight of the bank's compensation, retirement and benefit programs is supplemented in certain jurisdictions by local committees that operate within the global governance framework established by the HRC. The primary role of the local committees is to provide enhanced oversight at a local level and to ensure alignment with the regulatory requirements in the jurisdictions in which the bank operates.

TD has established robust retirement and benefits plan governance models to ensure appropriate strategic and on-going oversight of all retirement and benefits plans. The HRC has delegated ongoing governance of the bank's non-executive retirement plans to three senior management governance committees with the skills and expertise to fulfill their mandates, which include investment strategies and performance oversight in addition to the non-investment aspects of plan management. Each management governance committee is expected to address effectively the risks and issues inherent in the management of the plans and the HRC annually reviews a comprehensive Annual Retirement Report from each management governance committee that includes information such as the activities performed by the committee and the funded status of all defined benefit pension plans. In addition, the HRC receives an Annual Benefits Report that provides an update on key plan changes, as well as the impact of regulatory and legislative changes on the bank's benefit programs.

In 2016, the HRC's work included:

- overseeing the talent management and succession planning process for senior executives
- approving the succession plans for members of the SET and the heads of key control functions
- meeting with the human resources leadership team to discuss the bank's people strategy
- discussing the bank's key governance and risk related compensation processes applicable to incentive plans
- recommending performance objectives for the CEO to the board of directors for approval, and evaluating performance against these objectives
- participating in a joint session with the risk committee to obtain information required to appropriately
 consider risk when determining year-end compensation pools
- recommending compensation for the CEO to the board of directors for approval
- approving compensation for members of the SET, the heads of the bank's control functions, and for the 50 highest paid employees across the bank
- reviewing and approving changes to the bank's material incentive plans, and approving the aggregate compensation awards under the bank's pool-based material incentive plans
- reviewing key employee compensation and broader total rewards initiatives impacting front line employees, including both near term and mid/longer term changes planned across a range of total rewards programs
- reviewing certain employee pay metrics, including a comparison of CEO pay over time relative to the median
 of employee compensation and relative to median Canadian household income
- discussing the implications of current and potential future regulatory changes on the design and delivery of the bank's compensation arrangements

- reviewing the bank's deferral policy and the design and mix of the performance share unit and stock option plans
- reviewing pension investment strategies and investment performance for TD's material retirement plans, and continuing an ongoing review of the retirement strategy for the bank's employees

Independent Advisors

To assist in executing its responsibilities, the committee hires an independent compensation advisor that reports solely to the committee and does not provide any services to management. FWC is a compensation consulting firm that consults to a large number of Fortune 500 firms throughout the United States and Canada, including in the financial services industry, and was first engaged by the committee in 2006. FWC provides independent compensation advice and counsel on meeting content, management's recommendations, governance trends, and other items as requested by the committee. In addition, FWC assists the committee in developing compensation recommendations for the CEO. The committee has sole authority to approve the amount of the independent advisor's fees, and FWC has not performed any services for, or received any fees from, management since the committee engagement began in 2006.

The total fees paid to FWC represent less than 1% of its firm revenue. The table below shows the fees paid to FWC for services provided to the HRC over the past two fiscal years.

	2016	2015
Executive Compensation-Related Fees	US\$106,253	US\$91,318
All Other Fees	_	_

In addition to the services provided by FWC, the HRC receives the results of an annual review conducted by the bank's internal audit division. The review involves an assessment of internal controls in place to ensure compensation practices are aligned with the Financial Stability Board's (FSB) Principles for Sound Compensation Practices and Implementation Standards (collectively, FSB Guidelines) and, where applicable, other jurisdiction specific regulations. In 2016, the scope of the review included the bank's compensation practices, plan design, compensation oversight, compensation risk alignment, and certain jurisdiction specific requirements. The conclusion of this year's review was a satisfactory rating, with no material findings noted.

Committee Composition

In keeping with governance best practices, the committee is composed entirely of independent directors who are knowledgeable about issues related to human resources, leadership, talent management, compensation, governance, and risk management. Understanding of such issues may be gained by being a current or former chief executive officer or other senior officer with oversight of human resources functions, and may be enhanced by participating in educational programs conducted by the bank or an outside consultant.

For more information on the experiences of each committee member, as well as their occupations and education, please see the individual profiles in the "Director Nominees" section of this circular. In addition, please refer to Schedule A — Corporate Governance of this circular for information on the continuing education of the bank's directors.

COMPENSATION DISCUSSION AND ANALYSIS

At the meeting, shareholders will be casting an advisory vote on the bank's approach to executive compensation as outlined in the "Report of the Human Resources Committee" and "Approach to Executive Compensation" sections of this circular. To facilitate the vote, the executive compensation disclosure in this circular has been organized to present this section separately from other compensation-related information. We encourage you to read the disclosure, and to participate in the advisory vote.

Disclosure is presented in the following sections of this circular:

Approach to Executive Compensation (starting on page 23) — Provides information on the principles considered by the bank when designing executive compensation programs, the key design characteristics of the Executive Compensation Plan and equity plans, the alignment of the bank's executive compensation programs to the FSB Guidelines, and how compensation is aligned with key risks.

2016 Performance and Compensation (starting on page 34) — Describes the link between actual pay and performance in 2016 for the bank's named executive officers (NEOs), including details about the bank's performance, the performance of the NEOs, and the impact of both bank and individual performance on the determination of compensation awards under the Executive Compensation Plan. This section also discloses the actual compensation awarded to each of the NEOs.

Additional Disclosure (starting on page 48) — Provides additional information required by regulators and recommended disclosure best practices, including details about material risk takers, pension plans, termination and change of control benefits, and the stock option program.

APPROACH TO EXECUTIVE COMPENSATION

- Balanced approach to executive compensation that is aligned with the bank's strategy and the expectations of the bank's shareholders and regulators.
- Risk is considered throughout the compensation process to ensure appropriate incentives and alignment between pay and risk-adjusted performance.
- Share ownership requirements extend post-retirement for all executives at the executive vice president level and above
- Executive compensation key controls are reviewed annually by the bank's internal audit division to confirm alignment with the FSB Guidelines.

EXECUTIVE COMPENSATION PRINCIPLES

The objective of the bank's executive compensation strategy is to attract, retain and motivate high-performing executives to create sustainable value for shareholders over the long term. To achieve this objective, the executive compensation program is based on the following principles, which are reviewed by the HRC on a periodic basis to ensure they continue to remain appropriate and aligned with the bank's strategy:

- Align with the bank's business and talent strategy Link executive compensation to the achievement of specific strategic business objectives and the bank's performance as a whole.
- Effective risk management Ensure plan design does not create an incentive for risk-taking outside of the bank's risk appetite and review each plan regularly to ensure that it is operating as intended.
- Align to shareholder interests Align the interests of executives with those of long-term shareholders through effective policy and plan design.
- **Good corporate governance** Strive to be a market leader on governance issues and continually review and, as appropriate for the bank, adopt compensation practices that align with evolving best practices.
- Pay for performance Align compensation with the bank's desire to create a performance culture and clear relationships between pay and performance.
- Pay competitively Set target compensation to ensure competitiveness in the markets where the bank competes for talent.

OVERVIEW OF EXECUTIVE COMPENSATION

Throughout the circular, executive compensation is discussed in terms of total rewards, which at TD includes the four components outlined below:

Element	Description
Base Salary	 Fixed component of total compensation to provide a base level of earnings throughout the year. Considers a number of factors, including position accountabilities, experience, internal equity, and market pay.
Variable Compensation	 Significant portion of total compensation for all executives, consisting of cash incentive and equity based deferred compensation. Amounts awarded (both cash and equity) are determined after an assessment of business and individual performance over the year, to ensure that compensation is aligned with performance. A detailed description of how variable compensation awards are determined is provided under the heading "Determining Variable Compensation – How the Executive Compensation Plan Works" starting on page 27 of this circular.
Benefits and Perquisites	 Provided to support the health and wellness of executives and their families. Executives participate in the same flexible benefit program as employees with a range of coverage, including medical, dental, life and income protection. Certain executives are eligible to receive an allowance to pay for a variety of expenses, including wellness and transportation related expenses, and are eligible for an annual health assessment.
Retirement Arrangements	 Provided to support the financial well-being of executives in retirement. Executives participate in the same base pension arrangements as employees, and certain Canadian executives are eligible to participate in a supplemental executive retirement plan. Additional details regarding the pension plans can be found starting on page 50 of this circular.

In addition to the various elements of total rewards, the following pages discuss the alignment of executive compensation programs to regulatory guidance and key risks.

ALIGNMENT TO FINANCIAL STABILITY BOARD PRINCIPLES

In 2009, the Financial Stability Board (FSB), an international body that is playing a key role in compensation reform initiatives for financial institutions, published the FSB Guidelines. These FSB Guidelines, which are intended to protect against excessive risk-taking and enhance the stability and soundness of the international financial system, have been endorsed by many regulators and governments around the world, including Canada.

Since they were published, the bank has made a number of changes to compensation programs and practices to align with the FSB Guidelines, and other regulatory expectations as appropriate. A focus of the FSB Guidelines is ensuring that compensation programs are aligned with and incent prudent risk taking. The next section of this circular (pages 24 to 27) provides a description of how compensation is aligned with risk management practices at the bank, and provides an overview of certain other policies and practices that are aligned with the FSB Guidelines.

ALIGNMENT OF COMPENSATION WITH KEY RISKS

The bank has a comprehensive risk management program involving a set of tools and processes to communicate its risk appetite, and to measure, monitor, assess and report on performance against the risk appetite during the year.\(^1\) This program is aligned with the bank's risk culture, and reinforced through compensation practices and policies that are designed to ensure that risk is a key consideration through the various stages of the compensation cycle.

RISK APPETITE

The Risk Appetite Statement (RAS) is the primary means used to communicate how TD views risk and determines the type and amount of risk the bank is willing to take to deliver on its strategy. In defining the risk appetite, the bank's vision, mission, strategy, guiding principles, risk philosophy, capacity to bear risk, and risk culture are all taken into account.

¹ A detailed explanation of how the bank manages risk can be found beginning on page 72 of the 2016 annual report.

The guiding principles for TD's RAS are as follows:

The Bank takes risks required to build its business, but only if those risks:

- 1. Fit the business strategy, and can be understood and managed.
- 2. Do not expose the enterprise to any significant single loss events; TD does not "bet the bank" on any single acquisition, business, or product.
- 3. Do not risk harming the TD brand.

To make meaning of the RAS guiding principles, qualitative and quantitative measures with key indicators, thresholds, and limits (as applicable) are established for each of the major risk categories below:

- Strategic Risk
- Market Risk
- Model Risk
- Liquidity Risk
- Legal and Regulatory Compliance Risk
- Credit Risk
- Operational Risk
- Insurance Risk
- Capital Adequacy Risk
- Reputational Risk

These measures are established for the enterprise and for each business segment as appropriate. Examples of measures include pre-approved thresholds and limits for loan loss ratios, asset concentration and quality, liquidity and capital ratios, internal audit and regulatory findings, value-at-risk, operational risk indicators, as well as employee focused measures such as employee engagement and turnover.

Performance relative to the RAS measures is reported regularly to senior management, the risk committee and the board. Annually, a consolidated assessment of performance against the RAS is prepared by risk management and is presented by the CRO to a joint session of the risk and human resources committees. This assessment is then used by the HRC as an important input to year-end compensation decisions.

RISK CULTURE

The bank's risk culture embodies the "tone at the top" set by the Board, CEO, and members of the SET, and informs TD's vision, purpose, and shared commitments, impacting a range of processes including objective setting and performance management. The risk culture promotes the attitudes and behaviours the bank seeks to foster where the only risks taken are those that can be understood and managed.

Ethical behavior is a key component of the risk culture. The bank's Code of Conduct and Ethics (the Code), which is reviewed and attested to by every employee on an annual basis, guides employees to make decisions that meet the highest standards of integrity, professionalism, and ethical behaviour. To reinforce the importance of ethical behavior, all incentive awards are subject to continued compliance with the Code.

To support the desired risk culture, risk is a key consideration throughout the compensation cycle as outlined below.

INCENTIVE PLAN DESIGN

A key executive compensation principle is to ensure incentive plan design does not encourage risk-taking behaviour beyond the bank's ability to manage it. This includes incorporating appropriate risk balancing mechanisms in incentive plans (e.g. deferrals, risk adjustments, use of discretion) to mitigate the potential for excessive risk-taking.

To ensure appropriate consideration of risk, the incentive plan design process for all material incentive plans (including the Executive Compensation Plan), involves having the CRO review and endorse revisions to ensure the proposed design does not create an incentive for risk taking beyond the bank's risk appetite. Once endorsed by the CRO, material changes to these plans are also subject to review and approval by the HRC.

INCENTIVE AWARD DETERMINATION

Aggregate Award Pool

As discussed in the section titled "Determining Variable Compensation — How the Executive Compensation Plan Works", the aggregate award pool available each year for plan participants is based on internal measures and other discretionary measures, including risk adjustments. Under the design, risk adjustments may only be used to reduce the incentive pool, and there is no limit on potential reductions. Thus, year-end incentive awards (both cash and equity) for all participants may be reduced to zero.

The committee makes decisions regarding risk adjustments and final award pools following a joint session with the risk committee, at which the CRO provides his assessment of performance relative to the risk appetite for the year. This process allows the committee to ensure the variable compensation pool for executives is appropriately linked to the bank's risk-adjusted performance.

Individual Awards

To ensure that executives are aware of, and act in accordance with the RAS and the Code, the performance assessment and compensation decision process for these individuals includes consideration of performance against a standard set of risk and control accountabilities. The standard accountabilities are important nonfinancial measures evaluated prior to performance assessments being completed and compensation decisions being made. The assessment is completed on an individual by individual basis and is supported with a comprehensive enterprise-wide process under which risk and control related events that meet certain criteria are identified. For each event identified, the facts and circumstances are investigated, and adjustments to performance assessments and/or incentive compensation are made as appropriate.

As part of the process, a summary of the events identified is reviewed with the head of human resources, the CRO, and the group head and chief general counsel to ensure all significant issues are considered. Upon completion, the HRC receives a report detailing adjustments made to performance assessments and compensation decisions as a result of risk or control issues identified during the year.

Reduction, Forfeiture, and Claw back of Incentive Compensation

After incentive compensation is awarded, it continues to be subject to a number of reduction, forfeiture, and claw back provisions, and there are a number of mechanisms to ensure that incentive compensation is appropriately aligned with risk adjusted performance over time.

A significant portion of incentive compensation for executives is deferred into share units and/or stock options that cliff vest at the end of a minimum of three years. Under these plans, the committee has the ability to reduce the value of maturing share units and/or unvested stock options in a range of circumstances, and each year the committee assesses whether or not any reductions are appropriate.

Supporting this process, each year the CRO completes a look-back analysis of performance over the past three years to determine if there were any material risk events or material weaknesses in TD's control infrastructure that, if known at the time of award, would have resulted in non-compliance with the RAS. The conclusions of this review are discussed at the joint session of the board's risk and human resources committees, and support the HRC in determining if equity awards should be reduced in value or forfeited at maturity.

In addition to the discretionary reduction or forfeiture of deferred compensation that can be applied by the committee, the deferred compensation plans include forfeiture provisions that result in partial forfeiture of awards if an individual is terminated without cause, and full forfeiture of awards if an individual resigns or is terminated for cause.

All variable compensation (including both cash incentives and deferred compensation) is also subject to a claw back in the event of a material misrepresentation resulting in the restatement of financial results or a material error, within a 36 month look-back period.

OTHER KEY POLICIES AND PRACTICES ALIGNED WITH FSB GUIDELINES

Share Ownership Requirements

In order to support the alignment of interests between the bank's executives and long-term shareholders, senior executives are subject to share ownership requirements (SOR). Requirements are typically determined as a multiple of base salary, with the multiple increasing to reflect the level and responsibility of the executive. Executives at the executive vice president level and above continue to be subject to the SOR for a period of time following retirement to encourage proper succession and to leave the bank in a position to continue to grow long-term value for shareholders following their departure.

Refer to pages 38 to 43 for details on the SOR and the value of share and share equivalents held by the CEO and the other NEOs.

Anti-Hedging

Under the bank's trading policies, all employees and directors of TD are prohibited from the following:

- Entering into any transaction or series of transactions that is designed to, or has the effect of, hedging or offsetting a decrease in the market value of securities issued by the bank, or other restricted securities as established by the bank (Restricted Securities);
- Short selling (i.e., a transaction whereby you seek to make a profit speculating that the value of the securities will decrease) securities issued by the bank or other Restricted Securities:
- Entering into any contract or series of contracts that create a short sale of securities issued by the bank or other Restricted Securities: or
- · Trading in put or call options on securities issued by the bank or other Restricted Securities, including covered calls.

In addition, all equity compensation plans include a general prohibition against entering into any transaction that is designed to, or has the effect of, hedging or offsetting a decrease in the market value of equity awards granted as compensation.

Independence of Control Functions

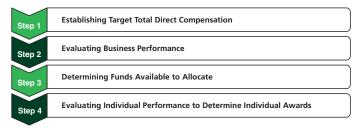
To avoid potential conflicts of interest, the business performance factor for all executives in risk and control functions considers only enterprise-wide performance and is not linked to the performance of a specific business unit.

Annual Independent Review of Alignment with FSB Guidelines

Each year the bank's internal audit division assesses the controls that have been put in place to ensure that compensation practices are aligned with the FSB Guidelines and, where applicable, other jurisdiction specific regulations. In each of the past four years, the conclusion of the review has been a satisfactory rating.

DETERMINING VARIABLE COMPENSATION — HOW THE EXECUTIVE COMPENSATION PLAN WORKS

The CEO, CFO and other NEOs, as well as approximately 1,800 of the bank's most senior executives, participate in the Executive Compensation Plan. There are four key steps in determining variable compensation awards under the Executive Compensation Plan:





Establishing Target Total Direct Compensation

Under the Executive Compensation Plan, a total direct compensation target is determined for each individual at or near the start of the year or upon hire. Individual target total direct compensation consists of an individual executive's base salary plus variable compensation, which includes a cash incentive target and an equity compensation target.



Target total direct compensation is reviewed annually for all executives, as well as at the time of any material change in role. The bank's philosophy is to set the target total direct compensation to reflect the median of the competitive market, on average, Targets for an individual executive may be positioned above or below the median to reflect the experience, potential, performance, or other factors specific to the executive or role. The companies and positions considered as part of the competitive market reflect operational and geographical responsibilities that are similar to that of each executive, where available. For additional information see the "Benchmark Companies" discussion box below.

The equity compensation target is established to ensure a meaningful portion of total variable compensation is awarded in equity which vests after a minimum of three years. The target cash/equity mix is generally based on the seniority of the role, with the portion awarded as equity increasing with the level of the executive. This practice, combined with share ownership requirements (which are extended post-retirement for the bank's most senior executives), encourages retention and focuses the bank's executives on executing business strategies, sustaining performance and growing value for shareholders over the long term.

Benchmark Companies

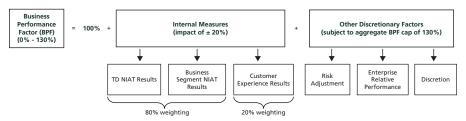
The companies and positions considered as part of the competitive market reflect operational and geographical responsibilities that are similar to that of each executive, where available. For the NEOs, the following companies were considered when determining target compensation for fiscal 2016:

- Canadian Peers (all NEOs excluding Mr. Pedersen) Large Canadian banks: Bank of Montreal, Canadian Imperial Bank of Commerce, Royal Bank of Canada, and The Bank of Nova Scotia.
- **U.S. Peers** (Mr. Pedersen) U.S. financial institutions of a similar size to TD Bank, America's Most Convenient Bank: BB&T Corporation, Citizens Financial Group, Fifth Third Bancorp, KeyCorp, M&T Bank, PNC Financial, Regions Financial Corporation, SunTrust Banks Inc., and U.S. Bancorp,



Evaluating Business Performance

Under the Executive Compensation Plan, the pool of funds available for allocation as incentive awards is determined based on a combination of internal measures and other discretionary factors, including a risk adjustment. A business performance factor is calculated for each of the bank's business units that can range from 0% to 130% of target. The following diagram outlines the elements considered when determining a business performance factor:



How We Assess Business Performance — Internal Measures

At the start of each fiscal year, the HRC establishes NIAT and customer experience targets that are used to evaluate business performance at the end of the performance year. Outlined below are additional details on the internal performance metrics, including commentary on how NIAT targets are set.

NIAT (Net Income After Tax) — The bank is focused on delivering profitable growth to shareholders, as we believe that consistently growing earnings in a sustainable way is a key driver of shareholder value over the long-term. Consistent with this objective, NIAT is the most heavily weighted business performance metric used in the Executive Compensation Plan, representing a minimum of 80% of the weighting for internal measures. The bank calculates results, including NIAT, in two ways — "reported" results, which are prepared in accordance with IFRS, the current generally accepted accounting principles (GAAP), and "adjusted" results, which are non-GAAP financial measures where the bank removes "items of note", net of income tax, from reported results.¹ The items of note relate to items which management does not believe are indicative of underlying business performance. The HRC believes that adjusted results provide a better understanding of performance, and as a result, adjusted NIAT results are used as the starting point for calculations in the Executive Compensation Plan.

How We Set NIAT Targets

For fiscal 2016, the committee established NIAT targets for the bank and for each business unit after consideration of expectations regarding the external environment (GDP growth, regulatory and other changes) and other internal factors, such as the expected impact of merger and acquisition activity and expectations regarding organic growth. This approach allows for thoughtful consideration of investments that are medium term in nature, one-time items, and other differences in expectations from year to year.

Critical to the bank's approach is a review at year-end of key drivers of business performance during the year as well as performance relative to the expectations that were referenced when setting targets. This process is used to assist the committee in making discretionary adjustments to the calculated business performance factors to ensure that final factors appropriately reflect performance during the year.

Customer Experience — TD strives to be a leader in customer service and convenience, believing that this is a key differentiator and source of competitive advantage in today's marketplace. To assess customer experience, the bank uses measurement tools focused on feedback received directly from customers following an interaction with TD. The final score is the result of thousands of customer interviews ensuring regular feedback for the customer facing positions that deliver on the bank's strategy.

The bank continually assesses the measurement tools and methodology for the assessment of the customer experience. For 2016, customer experience in the bank's various businesses was evaluated in one of two ways:

- Legendary Experience Index (LEI) LEI asks customers to provide a perception of their experience, whether it was exceptional, and if it influenced their future purchase intention with TD.
- 2. **Customer Experience Index (CEI)** CEI asks customers to provide a perception of their experience, and based on that experience, how likely they are to recommend TD.

Within the Executive Compensation Plan, customer experience results for SET members, including the CEO and other NEOs, are evaluated against a bank-wide composite that incorporates the CEI and LEI results from the different business segments. The 2016 target and actual customer experience results are reported on page 35 of this circular.

How We Assess Business Performance — Other Discretionary Factors

The Executive Compensation Plan is designed to incorporate committee judgment to achieve appropriate pay for performance outcomes at the end of the year. The HRC believes that the use of judgment when determining final compensation pools and individual awards is critical to ensure final awards appropriately reflect risk, and other unexpected circumstances that arise during the year, as well as to eliminate the possibility of unintended awards determined by a formula.

In determining whether or not to apply discretion, the committee formally assesses business performance during the year against the bank's risk appetite, performance relative to peers, and performance relative to expectations that were used when NIAT targets were established (other discretion). The following provides a description of each of these components:

Adjusted results are different from reported results determined in accordance with IFRS. Adjusted results, items of note, and related terms are not defined terms under IFRS and, therefore, may not be comparable to similar terms used by other issuers. See "How the Bank Reports" on page 11 of the 2016 annual report for further explanation and reconciliation of the bank's non-GAAP measures to reported basis results.

Risk Appetite — The bank's strategy incorporates a disciplined approach to risk management which is detailed beginning on page 24 of this circular.

Relative Performance — Assessing overall business performance relative to peers provides the committee with important context when assessing the performance of the bank. To facilitate this review, at the start of each fiscal year the committee approves a scorecard of performance measures that is considered when assessing business performance against peers. The scorecard considers three key metrics and a number of other performance indicators as the HRC believes that this group of measures provides a broad assessment of business performance during the year.

Key Performance	e Metrics
EPS Growth	A measure of profitability that takes into account changes in the equity structure of the bank such as share issuances to fund merger and acquisition activity and/or share buybacks.
TSR	 Measures the combined impact of changes in share price and dividends paid during the year. Allows for alignment of compensation with the experience of shareholders during the year.
Adjusted Cash RoRWA	 Allows for consideration of the amount of risk taken to generate earnings. Aligned with TD's focus on generating strong risk-adjusted returns.
Other Performar	nce Indicators
Common Equity Tier 1 Capital (CET1)	Maintaining capital levels that ensure the bank is well positioned for the evolving regulatory and capital environment is important for the bank's long-term success.
Adjusted Return on Equity	 Equal to net income divided by total equity. An important measure as the ability to re-invest earnings at an appropriate ROE is a driver of future earnings growth.
Operating Leverage	The difference between revenue growth and expense growth. An important measure of the ability to appropriately manage expenses and turn revenue growth into profitability.
3-Year EPS and TSR	Reviewing EPS and TSR over a three-year period allows for consideration of performance over the medium term, which can mitigate starting point bias, and reflect the bank's ability to sustainably grow both earnings and dividends.

When assessing business performance at the end of the year, there is no formal weighting of the metrics, and the impact of relative performance is limited to no more than +/- 10%, with the final impact aligned with the overall assessment of performance during the year.

Benchmark Companies

For 2016, relative performance was assessed against the four other large Canadian banks that are most similar to the bank in size and scope of operations.

The table compares the bank and the peer companies on key size metrics including assets, revenue and market capitalization.

Note: Revenue is for the 2016 fiscal year, assets and market capitalization are as of October 31, 2016

(\$ billions) Peer Companies	Total Assets	Revenue	Market Capitalization
Bank of Montreal	687.9	21.2	55.1
Canadian Imperial Bank of Commerce	501.4	14.6	39.9
Royal Bank of Canada	1,180.3	38.1	124.5
The Bank of Nova Scotia	896.3	26.2	87.1
Average	816.5	25.0	76.7
TD	1,177.0	34.3	113.0
TD's rank (out of 5)	2	2	2

Other Discretion: The committee's objective is to ensure appropriate pay for performance outcomes after a comprehensive assessment of performance (incorporating all of the elements outlined above), and to apply discretion as appropriate to achieve this result. As noted above, the year-end process includes a look-back review of key drivers of performance during the year, including differences between outcomes and the expectations that were referenced when establishing NIAT targets. For example, negative discretion was applied over the past several years, reducing awards to account for a number of items including: unanticipated acquisitions, unanticipated private equity gains, changes in foreign exchange rates, and the impact of unexpected divestitures and litigation reserves.

In the event the bank were to experience significant losses or other negative outcomes, the committee would have the ability to exercise negative discretion to achieve appropriate outcomes, irrespective of the +/-20% impact associated with the internal measures in the plan. Under the plan design, there is no limit to the amount of negative discretion the committee can apply, so if circumstances warrant, incentive awards (including cash and equity) may be reduced to zero.



Determining Funds Available to Allocate

At the end of the fiscal year, the aggregate funds available for allocation as year-end incentive awards are determined by the HRC by multiplying the variable compensation targets for all executives in the plan by the appropriate business performance factor:



Thus, all variable compensation awarded is subject to the committee's assessment of business performance during the year (i.e., there are no separate pre-grant performance conditions for the different components of compensation).



Evaluating Individual Performance to Determine Individual Awards

Once the aggregate funds available for allocation are determined, variable compensation awards for each executive may be adjusted to reflect individual performance based on consideration of relevant factors.



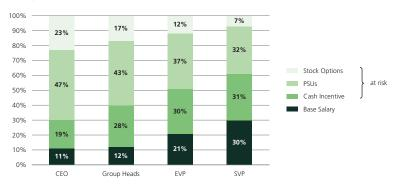
The sum of individual awards may not exceed the aggregate funds available under the plan. In practice, awards to individual executives are typically within a narrow range of approximately +/- 20% of calculated funds available (i.e., individual variable compensation target multiplied by the applicable business performance factor). Generally speaking, the realizable value of previous compensation awards is not taken into account when determining compensation awards under the plan.

An important consideration in the allocation of awards is individual performance as evaluated against objectives that were established at the beginning of the year. Key performance objectives for the CEO are reviewed and approved by the board of directors. Performance objectives for all executives include a standard set of accountabilities regarding risk and control behaviours as detailed on page 26 of this circular.

Pay Mix

Once final compensation for the year is determined, variable incentive awards are separated into cash and equity incentives in accordance with minimum deferral levels established by the bank. These deferral levels are based on title for the majority of executives, with the amount deferred increasing based on the seniority of the role. Certain roles outside of Canada are subject to specific regulatory expectations regarding deferral and compensation mix, and for these individuals the mix of compensation is aligned with regulatory expectations.

Equity incentives for senior executives are awarded as a combination of stock options and performance share units (PSUs). The following graph provides a summary of average target pay mix by level for participants in the Executive Compensation Plan.



As outlined in the graph above, a significant portion of each executive's total direct compensation is variable or "at risk". This "at risk" portion of total direct compensation includes the cash incentive, PSUs, and stock options awarded on an annual basis, all of which are linked to performance during the year and may be reduced or even eliminated entirely if either the individual's or the bank's performance is below expectations.

Deferred compensation, delivered in the form of PSUs or stock options, represents the most significant component of compensation for the NEOs and other senior executives. The following table provides additional details on these awards.

Plan	Performance Share Units	Stock Options		
Description	PSUs are phantom share units that track the price of common shares of the bank, receive dividend equivalents in the form of additional units, and are subject to an adjustment to a portion of the award at maturity to further reflect bank performance over the performance period.	A stock option is the right to purchase a common share of the bank in the future at the closing share price on the day prior to the grant date (the strike price).		
Vesting / Term	PSUs cliff vest and are paid out at the end of three years.	Stock options cliff vest at the end of four years, and expire 10 years from the date of grant.		
Performance	At Award:			
Measures	Business performance – NIAT, customer experience, risk adjustment, relative performance, discretion As outlined of pages 28 to			
	Individual performance – performance against objectives, calibration to peers, consideration of risk and control outcomes			
	Note: Awards for a fiscal year may be significantly reduced or eliminated based on either business or individual performance.			

Plan	Performance Share Units	Stock Options	
Performance Measures (continued)	To Determine Final Value: Value depends on share price at maturity The final number of PSUs is also subject to a formulaic adjustment of +/- 20% based on the bank's three-year TSR relative to the average three-year TSR of the peer group as follows: (TD TSR – average peer TSR) x 3 +100% The lowest final number of units that can be determined by formula under the plan terms is 80% of award. However, the committee may, in its discretion, cancel all or a portion of outstanding unvested share units.	To Determine Final Value: • Value depends on increase in share price between the date of grant and the date of exercise.	
Other Conditions	Unvested awards may be cancelled in the event of resignation or termination. Redemption value of PSUs can be reduced down to zero and stock options may cancelled by the committee in certain circumstances, including non-compliance with bank's risk appetite. Refer to pages 25 and 26 for detailed information regarding adjustments to compensation. All variable compensation is subject to claw back. Refer to page 26 under the hea Reduction, Forfeiture, and Claw back of Incentive Compensation.		

In addition to PSUs and stock options granted as part of deferred compensation, executives may elect to defer some or all of the cash incentive received into deferred share units (DSUs). DSUs are phantom units that track the price of common shares, receive additional DSUs when dividends are paid on common shares, and have no voting rights. DSUs are valued using the closing price for common shares on the TSX on the trading day prior to the purchase or grant date, vest immediately, and may be redeemed in cash only after the executive departs the bank. Certain executives may also receive vesting share units (VSUs) which are comparable to DSUs except that they yest over a period of time, and are subject to forfeiture in certain circumstances, including in the event of a termination with cause. Additional details on DSUs and VSUs can be found on page 54.

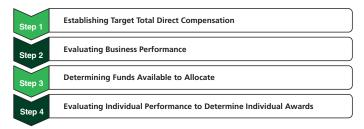
2016 PERFORMANCE AND COMPENSATION

- In determining the business performance factor for the SET, including the CEO, the HRC applied negative discretion to account for unexpected or unanticipated developments during the year.
- The final business performance factor used to determine the pool available for distribution to the SET was egual to 100.1% of target incentive, a decrease of 0.9% from the business performance factor for 2015.

This section of the circular highlights bank performance during the year, outlines how that performance translated into the pool of funds available under the Executive Compensation Plan, and then describes key performance highlights considered when the committee determined the final total direct compensation for the year. This section also contains the Summary Compensation Table and other tables that provide details on compensation awarded to the NEOs as required by the form set forth by the Canadian Securities Administrators

2016 PAY FOR PERFORMANCE UNDER THE EXECUTIVE COMPENSATION PLAN

For details regarding the following four steps used to determine annual compensation awards under the Executive Compensation Plan refer to the "Determining Variable Compensation — How the Executive Compensation Plan Works" section on page 27 of this circular.

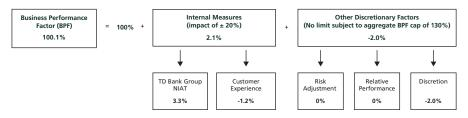


Steps two through four occur at the end of the year and are designed to make sure that final compensation awards are appropriately aligned to the risk-adjusted performance of the bank.



Evaluating Business Performance in 2016

The following diagram summarizes the calculation of the business performance factor for the CEO, other NEOs, and other members of the SET for 2016.



Additional details on the business performance factor calculations are provided in the following table.

Measures	Description of 2016 Performance ⁽¹⁾									
Internal	The following table summarizes the results against the targets that were established for the internal measures of performance during 2016 for the NEOs and other members of the SET:									
		2016 Target	2016 Actual	vs. Target Le	everage	Weight	Impact on Factor			
	Adjusted NIAT (growth) (\$ in millions)	\$8,930	\$9,292	4.1%	1	80%	3.3%			
	Customer Experience ⁽²⁾ (difference)	46.5%	45.3%	-1.2%	5	20%	-1.2%			
						Total	2.1%			
	The NIAT targets were approved by the coutlook for 2016, including expectations the continued low interest rate envire committee believed that the targets that based on assumptions regarding the exte. Customer experience results are a commififerent businesses. Each year, the weigh and to ensure that the underlying meas employees. At the end of the year, the final NIAT and that were established, and the impact on	regarding onment an were estal rnal factors oosite of anting of the sures are of district customer.	challenge nd ongo blished in s that the a number e compos driving the experien	es in the oping regulation regulation in the color of the	perating of tory and appropria Id encount calculated to refle ate beha	environmentax character level or onter during ations in each busine viours in apared to	ent such as nges. The f challenge g the year. the bank's ss changes the bank's			
Risk Adjustment	 Discussion of how the committee consipage 25. Following consideration of the assessmenthe committee did not make any risk adju. 	iders risk a	adjustmer ormance r	nt at award	d is disc	ussed beg	, ,			
Relative Performance	The 2016 peer group consisted of the f Bank of Commerce, Royal Bank of Canad The following is a summary of actual approved by the committee. Since there place position is median.	la, and The performar	Bank of nce agair	Nova Scotianst the rela	a. ative per	formance	measures			
	Key Relative Performance Measures			Resu	ults Re	elative Pe	rformance			
	Adjusted EPS Growth 1-year TSR Adjusted Cash RoRWA			5.6 17.9 2.31	9%	Med Above N Med	/ledian			
	The committee also considers a number of other performance indicators, noted in the table below, to ensure the bank is not a significant outlier relative to peers and to provide a view of performance over the medium term. In 2016, the bank had mixed results on these measures relative to peers.									
	Other Performance Indicators			Resu	ults Re	elative Pe	rformance			
	CET1 Adjusted Return on Equity Operating Leverage 3-Year TSR 3-Year EPS Growth		Jativo r	10.4 13.9 0.4 42.0 31.2	9% % 0% 2%	Below N Below N Below N Above N	Median Median Median Median			
	 After considering all of the above, and di- committee determined that it was a performance during the year for the SET. 									
Other Discretionary Adjustments	 At year-end, the committee considers other relevant factors when determining the final business performance factors to apply. In 2016, the committee reviewed actual experience against the assumptions that were made when the NIAT and customer experience targets were established. This included consideration of items such as the impact of changes in foreign exchange rates, and the impairment charge associated with the divestiture of the UK Direct Investing business. After considering the mathematically determined awards under the plan, the difference between assumptions and actual experience, and other relevant factors including relative performance and the year-over-year results, the committee applied total negative discretion of 2.0%. 									
Final Business Performance	The end result after combining the factors above was a business performance factor of 100.1% for the SET, which the committee thought was appropriate given performance during the year. This represented a year-over year decrease of 0.9% from the final factor of 101.0% in 2015.									

- (1) Performance measures that include an earnings component are based on the bank's full-year adjusted results as explained in "How the Bank Reports" beginning on page 11 of the bank's 2016 annual report. For peers, earnings have been adjusted on a comparable basis to exclude identified non-underlying items. Adjusted results are different from reported results determined in accordance with IFRS. Adjusted results, items of note, and related terms are not defined terms under IFRS and, therefore, may not be comparable to similar terms used by other issuers. See page 11 of the 2016 annual report for further explanation and reconciliation of the bank's non-GAAP measures to reported basis results.
- (2) Customer experience results are based on survey measurement programs that track customers' experiences with TD. Details on the methodology used to determine the results can be found on page 29 of this circular.



Determining Funds Available for 2016

As indicated above in Step 2, the bank's performance was in line with key strategic objectives. Under the Executive Compensation Plan, performance on the key financial and customer experience metrics, combined with committee discretion used to adjust results down, resulted in a business performance factor of 100.1%, down 0.9% from 2015.

A business performance factor of 100.1% means that the committee could allocate total variable compensation awards to the various members of the SET, including the CEO, equal to 100.1% of target variable compensation for those individuals. Actual awards were higher than the individual variable compensation target multiplied by the business performance factor for some executives, and lower for others.

Funds available for allocation

Sum of variable compensation targets (cash + equity)

Business performance factor



Evaluating Individual Performance to Determine Individual Awards — CEO

The last step in determining year-end awards is an evaluation of the executive's individual performance that is used to allocate final variable compensation from the pool of funds available under the Executive Compensation Plan. The individual performance of the bank's CEO, Bharat Masrani, was assessed at the end of the fiscal year through a comprehensive process led by the chairman of the board and the chair of the HRC. The assessment incorporated feedback from all board members and included consideration of performance against the goals and objectives that were agreed to by Mr. Masrani and the board at the beginning of the year as well as performance of the bank on a scorecard of key performance metrics, including financial, business operations (including risk management), customer, employee and community objectives.

After considering the results of this annual assessment, and in consultation with the committee's independent advisor, the committee recommended to the board the total direct compensation for the CEO, including base salary and the annual cash incentive and equity compensation awards for 2016.



Bharat Masrani Group President and Chief Executive Officer, TD Bank Group

Mr. Masrani is responsible for the overall financial performance of TD and accountable for the leadership and management of TD in achieving its strategic objectives. As CEO, Mr. Masrani established the strategic direction for the bank and allocated the bank's financial and human capital. Mr. Masrani was also responsible for fostering a culture of integrity throughout TD and setting the tone for the standards and guiding principles that determine how the bank conducts its businesses.

CEO Performance

Under Mr. Masrani's leadership, the bank delivered strong results in 2016. Key highlights include:

- Record adjusted earnings of \$9.3 billion, up 6% over 2015
- Adjusted EPS growth of 6%
- Increased dividends by 8% over fiscal 2015
- TSR of 17.9%, exceeding the peer average
- Maintained positive operating leverage, while continuing to invest for future growth
- Continued enhancement of mobile and digital capabilities, including:
 - New apps in Canada and the U.S. to provide enhanced functionality and customer experience
 - Migration of all Canadian direct investing clients to the award winning WebBroker platform

In addition to the financial and operational results outlined above, the bank continued to focus on customer, employee and community objectives. Results during the year included:

- External recognition as a leader in service and convenience, and ability to deliver that experience seamlessly in a digital environment:
 - Retained #1 spot in customer service excellence for the 12th consecutive year among the Big Five Retail Banks by Ipsos, a marketing research company
 - Ranked #1 in Canadian mobile banking with the highest number of mobile unique visitors according to Comscore, and recognized for leadership in customer service excellence among the Big Five Retail Banks for automated teller machines (ATMs), online and mobile banking by Ipsos

While the bank continued to be recognized as a leader in customer experience, results on the internal measures used to evaluate customer experience were below the targets that were set at the beginning of the year

- Maintained employee engagement results at top employer benchmarks, and improved score to 4.18%, up 1 basis point from 2015
- Maintained a spot on Canada's Top 100 Employers list for the 10th consecutive year
- Highest scoring Canadian bank on the CDP Climate Disclosure Leadership Index and the only Canadian bank listed on the Dow Jones Sustainability World Index

CEO Compensation

The following table illustrates the mathematically determined results obtained by applying the business performance factor of 100.1% to the target total compensation for the CEO.

	2016 Target Compensation	2016 Business Performance Factor	2016 Funds Available
Salary	\$1,000,000	N/A	\$1,000,000
Cash Incentive	\$1,700,000	100.1%	\$1,701,700
Equity Incentive	\$6,300,000	100.1%	\$6,306,300
Total Direct Compensation	\$9,000,000	N/A	\$9,008,000

After considering his overall performance and the year-over-year decrease in the business performance factor for members of the SET, the committee recommended, and the board approved final total direct compensation for Mr. Masrani of \$8,950,000, a decrease of 0.6% from 2015. The following table highlights the final total direct compensation awarded to Mr. Masrani for the past two years.

	2015	2016
Salary	\$1,000,000	\$1,000,000
Cash Incentive	\$1,700,000	\$1,685,000
Performance Share Units	\$4,221,000	\$4,197,550
Stock Options (rounded)	\$2,079,000	\$2,067,450
Equity Incentive	\$6,300,000	\$6,265,000
Total Direct Compensation	\$9,000,000	\$8,950,000



CEO Target Compensation for 2017

In 2014, the board approved the target compensation for Mr. Masrani effective fiscal 2015 when he assumed the role of Group President and Chief Executive Officer. During 2016, the committee, in consultation with the independent advisor, reviewed the target compensation for Mr. Masrani, considering market compensation levels, together with the scale, scope, complexity and performance of the bank relative to peer organizations. Following this review, the committee recommended and the board approved an increase to Mr. Masrani's target compensation for fiscal 2017 to \$10 million, including a base salary of \$1.25 million.

CEO Compensation Over Time

The following table compares the grant date value of compensation awarded to the bank's prior CEO. Mr. Clark (from 2012 - 2014) and current CEO, Mr. Masrani (from 2015 - 2016) in respect of performance as CEO with the actual value received from compensation awards. The actual compensation received includes salary and cash incentive payments, as well as the value at maturity of share units granted (or current value for units that are outstanding), the value of stock options exercised during the period, and the in-the-money value of stock options that remain outstanding.

This analysis allows the committee to consider compensation outcomes for the CEO when determining new awards

		Total Direct Compensation Awarded	Actual Total Direct Compensation Value as of December 31, 2016	Valu	ue of \$10	D
Year	CEO	(000s) ⁽¹⁾	(000s)	Period	CEO ⁽²⁾	Shareholder ⁽³⁾
2012	Clark	\$10,750	\$19,166	10/31/11 to 12/31/16	\$178	\$212
2013	Clark	\$10,300	\$16,572	10/31/12 to 12/31/16	\$161	\$189
2014	Clark	\$11,325	\$13,742	10/31/13 to 12/31/16	\$121	\$155
2015	Masrani	\$ 9,000	\$10,597	10/31/14 to 12/31/16	\$118	\$129
2016	Masrani	\$ 8,950	\$ 6,986	10/31/15 to 12/31/16	\$ 78	\$128
				Weighted Average	\$133	\$163

- (1) Includes salary and variable compensation awarded at year-end in respect of performance during the year.
- (2) Represents the realized and realizable value to the CEO (Mr. Clark from 2012 2014, Mr. Masrani from 2015 2016) for each \$100 awarded in total direct compensation during the fiscal year indicated.
- (3) Represents the cumulative value of a \$100 investment in common shares made on the first day of the period indicated, assuming reinvestment of dividends.

Share Ownership – Mr. Masrani exceeds his share ownership requirement of \$10,000,000.

	Actual Share Ownership at December 31, 2016				Multiple of Base	Salary	
			Units	Total			
Required Multiple (CEO)	Directly Held (\$)	Vested (\$) ⁽¹⁾	Subject to Vesting (\$)	Ownership (\$)	Directly Held & Vested Compensation	Total Ownership	
10	40,887,213	17,029,579	14,141,015	72,057,806	57.92	72.06	

⁽¹⁾ The value of Mr. Masrani's vested share units includes a combination of DSUs and VSUs. The value of VSUs included is \$6,601,049.



Evaluating Individual Performance to Determine Individual Awards — Other NEOs

The final stage in determining year-end awards for the other NEOs under the Executive Compensation Plan involves an evaluation of their performance and allocating compensation based on this evaluation. The other NEOs' individual performance was assessed by the CEO against pre-defined goals and objectives that were agreed to at the beginning of the year.

To ensure a comprehensive performance assessment for these individuals (and other members of the SET) that includes consideration of non-financial measures, the CEO and the head of human resources met with the chief auditor, the group head and chief general counsel, and the CRO in advance of making recommendations on year-end compensation decisions to get their views on control focus, culture, tone at the top, capability requirements, and/or organizational structure. In addition, as part of the performance assessment process, the CEO met with the risk and audit committees of the board to receive their feedback on the performance of the heads of key control functions, including the chief financial officer, the CRO, the chief compliance officer, the chief auditor and the chief anti-money laundering officer.

Based on the results of the annual assessment process outlined above, and in consultation with the committee's independent advisor, the committee considered and approved the NEOs' total direct compensation, which includes base salary and the annual cash incentive and equity compensation awards.



Riaz Ahmed Group Head and Chief Financial Officer, TD Bank Group

Mr. Ahmed is responsible for the overall financial strategy and management of TD, including financial analysis, planning, performance measurement and analysis and statutory reporting as well as for leading the tax and investor relations function. Mr. Ahmed is also responsible for Strategic Sourcing, Treasury and Balance Sheet Management, Corporate Development, Enterprise Real Estate, Economics and Enterprise Strategy.

2016 Performance

- Record adjusted earnings of \$9.3 billion during 2016, up 6% over 2015 with improved results on a number of metrics:
 - Efficiency ratio of 53.9%, an improvement of 40 basis points from 2015
 - Operating leverage of 1.7% (net of insurance claims and related expenses), an improvement of 160 basis points from 2015
- Strong capital and liquidity positions, with the bank ending the year with a CET1 ratio of 10.4%, and a liquidity coverage ratio of 130%. Effective management of funding program and subsidiary company capital and liquidity programs.
- Led the development of a long-term strategy for the bank, including identification of key metrics for each year, and guiding prioritization of investments across the organization for the short, medium and long term
- Announced two acquisitions to further strengthen the bank's U.S. businesses:
 - TD Securities announced an agreement to acquire Albert Fried & Company, a New York based brokerdealer with a prime brokerage technology platform
 - TD also announced an agreement to acquire Scottrade Bank, in conjunction with TD Ameritrade's agreement to acquire Scottrade's discount brokerage business
- Chaired the bank's diversity leadership council, with a focus on creating tangible outcomes in support of the bank's commitment to fostering a diverse and inclusive workplace.

After considering his overall performance, the business performance factor for members of the SET, and the CEO's recommendation, the committee approved final total direct compensation for Mr. Ahmed of \$3,400,000 for 2016. The following table highlights the final total direct compensation awarded to Mr. Ahmed for the past two years.

,	2015	2016
Salary	\$ 500,000	\$ 500,000
Cash Incentive	\$ 820,000	\$ 900,000
Performance Share Units	\$1,326,600	\$1,340,000
Stock Options (rounded)	\$ 653,400	\$ 660,000
Equity Incentive	\$1,980,000	\$2,000,000
Total Direct Compensation	\$3,300,000	\$3,400,000



Share Ownership – Mr. Ahmed exceeds his share ownership requirement of \$3,000,000.

	Actual Sha	are Ownership	at Decemb	Multiple of Base Salary			
		Share	Units				
Required Multiple (Group Head)	Directly Held (\$)	Vested (\$)	Subject to Vesting (\$)	Total Ownership (\$)	Directly Held & Vested Compensation	Total Ownership	
6	26,450,652	14,234,545	5,203,372	45,888,569	81.37	91.78	



Colleen Johnston Group Head, Direct Channels, Technology, Marketing, and Corporate & Public Affairs, TD Bank Group

For the period of November 1, 2015 through January 1, 2016, Ms. Johnston was Group Head, Finance, Sourcing and Corporate Communications, and Chief Financial Officer, TD Bank Group. Effective January 2, 2016, Ms. Johnston was appointed Group Head, Direct Channels, Technology, Marketing and Corporate & Public Affairs, TD Bank Group.

2016 Performance

In her new role, Ms. Johnston is responsible for TD's North American Direct Channels including digital, payments, phone channel and automated teller machines which is an integral part of the bank's broader retail distribution strategy. In addition, Ms. Johnston has responsibility for Canadian Retail Collections and Recovery. She also leads a portfolio of enterprise-wide corporate functions including Enterprise Technology, Marketing and Corporate and Public Affairs, and is responsible for directing the development and implementation of overall business strategy and objectives for these groups. Ms. Johnston effectively contributed to the bank's success in both positions she held during 2016.

After considering her overall performance, the business performance factor for members of the SET, and the CEO's recommendation, the committee approved final total direct compensation for Ms. Johnston of \$3,100,000 for 2016. The following table highlights the final total direct compensation awarded to Ms. Johnston for the past two years.

	2015	2016
Salary	\$ 500,000	\$ 500,000
Cash Incentive	\$ 700,000	\$ 750,000
Performance Share Units Stock Options (rounded)	\$1,206,000 \$ 594,000	\$1,239,500 \$ 610,500
Equity Incentive	\$1,800,000	\$1,850,000
Total Direct Compensation	\$3,000,000	\$3,100,000



Share Ownership – Ms. Johnston exceeds her share ownership requirement of \$3,000,000.

	Actual Sha	tual Share Ownership at December 31, 2016			Multiple of Base Salary		
		Share Units					
Required Multiple (Group Head)	Directly Held (\$)	Vested (\$)	Subject to Vesting (\$)	Total Ownership (\$)	Directly Held & Vested Compensation	Total Ownership	
6	6,761,080	11,422,872	4,496,902	22,680,854	36.37	45.36	



Bob Dorrance Group Head, Wholesale Banking, TD Bank Group Chairman, CEO & President, TD Securities

Mr. Dorrance is responsible for leading and directing the development and implementation of overall business strategy and objectives for the Wholesale Banking segment and accountable for developing and implementing plans and strategies to achieve its financial objectives, while delivering a superior customer and employee experience.

2016 Performance

Under Mr. Dorrance's leadership, the Wholesale Banking segment delivered adjusted net income of \$920 million, an increase of over 5% from 2015. The increase in earnings was driven by higher origination activity in debt and equity capital markets, higher corporate lending fees and higher fixed income and foreign exchange trading, partially offset by higher provisions for credit loss, and higher non-interest expenses.

Other 2016 business highlights for the Wholesale Banking segment include:

- Increased revenue, reflecting a strengthening franchise in Canada and growth in the U.S.
- Return on Common Equity of 15.5%
- Joint or lead book-runner on multiple notable deals, including:
 - Largest ever bought deal in Canada (TransCanada's Corporation's \$4.2 billion equity underwriting)
 - Largest Canadian initial public offering (IPO) of the year (Aritzia Inc.'s \$460 million IPO)
- Maintained a top-three dealer status in Canada (for the nine-month period ending September 30, 2016);
 - #1 in equity options block trading and equity underwriting
 - #2 in equity block trading and government debt and corporate debt underwriting
 - #3 in Canadian syndicated loans (on a rolling 12-month basis)
- Ranked #1 overall in Thomson Reuters' Analyst Awards for equity research
- Announced acquisition of Albert Fried & Company a New York-based broker-dealer with services and capabilities including self-clearing, securities lending, and a prime brokerage technology platform in its final stages of development

After considering his overall performance, the business performance factor for members of the SET, and the CEO's recommendation, the committee approved final total direct compensation for Mr. Dorrance of \$7,800,000 for 2016. The following table highlights the final total direct compensation awarded to Mr. Dorrance for the past two years.

	2015	2016
Salary	\$ 500,000	\$ 500,000
Cash Incentive	\$2,620,000	\$2,555,000
Performance Share Units	\$3,135,600	\$3,179,150
Stock Options (rounded)	<i>\$1,544,400</i>	<i>\$1,565,850</i>
Equity Incentive	\$4,680,000	\$4,745,000
Total Direct Compensation	\$7,800,000	\$7,800,000



Share Ownership – Mr. Dorrance exceeds his share ownership requirement of \$7,500,000.

	Actual Sh	are Ownership at Decembe	r 31, 2016	Multiple of Base Sa	lary ⁽¹⁾
		Share Units			
Required Multiple ⁽¹⁾	Directly Held (\$)				
1	37,811,525	45,044,659 11,615,415	94,471,598	11.05	12.60

⁽¹⁾ Mr. Dorrance's ownership multiple is stated as a percentage of target total direct compensation, consistent with his ownership requirement.



Mike Pedersen Group Head, U.S. Banking, TD Bank Group President & CEO TD Bank, America's Most Convenient Bank

Mr. Pedersen is responsible for TD's personal and commercial banking activities in the U.S. market and accountable for developing and implementing plans and strategies to achieve financial objectives, while delivering a superior customer and employee experience and proactively managing TD's relationships with U.S. stakeholders.

2016 Performance

As outlined above, Mr. Pedersen is responsible for the majority of businesses that contribute to the bank's U.S. Retail segment results. Excluding the contribution from TD Ameritrade, the bank's U.S. retail segment delivered adjusted earnings of US\$1.9 billion in 2016, an increase of 9% over 2015. The increase was primarily due to higher loan and deposit volumes, positive operating leverage, and the positive impact from an acquisition in the strategic cards portfolio, partially offset by higher provisions for credit loss. Canadian dollar adjusted earnings of \$2.5 billion, an increase of 16% over 2015, benefitted from the strengthening of the U.S. dollar during the year.

Other 2016 business highlights for the U.S. Retail segment include:

- Outperformed peers in loan and deposit growth, as well as household acquisition
- Continued to provide legendary customer service and convenience, winning the J.D. Power U.S. Retail Banking Satisfaction Award for the Florida Region
- Named to DiversityInc.'s Top 50 Companies in the U.S. for diversity for the fourth year in a row
- · Named "Best Big Bank in America" by Money Magazine for the fourth year in a row
- Capital plan submitted to the Board of Governors of the Federal Reserve System as part of the Comprehensive Capital Analysis and Review process was accepted, without objection

After considering his overall performance, the business performance factor for members of the SET, and the CEO's recommendation, the committee approved final total direct compensation for Mr. Pedersen of US\$5,625,000 for 2016. The following table highlights the final total direct compensation awarded to Mr. Pedersen for the past two years.

	2015	2016
Salary	US\$ 500,000	US\$ 500,000
Cash Incentive	US\$1,700,000	US\$1,753,000
Performance Share Units Stock Options (rounded) Equity Incentive	US\$2,800,000 US\$ 500,000 US\$3,300,000	<i>US\$2,859,500</i> <i>US\$ 512,500</i> US\$3,372,000
Total Compensation	US\$5,500,000	US\$5,625,000



Share Ownership – Mr. Pedersen exceeds his share ownership requirement of \$3,978,900⁽¹⁾.

	Actual S	hare Owners	hip at Decemb	per 31, 2016	Multiple of Base	Salary
Required		Share Units		Total		
Multiple (Group Head)	Directly Held (\$)	Vested (\$)(2)	Subject to Vesting (\$)	Ownership (\$)	Directly Held & Vested Compensation	Total Ownership
6	286,257	1,793,776	13,137,269	15,217,302	3.14	22.95

- (1) Mr. Pedersen's ownership requirement is equal to the multiple of his U.S. dollar base salary converted to Canadian dollars. The exchange rate used to convert his U.S. dollar salary was the Bank of Canada's average US/CDN exchange rate for the fiscal year (2016 = 1.3263).
- (2) The value of Mr. Pedersen's vested share units includes a combination of DSUs and VSUs. The value of VSUs included is \$906.681.



Teri Currie Group Head, Canadian Personal Banking, TD Bank Group

Ms. Currie is responsible for the leadership of Canadian Personal Banking, more commonly known as TD Canada Trust, which includes Community Banking and Personal Banking Products as well as Canadian Credit Cards. Ms. Currie is accountable for developing and implementing plans and strategies to achieve market share, profitability and other financial objectives, while delivering superior customer and employee experience.

2016 Performance

Under Ms. Currie's leadership, the Canadian Personal Banking business delivered modest earnings growth despite a challenging environment, including margin compression. The business delivered positive operating leverage through careful expense management and productivity enhancements, while continuing to make investments in delivering legendary customer and employee experiences. Throughout the year, credit quality remained strong and the business continued to operate within the risk appetite.

Other 2016 business highlights for the Canadian Personal Banking include:

- Exceeded return on equity and return on risk weighted assets targets for the year
- Maintained strong Canadian market share in key products:
 - #1 in personal deposit and credit card market share
 - o #2 in real estate secured lending and personal loan market share
- Continued recognition as industry leading in customer service excellence, retaining the #1 spot in "Customer Service Excellence" among the Big 5 Canadian Banks for the 12th consecutive year according to losos

In addition, Ms. Currie is actively involved in the community, serving on the Finance, Audit and Risk Committees of the United Way Toronto and York Region Board of Trustees.

After considering her overall performance, the business performance factor for members of the SET, and the CEO's recommendation, the committee approved final total direct compensation for Ms. Currie of \$3,375,000 for 2016. Ms. Currie's year-over-year compensation reflects an increase in target compensation that was approved by the committee as part of a multi-year approach given her new role as group head of Canadian Personal Banking. The following table highlights the final total direct compensation awarded to Ms. Currie for the past two years.

	2015	2016
Salary	\$ 500,000	\$ 500,000
Cash Incentive	\$ 700,000	\$1,075,000
Performance Share Units Stock Options (rounded)	\$1,206,000 \$ 594,000	\$1,206,000 \$ 594,000
Equity Incentive	\$1,800,000	\$1,800,000
Total Direct Compensation	\$3,000,000	\$3,375,000



Share Ownership – Ms. Currie exceeds her share ownership requirement of \$3,000,000.

	Actual	Multiple of Base	Salary			
		Share	Units			
Required Multiple (Group Head)	Directly Held (\$)	Vested (\$)	Subject to Vesting (\$)	Total Ownership (\$)	Directly Held & Vested Compensation	Total Ownership
6	139,013	2,936,771	4,803,451	7,879,235	6.15	15.76

The following sections of this circular contain the Summary Compensation Table and other tables that provide details on compensation awarded to the NEOs as required by the form set forth by the Canadian Securities Administrators.

SUMMARY COMPENSATION TABLE

The Summary Compensation Table below presents details of the total compensation earned in fiscal 2016. 2015, and 2014 for each of the bank's NEOs.

Name and		Salary	Share-Based alary Awards		n-Based ards ⁽¹⁾	Non-Equity Incentive Plan Compensation ⁽²⁾	Pension Value ⁽³⁾	All Other	Total Compensation
Principal Position	Year	(S)	(S)	(#)	(\$)	(S)	(\$)	(\$)	(S)
Bharat Masrani	2016	1,000,000	4,197,550	157,224	2,067,496	1,685,000	1,313,000	80,908	10,343,954
Group President and Chief Executive Officer, TD Bank Group	2015	1,000,000	4,221,000	186,268	2,079,030	1,700,000	1,314,500	383,692	10,698,223
Executive Officer, 1D Bank Group	2014	750,000	3,270,000	141,668	1,635,019	2,520,000	(958,900)	377,685	7,593,804
Riaz Ahmed ⁽⁵⁾	2016	500,000	1,340,000	50,192	660,025	900,000	200,500	38,447	3,638,972
Group Head, Finance and Chief Financial Officer, TD Bank Group	2015	500,000	1,326,600	58,544	653,439	820,000	110,600	44,852	3,455,491
Officer, 1D Bank Group	2014	500,000	1,320,000	57,188	660,018	820,000	174,900	53,070	3,527,988
Colleen Johnston ⁽⁶⁾	2016	500,000	1,239,500	46,428	610,528	750,000	244,600	9,144	3,353,772
Group Head, Direct Channels, Technology, Marketing, Corporate & Public Affairs,	2015	500,000	1,206,000	53,220	594,015	700,000	182,100	49,479	3,231,594
TD Bank Group	2014	500,000	1,240,000	53,724	620,039	740,000	258,100	77,350	3,435,489
Bob Dorrance	2016	500,000	3,179,150	119,080	1,565,902	2,555,000	N/A	13,749	7,813,801
Group Head, Wholesale Banking, TD Bank Group and Chairman	2015	500,000	3,135,600	138,372	1,544,439	2,620,000	N/A	12,773	7,812,812
CEO & President, TD Securities	2014	500,000	3,200,000	138,636	1,600,026	2,700,000	N/A	43,798	8,043,824
Mike Pedersen ⁽⁷⁾	2016	663,150	3,768,821	51,368	675,489	2,325,004	415,900	69,521	7,917,885
Group Head, U.S. Personal and Commercial	2015	622,611	3,804,360	60,868	679,378	2,116,878	368,400	103,761	7,695,388
Banking, TD Bank Group and President and CEO, TD Bank, America's Most Convenient Bank	2014	545,300	3,245,925	50,276	580,245	1,875,832	373,800	141,839	6,762,941
Teri Currie ⁽⁸⁾	2016	500,000	1,206,000	45,172	594,012	1,075,000	188,100	11,381	3,574,493
Group Head, Canadian Personal Banking,	2015	500,000	1,206,000	53,220	594,015	700,000	95,600	36,930	3,132,545
TD Bank Group	2014	500,000	1,240,000	53,724	620,039	740,000	162,900	37,306	3,300,245

- (1) In 2016, the grant date fair value (compensation value) was greater than the accounting fair value for the stock option awards for Mr. Masrani, Mr. Ahmed, Ms. Johnston, Mr. Dorrance, Mr. Pedersen, and Ms. Currie by \$1,154,024, \$368,409, \$340,782, \$874,047, \$377,041 and \$331,562, respectively.
 - The compensation value and accounting fair value for all stock option awards is determined using a Cox-Ross-Rubinstein (binomial) model. The compensation value for December 2016 awards was 20% of the share price. This is the average compensation value for stock option awards for the five years from December 2011 to December 2016. The accounting fair value for the December 2016 awards was 8.8% using the following inputs: risk free interest rate of 1%; expected life of 6.31 years; volatility of 14.92%; and dividend yield of 3.47%.
- (2) Non-equity incentive plan compensation consists of the annual cash incentive referred to throughout the "Compensation Discussion and Analysis" section of this circular. Executives may elect to defer their annual cash incentive into DSUs. During 2016. Ms. Johnston elected to defer 80% of her cash incentive into DSUs.
- (3) The pension value reported is the "compensatory value" of the changes in the pension obligation during the reporting period, which includes: the value of projected pension earned for additional service during the year, the impact of plan changes (if any) on the accrued obligation, and any difference between actual and estimated earnings used to calculate the actuarial value of the pension obligation. Additional details on the bank's pension plans for NEOs are provided beginning on page 50 of this circular. In 2014 the compensatory change for Mr. Masrani was negative as his pre-CEO benefits became fixed and frozen on October 31, 2014.
- (4) The aggregate value of perquisites is calculated using the incremental cost to the bank for providing the personal benefits to NEOs. The following values reflect the perquisites which exceed 25% of the NEO's total amount reported. For 2016, Mr. Masrani's amount includes \$48,036 in perguisite allowance and related programs, and \$22,007 in tax/financial planning costs; Mr. Ahmed's amount includes \$35,901 in perquisite allowance; Ms. Johnston's amount includes \$10,628 in home security costs, partially offset by a credit from the sale of a bank leased vehicle under the perquisite program; Mr. Dorrance's amount includes \$7,723 in parking fees and \$4,520 in club membership fees; Mr. Pedersen's amount includes \$24,104 in perquisite allowance and related programs, \$20,419 in tax/financial planning costs, and \$23,991 in premiums and applicable taxes; Ms. Currie's amount includes \$9,875 in perquisite allowance and related programs.
- (5) Mr. Ahmed was appointed Group Head, Finance and Chief Financial Officer effective January 2, 2016.
- (6) Ms. Johnston, formerly Chief Financial Officer, TD Bank Group, was appointed Group Head, Direct Channels, Technology, Marketing, and Corporate & Public Affairs effective January 2, 2016.
- (7) Over the three year period reported in the table above, Mr. Pedersen's compensation was awarded in a combination of Canadian and U.S. dollars. Where required, the exchange rate used to convert his U.S. dollar compensation, excluding share-based and option-based awards, was the Bank of Canada's average US/CDN exchange rate for the fiscal year (2016 = 1.3263; 2015 = 1.2452; 2014 = 1.0906). For 2016 and 2015, the exchange rate used to convert share-based and option-based awards into Canadian dollars was the Bank of Canada's US/CDN closing rate on the date the awards were granted (2016 = 1.3180; 2015 = 1.3587), and for 2014, the Reuters US/CDN spot rate (2014 = 1.149).
- (8) Ms. Currie was appointed Group Head, Canadian Personal Banking effective January 2, 2016.

INCENTIVE PLAN AWARDS

Outstanding Option-Based Awards and Share-Based Awards

The following table presents details of all outstanding option-based awards and outstanding unvested sharebased awards at December 31, 2016.

		0	ption-based Awa	rds ⁽¹⁾					Share-base	d Awards ⁽¹⁾⁽²⁾	
Name	Number of Securities Underlying unexercised Options	Option exercise price	Option expiration date	Value of Unexercised in-the- money Options ⁽³⁾	0	alue of Options ercised(4)		ive not ted	Value of Sl awards tha	or Payout hare-based at have not ted ⁽³⁾	Market or Payout Value of Share- based awards tha have Vested and not paid out or distributed(3)(6)
	(#)	(\$)		(\$)		(S)	Min ⁽⁵⁾	Target	Min	Target	(S)
Bharat	140,528	\$36.625	Dec. 13, 2020	4,158,926		85,424					
Masrani	159,208	\$36.635	Dec. 12, 2021	4,710,169							
	131,280	\$40.540	Dec. 13, 2022	3,371,270							
	131,456	\$47.590	Dec. 12, 2023	2,449,025							
	141,668 186,268	\$52.460 \$53.150	Dec. 11, 2024 Dec. 9, 2025	1,949,352 2,434,523							
	157,224	\$65.750	Dec. 12, 2026	73,895							
	137,224	103.730	DCC. 12, 2020	, 5,055			170,837	213,546	11,312,812	14,141,015	17,029,579
Total	1,047,632			\$19,147,160	\$	85,424	170,837	213,546	\$11,312,812	\$14,141,015	\$17,029,579
Riaz	56,392	\$36.625	Dec. 13, 2020	1,668,921							
Ahmed	67,008	\$36.635	Dec. 12, 2021	1,982,432							
	63,912	\$40.540	Dec. 13, 2022	1,641,260							
	56,832	\$47.590	Dec. 12, 2023	1,058,780							
	57,188	\$52.460	Dec. 11, 2024	786,907							
	58,544	\$53.150 \$65.750	Dec. 9, 2025	765,170							
	50,192	\$05.750	Dec. 12, 2026	23,590			58,751	73,438	3,890,467	4,863,083	14,234,545
Total	410,068			\$ 7,927,060	\$	0	58,751	73,438		\$ 4,863,083	\$14,234,545
Colleen	0	\$32.990	Dec. 14, 2019	0	\$2,	,442,846					
Johnston	67,672	\$36.625	Dec. 13, 2020	2,002,753							
	74,448	\$36.635	Dec. 12, 2021	2,202,544							
	66,160	\$40.540	Dec. 13, 2022	1,698,989							
	54,448	\$47.590	Dec. 12, 2023	1,014,366							
	53,724 53,220	\$52.460 \$53.150	Dec. 11, 2024 Dec. 9, 2025	739,242 695,585							
	46,428	\$65.750	Dec. 12, 2026	21,821							
	,	*		,			54,327	67,909	3,597,521	4,496,902	11,422,872
Total	416,100			\$ 8,375,301	\$2,	,442,846	54,327	67,909	\$ 3,597,521	\$ 4,496,902	\$11,422,872
Bob	219,624	\$36.625	Dec. 13, 2020	6,499,772							
Dorrance	177,432	\$36.635	Dec. 12, 2021	5,249,326							
	196,968	\$40.540	Dec. 13, 2022	5,058,138							
	128,944 138,636	\$47.590 \$52.460	Dec. 12, 2023 Dec. 11, 2024	2,402,227 1,907,631							
	138,372	\$53.150	Dec. 11, 2024 Dec. 9, 2025	1,808,522							
	119,080	\$65.750	Dec. 12, 2026	55,968							
							140,325	175,406	9,292,332	11,615,415	45,044,659
Total	1,119,056			\$22,981,584	\$	0	140,325	175,406	\$ 9,292,332	\$11,615,415	\$45,044,659
Mike	105,440	\$32.990	Dec. 14, 2019	3,503,771							
Pedersen	102,688 115,392	\$36.625 \$36.635	Dec. 13, 2020 Dec. 12, 2021	3,039,051 3,413,872							
	103,160	\$40.540	Dec. 12, 2021 Dec. 13, 2022	2,649,149							
	89,256	\$47.590	Dec. 12, 2023	1,662,839							
	50,276	\$52.460	Dec. 11, 2024	691,798							
	60,868	\$53.150	Dec. 9, 2025	795,545							
	51,368	\$65.750	Dec. 12, 2026	24,143			450.744	400 200	40 500 045	42 427 260	4 702 776
Total	670 440			£1E 700 100				198,388	10,509,815	13,137,269	1,793,776
Total	678,448	422.000	Doc 14 2010	\$15,780,168	\$	102.630	126,/17	198,388	\$10,505,615	\$13,137,269	\$ 1,793,776
Teri Currie	2,128 45,712	\$32.990 \$36.625	Dec. 14, 2019 Dec. 13, 2020	70,713 1,352,847	1,	,102,630					
Currie	45,712 59,560	\$36.635	Dec. 13, 2020 Dec. 12, 2021	1,352,847							
	56,064	\$40.540	Dec. 13, 2022	1,439,724							
	53,968	\$47.590	Dec. 12, 2023	1,005,424							
	53,724	\$52.460	Dec. 11, 2024	739,242							
	53,220	\$53.150	Dec. 9, 2025	695,585							
	45,172	\$65.750	Dec. 12, 2026	21,231			53,919	67,399	3,570,530	4,463,162	2,936,771

⁽¹⁾ Outstanding option-based awards and outstanding share-based awards granted prior to January 31, 2014 have been adjusted to reflect the issuance of additional common shares as a result of the bank's January 31, 2014 stock dividend of one common share per each issued and outstanding common share, which had the same effect as a two for one stock split. Option exercise prices have also been adjusted to take into account the impact of new shares issued as a result of the stock dividend.

⁽²⁾ The number of units outstanding and the corresponding value includes the value of dividends granted in the form of additional units.

- (3) Value is based on the December 30, 2016 TSX closing price for a common share of \$66.22.
- (4) Mr. Masrani held 100% of the shares acquired through the exercise of the stock options which were due to expire in
- (5) Represents 80% of the outstanding unvested PSUs, which is the lowest number of units determined by formula under the plan terms. However, the committee may, in its discretion, reduce or cancel outstanding unvested share units.
- (6) Represents vested share-based awards (DSUs and VSUs) which are not paid out, and will remain outstanding until the NEO retires or otherwise leaves the bank.

Value on Vesting or Pay-Out of Incentive Plan Awards

The table below presents details of all awards that vested in the most recently completed calendar year.

	Option-based Awards(1)			Share-based Awards ⁽¹⁾				
Name	Grant Date	Number Vested During the Year (#)	Value Vested During the Year (\$)	Number of Initial Units (#)	Number of Units ± Performance Adjustment ⁽²⁾ (#)	Number of Units Vested During the Year ⁽³⁾ (#)	Value Vested During the Year (\$)	
Bharat Masrani	December 13, 2012 December 12, 2013	131,280	3,348,953	57,840	12,911	77,464	5,069,987	
Riaz Ahmed	December 13, 2012 December 12, 2013	63,912	1,630,395	25,005	5,582	33,489	2,191,857	
Colleen Johnston	December 13, 2012 December 12, 2013	66,160	1,687,742	23,955	5,347	32,082	2,099,763	
Bob Dorrance	December 13, 2012 December 12, 2013	196,968	5,024,654	56,735	12,664	75,984	4,973,122	
Mike Pedersen	December 13, 2012 December 12, 2013	103,160	2,631,612	39,272	8,766	52,597	3,442,451	
Teri Currie	December 13, 2012 December 12, 2013	56,064	1,430,193	23,744	5,300	31,801	2,081,344	

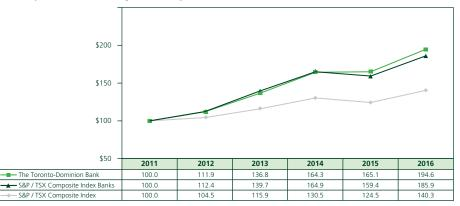
- (1) Option-based awards and share-based awards granted prior to January 31, 2014 have been adjusted to reflect the issuance of additional common shares as a result of the bank's January 31, 2014 stock dividend of one common share per each issued and outstanding common share, which had the same effect as a two for one stock split. Option exercise prices have also been adjusted to take into account the impact of new shares issued as a result of the stock dividend. Vesting options valued at closing price on vesting dates (or previous business day where date falls on weekend).
- (2) The PSUs granted on December 12, 2013 vested and matured on December 12, 2016. Based on the bank's relative threeyear TSR versus the comparator group established at the time the award was granted, the performance factor applied to determine the final number of units paid out to participants at maturity was 120%. For awards maturing in December 2016, this peer comparator group included: Bank of Montreal, Canadian Imperial Bank of Commerce, PNC Financial Services Group Inc., Royal Bank of Canada, The Bank of Nova Scotia, and US Bancorp.
- (3) Number of PSUs vested during the year includes dividend equivalents earned on outstanding units during the three-year deferral period.

BANK PERFORMANCE AND EXECUTIVE COMPENSATION

Five Year TSR Comparison

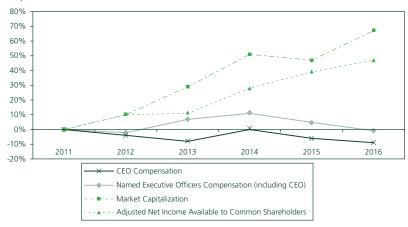
The following graph compares the five year TSR for common shares to the return for the S&P/TSX Composite Index Banks and the S&P/TSX Composite Index.

Cumulative Value of a \$100 Investment Assuming Reinvestment of Dividends (at the price determined by the bank pursuant to the bank's Dividend Reinvestment Plan)



Growth in Compensation Relative to Growth in Adjusted Net Income and Market Capitalization

The following graph illustrates the change in total compensation awarded to (i) the CEO and (ii) the NEOs (including the CEO), compared to the change in adjusted net income available to common shareholders and market capitalization since 2011.



Using 2011 as a baseline, the total compensation awarded to (i) the CEO decreased 9% and (ii) the top five NEOs (including the CEO) decreased 0.9%, compared to growth over the same period in adjusted net income available to common shareholders of 47% and market capitalization of 67%. To provide a consistent basis of comparison over the time period, the figures for all years include the total compensation for only the top five NEOs (in 2012, 2013 and 2014 the bank voluntarily disclosed compensation for a sixth NEO, and for 2016 Ms. Johnston was CFO for only a portion of the year; this additional data has been excluded). For further information on the bank's adjusted earnings, see note 1 on page 29 of this circular.

Cost of Management Ratio

The cost of management ratio expresses the total of all types of compensation awarded to the top five NEOs of the bank as a percentage of the adjusted net income available to common shareholders and of market capitalization.

Year	Total NEO Compensation (\$ millions)	Adjusted Net Income Available to Shareholders ⁽¹⁾ (\$ millions)	Cost of Management Ratio (%)	Market Capitalization (\$ millions) ⁽²⁾	Cost of Management Ratio (%)
2016	33.29	9,036	0.37	113,028	0.03
2015	35.24	8,543	0.41	99,584	0.04
2014	37.27	7,877	0.47	102,322	0.04

- (1) For further information on the bank's adjusted results, see note 1 on pages 29 and 35 of this circular.
- (2) Market capitalization as at October 31 of each year.

Notes to the Pay for Performance Indexed at 2011 graph and the Cost of Management Ratio

Total compensation for the top five NEOs includes fiscal base salary, annual incentive award, share based awards, option awards, pension value and all other compensation for the executive officers named in the circular for the years indicated.

ADDITIONAL DISCLOSURE

All individuals who may have a material impact on the risk of the bank have been identified and, under bank policy, have a minimum 40% of variable compensation awarded as equity that vests after a minimum of three years.

The bank is committed to providing detailed disclosure to enable shareholders to evaluate the bank's compensation plans, policies, and practices. This section of the circular provides additional information required by regulators or recommended under disclosure best practices. Included are details on material risk takers, including additional summary compensation information required by the FSB, and additional information on pension plans, termination and change of control benefits, and stock options.

MATERIAL RISK TAKERS

Under FSB Guidelines, senior executives and groups of executives, as well as other employees whose actions could have a material impact on the risk exposure of the bank should have a significant portion of variable compensation deferred over a period of years. The purpose of the deferral is to make sure that these individuals are incented in a manner that is consistent with the long-term performance and sustainability of the bank.

To align with the FSB Guidelines described above, the human resources and risk management teams collaborated to identify individuals across the bank who have the authority to impact the risk exposure of the bank in a material way. As a starting point, management determined that all senior executives of the bank titled senior vice president and above would be considered material risk takers. In addition, the bank considered all other individuals who, in the normal course of their daily accountabilities (and operating within the bank's Code), can make decisions which impact the risk exposure of the bank in excess of \$50 million.

ADDITIONAL SUMMARY COMPENSATION INFORMATION

In 2011, the Basel Committee on Banking Supervision published Pillar 3 Disclosure Requirements for Remuneration. In addition to detailed descriptions of governance and key features of the bank's approach to executive compensation, additional quantitative information is required for senior management and material risk takers.

For the purposes of the tables below, senior management has been identified as the NEOs listed in the bank's management proxy circular in each of the years indicated, and material risk takers are the individuals identified through the process described above (excluding the NEOs). There were 193 material risk takers identified in 2016 and 196 identified in 2015, in each case excluding the NEOs.

2016 Compensation Awards

The following table summarizes the value of compensation awarded to material risk takers in respect of 2015 and 2016. The value of equity compensation (share units and stock options) awarded is reported based on the expected value of the award on the date of grant.

	20	15	2016		
(\$ millions)	Senior Management	Material Risk Takers	Senior Management	Material Risk Takers	
Fixed Compensation Salary(1)	3.1	55.8	3.7	59.5	
Variable Compensation Awards Cash Incentive (non-deferred) Share Units (deferred) Stock Options (deferred) Other Deferred Incentive ⁽²⁾	8.8 14.6 6.0 0.0	106.0 97.4 21.2 4.3	9.3 14.9 6.2 0.0	100.5 97.6 20.1 3.2	
Other Guaranteed Awards ⁽³⁾ Sign on Awards ⁽⁴⁾ Severance Paid ⁽⁵⁾⁽⁶⁾	0.0 0.0 —	2.4 10.9 —	0.0 0.0 0.0	1.2 6.3 10.1	

- (1) Salary is the annual salary as at October 31.
- (2) Includes a deferred cash plan introduced for certain U.K. participants to align compensation structure with U.K. regulatory requirements and deferred incentive plans for certain wealth management participants.
- (3) Two individuals identified as material risk takers received a guaranteed award in 2016 versus one in 2015. These individuals were new hires, and, consistent with bank policy, the guarantee was in respect of the first year of hire only. Guaranteed awards include any portion of the target total direct compensation that was guaranteed during the year.
- (4) Seven individuals identified as material risk takers received sign-on awards in 2016 and 2015. Sign-on awards include any one-time compensation agreed to when an employee joined the bank.
- (5) Ten individuals identified as material risk takers received severance payments in 2016, of which the single highest severance amount paid was \$2.4 million.
- (6) In prior years, including 2015, the bank provided information directly to OSFI regarding severance payments made to material risk takers. The disclosures to OSFI included details regarding the number of material risk takers who received severance payments, the aggregate amount of the severance payments, and the highest single severance payment made.

Deferred Compensation

The following table summarizes the value of vested and unvested deferred compensation outstanding as at December 31 as well as the value of deferred compensation paid during the calendar year.

	201	5 (1)	2016(1)		
(\$ millions)	Senior Management	Material Risk Takers	Senior Management	Material Risk Takers	
Unvested					
Share Units	41.6	346.4	53.4	382.8	
Stock Options ⁽²⁾	12.9	39.4	23.8	69.8	
Other Deferred Incentive(3)	0.0	13.3	0.0	11.3	
Vested					
Share Units	67.0	141.5	92.5	171.0	
Stock Options ⁽²⁾	22.5	61.8	57.5	102.9	
Other Deferred Incentive(3)	0.0	0.0	0.0	0.0	
Paid during calendar year					
Share Units	15.9	119.8	19.9	159.4	
Stock Options ⁽²⁾	28.6	25.2	3.6	17.2	
Other Deferred Incentive(3)	0.0	7.1	0.0	7.3	

- (1) Based on the TSX closing price of a common share on December 30, 2016 of \$66.22 and US\$49.34, and on December 31, 2015 of \$54.24.
- (2) Stock Options paid out in U.S. Dollars were converted using the Bank of Canada exchange rate of 1.3427 for December 30, 2016. Employment Benefit reflects Stock Options exercised and settled in 2016.
- (3) Includes a deferred cash plan introduced for certain U.K. participants to align compensation structure with U.K. regulatory requirements and deferred incentive plans for certain wealth management participants.

100% of the vested and unvested awards listed in the above table are subject to either implicit adjustments (e.g., fluctuations in the stock price or changes in the PSU multiplier) and/or explicit adjustments (e.g., reduction, claw back, or forfeiture of awards).

Adjustments to Deferred Compensation

The bank's equity share unit plans include the ability for the committee to reduce the value of deferred compensation in certain circumstances, including for non-compliance with the bank's risk appetite. To support this potential reduction, at year-end the CRO completes a look back analysis of performance over the past three years to determine if there were any material risk events that occurred that warranted such a reduction. The conclusions of this review are discussed at the joint session of the board's risk and human resources committees. Following the 2016 review, no such adjustments were made.

RETIREMENT PLAN BENEFITS

- Mr. Masrani, Ms. Johnston, Mr. Pedersen, Mr. Ahmed, and Ms. Currie participate in a supplemental executive retirement plan called the Executive Benefit Plan, which provides for a defined benefit pension of two percent of eligible earnings for each year of credited service, inclusive of deemed or actual benefits under government pensions and bank retirement plans. Caps are applied to years of credited service and eligible earnings, based on the executive's level. Receipt of the executive pension is dependent on compliance with conduct provisions.
- Mr. Masrani will earn a flat annual pension accrual of \$110,000 per year for each year of service as CEO, and his total annual pension from all bank sources, inclusive of his deemed government pensions, is capped at \$1.35 million. The NEOs participate in different bank retirement plans, with the exception of Mr. Dorrance who does not participate in any bank retirement plans. The following section describes the retirement plans in which one or more of the NEOs continue to participate. In addition, there are several plans in which the NEOs accrued benefits but no longer actively participate, including the TD Securities U.K. Group Personal Pension Plan, the TD Banknorth Supplemental Plan, the TD Banknorth Pension Plan, TD Bank 401(k) Retirement Plan, and the Canada Trust Money Purchase Plan.

Executive Benefit Plan

The bank offers each of its NEOs, other than Mr. Dorrance, an unfunded executive benefit plan that includes a portion of the executives' incentive compensation. The plan is closed to new members; new executives participate in another plan. Executives who participate in this plan must comply with conduct provisions to receive full payment. This plan determines the total pension payable from all TD retirement plans in which the executive previously and currently participates. The portion not paid from a registered/qualified plan is paid as a supplemental benefit. The executives' total bank pension is determined based on the following plan provisions:

Participating NEOs	Mr. Masrani (under amended terms, explained below under the section entitled "Pension Arrangements for Mr. Masrani"), Ms. Johnston, Mr. Pedersen, Mr. Ahmed, and Ms. Currie.
Pension Formula	The greater of the benefit determined as 2% of final average earnings multiplied by years of service from date of hire (maximum of 30 or 35 years, as applicable) is the executive's total pension available from all plans, inclusive of pensions payable under the other TD plans in which the executive has been eligible to participate and government pension plans (e.g., Canada/Quebec Pension Plan). The total pension is reduced if the executive does not have the same years of service in the bank's registered pension plans. For each year of credited service after November 1, 2015, annual pension benefits are reduced by an amount deemed by the bank to adjust for the fact that executives cannot contribute in excess of registered pension plan limits. This reduction creates greater alignment of cost-sharing between employee and executive plans. The deemed accrual adjustment became effective for Mr. Masrani on November 1, 2014, one year before this accrual reduction became effective for other senior executives. Mr. Masrani's total annual pension from all bank sources, inclusive of his deemed government pensions, is capped at \$1.35 million.
Final Average Earnings	The average of the best consecutive five years of pensionable earnings, in the 10 years prior to retirement, where pensionable earnings are capped, as follows: • salary frozen at October 31, 2010, plus annual incentive to a maximum of 120% of actual salary for service prior to October 31, 2015 and salary at October 31, 2015 for service thereafter (maximum of 30 years in total); or • pensionable earnings (salary, plus incentive to a maximum of 120% of salary) frozen at October 31, 2012 (maximum of 35 years). • actual cash incentives are used to calculate pensionable earnings before October 31, 2015 and target cash incentives for service after that date.
Retirement Age	63

Vesting Requirements	Five years of Executive Benefit Plan participation.
Reduction for Early Pension Commencement	The portion of the executive's pension provided by the Executive Benefit Plan is reduced on an actuarially equivalent basis if payments commence before age 62.
Form of Pension	The portion of the executive's pension provided by the Executive Benefit Plan is paid for the life of the executive with 50% of the pension amount continuing to the surviving spouse after death. Other optional forms of payment are available on an actuarially equivalent basis.
Other Considerations	The Executive Benefit Plan is subject to conduct provisions and accrued benefits may be forfeited if violated. The conduct provisions include restrictions against certain post-employment conduct, including but not limited to the dissemination of confidential information or working on behalf of a competitor.

Pension Fund Society

The bank offers a registered defined benefit pension plan to Canadian employees to assist them in providing for their retirement. The NEOs, with the exception of Mr. Dorrance, participate in the Pension Fund Society which was closed to new members on January 30, 2009. The pension payable is part of the total pension the executive will receive from the bank and is determined based on the following plan provisions

Participating NEOs	Mr. Masrani, Ms. Johnston, Mr. Pedersen ⁽¹⁾ , Mr. Ahmed, and Ms. Currie.			
Pension Formula	1.4% of final average earnings up to the average government limit plus 2% of final average earnings above the average government limit multiplied by years of plan membership (maximum of 35 years).			
Final Average Earnings	he average of the best consecutive five years of salary in the last 10 years prior to stirement.			
Average Government Limit	The average of the last five years' maximum pensionable earnings for the Canada/ Quebec Pension Plan prior to retirement.			
Member Contributions	3.85% of salary up to the government limit plus 5.5% of salary above the government limit, up to the applicable <i>Income Tax Act</i> (Canada) maximum of \$18,787, in 2016. All NEOs who are active participants in the plan make contributions at the maximum level.			
Retirement Age	63			
Reduction for Early Pension Commencement	Pension is reduced according to a formula based on the number of years and months the pension commences before his or her 62nd birthday. The reduction is 0.33% per month for the first four years, plus 0.45% per month for the next three years, plus 0.60% per month for each additional month.			
Form of Pension	Pensions are paid for the life of the member with 50% of the pension amount continuing to the surviving spouse after the retiree's death. Other optional forms of payment are available on an actuarially equivalent basis.			
Limit on Pension	The annual pension is limited to the maximum set out by the <i>Income Tax Act</i> (Canada). For 2016, the maximum pension is \$2,890 per year of membership.			

⁽¹⁾ Mr. Pedersen continues to participate in the Pension Fund Society, and is not eligible to participate in the TD Bank 401(k) Retirement Plan during his assignment to the United States, in accordance with the bank's current assignment policy.

PENSION ARRANGEMENTS FOR MR. MASRANI

Mr. Masrani's pre-CEO benefits under the Executive Benefit Plan became fixed and frozen on October 31. 2014, with offsets for government pensions and registered plan pensions to be determined upon retirement. While CEO, Mr. Masrani will continue participation under the Executive Benefit Plan with amended provisions to reflect his service as CEO. For each year of service as CEO, Mr. Masrani will earn a flat annual pension accrual of \$110,000 per year. Mr. Masrani's CEO pension accrual is inclusive of benefits under the Pension Fund Society, the government's Canada Pension Plan and is subject to a deemed accrual adjustment intended to recognize that Mr. Masrani cannot contribute in excess of registered plan limits. The deemed accrual adjustment became effective for Mr. Masrani on November 1, 2014, one year in advance of the date this accrual reduction became effective for other senior executives. Mr. Masrani's total annual pension from all bank sources, inclusive of his deemed government pensions, is capped at \$1.35 million.

ACCRUED NEO PENSION OBLIGATION

The following table shows years of service, estimated pension amounts and changes in the accrued pension obligation for the NEOs from October 31, 2015 to October 31, 2016.

	Years of Credited Annual (Pension) Accrued Service Benefit Payable Obligation		Accrued Obligation at	2016	Accrued Obligation at				
Name	October 31, 2016 ⁽¹⁾	At Age 65	October 31, 2016	At Age 65 ⁽²⁾	October 31, 2015 ⁽³⁾⁽⁴⁾	Compensatory Change ⁽⁵⁾	Compensatory Change ⁽⁶⁾	October 31, 2016 ⁽³⁾⁽⁴⁾	
Bharat Masrani ⁽⁷⁾	30	34	\$867,700	\$1,295,300	\$10,036,300	\$1,313,000	\$2,515,000	\$13,864,300	
Riaz Ahmed	20	31	\$413,300	\$ 624,000	\$ 4,028,500	\$ 200,500	\$ 896,600	\$ 5,125,600	
Colleen Johnston ⁽⁸⁾	28	34	\$552,800	\$ 675,900	\$ 6,536,800	\$ 244,600	\$1,294,600	\$ 8,076,000	
Mike Pedersen ⁽⁹⁾	15	27	\$307,200	\$ 517,100	\$ 2,964,100	\$ 415,900	\$ 704,100	\$ 4,084,100	
Teri Currie ⁽¹⁰⁾	16	29	\$339,300	\$ 589,000	\$ 3,048,500	\$ 188,100	\$ 791,700	\$ 4,028,300	

- (1) Represents credited service (rounded to the nearest whole year) for the NEO's executive plan, which provides the majority of the pension benefit. Credited service (rounded to the nearest whole year) for the Pension Fund Society is 13 years for Ms. Johnston, 12 years for Ms. Currie, 10 years for Mr. Masrani, 14 years for Mr. Ahmed, and 9 years for Mr. Pedersen. Mr. Masrani's credited service (rounded to the nearest whole year) for the TD Banknorth qualified plan is 2 years.
- (2) The estimated pension amounts at age 65 are calculated assuming current salary and incentive compensation payments continue unchanged until retirement and with service projected to age 65. Government benefits are excluded. Both accrued and projected benefits are inclusive of any applicable deemed accrual adjustments that apply to the NEOs.
- (3) All pension values include the cost of amounts payable from all bank plans in which the NEO previously and currently
- (4) Values were determined using the same valuation method and actuarial assumptions used for determining the pension obligations and pension expense disclosed in Note 25 of the bank's audited consolidated financial statements for the year ended October 31, 2016.
- (5) Compensatory value includes the value of the projected pension accrued for service during the reporting period (service cost), the impact on the accrued obligation of plan changes (if any) and any difference between actual and estimated
- (6) Non-compensatory changes in the obligation include amounts attributable to interest accruing on the beginning of year obligation, changes in the actuarial assumptions and other experience gains and losses. There was a significant decrease in the discount rate during the reporting period, which increased the obligation.
- (7) Mr. Masrani's accrued pension is inclusive of pension benefits from all bank retirement plans for his Canadian, U.K. and U.S. service. His U.K. pension benefit has been converted to Canadian dollars using the Bank of Canada's exchange rate at October 31, 2014 (C\$1.8038 = £1.00), and his U.S. pension benefit has been converted into Canadian dollars using the Bank of Canada's exchange rate at October 31, 2014 (C\$1.1271 = US\$1.00). Mr. Masrani became subject to a deemed accrual adjustment on November 1, 2014, one year before this accrual reduction became effective for other senior executives.
- (8) Ms. Johnston was granted, as a term of her employment, an additional five years of service, plus two years of service for each of her first 10 years of service, for the purpose of determining the portion of her pension provided by the Executive Benefit Plan. Actual years of service apply for Ms. Johnston's benefit under the Pension Fund Society. This exception to policy was granted to provide Ms. Johnston with a competitive pension at retirement age, which would not have otherwise been possible given her years of experience prior to being recruited to the bank.
- (9) Mr. Pedersen, subject to future vesting requirements, is eligible to receive an additional eight years of service, for the purpose of determining the portion of his pension provided by the Executive Benefit Plan. He received two years of service for each year of service from 2011 to 2013, which vested on January 1, 2014, and is eligible to receive two years of service for each year of service from 2014 to 2018, with vesting to occur on January 1, 2019. Actual years of service apply for Mr. Pedersen's benefit under the Pension Fund Society. This exception to policy was granted to provide Mr. Pedersen with a competitive pension at retirement age which would not have otherwise been possible given his years of experience prior to being recruited to the bank.
- (10) Ms. Currie was granted, as a term of her employment, an additional four years of service for the purpose of determining the portion of her pension provided by the Executive Benefit Plan. Actual years of service apply for Ms. Currie's benefit under the Pension Fund Society. This exception to policy was granted to provide Ms. Currie with a competitive pension at retirement age, which would not have otherwise been possible given her years of experience prior to being recruited to the bank.

TERMINATION AND CHANGE OF CONTROL BENEFITS

Calculation of Termination Benefits

The actual amounts that a NEO would receive upon termination of employment can only be determined at the time he or she leaves the bank. There are many factors affecting the nature and the amount of any benefits provided and, as a result, actual amounts may be higher or lower than what is reported. Factors that could affect the reported amounts include the timing during the year of termination, share price and the NEO's age and years of service. For purposes of illustration, the following assumptions have been made when calculating the termination benefit and bank policies or practices in place at the time of termination for each NEO:

- termination date of December 31, 2016;
- the December 30, 2016 TSX closing price for a common share of \$66.22; and
- pension benefits have been calculated using the fiscal year-end date of October 31, 2016.

The amounts stated below are the incremental values of such benefits that the NEO could be entitled to for each of the termination scenarios. Negative values reflect a reduction of annual pension payable and equity forfeiture

(C\$ millions) Event	Resignation	Retirement	Termination without Cause(1)	Termination with Cause	Change in Control(1)(2)
Bharat Masrani					
Deferred compensation (equity)	0.0	21.0	0.0	(18.8)	0.0
Annual pension payable	0.0	0.0	0.0	(0.7)	0.0
Severance	0.0	0.0	6.0	0.0	6.0
Total	0.0	21.0	6.0	(19.5)	6.0
Riaz Ahmed					
Deferred compensation (equity)	0.0	0.0	3.3	(5.3)	7.8
Annual pension payable	0.0	0.0	0.0	(0.4)	0.0
Severance	0.0	0.0	2.7	0.0	2.7
Total	0.0	0.0	6.0	(5.7)	10.5
Colleen Johnston					
Deferred compensation (equity)	0.0	7.0	0.0	(5.9)	0.0
Annual pension payable	0.0	0.0	0.0	(0.5)	0.0
Severance ⁽³⁾	0.0	0.0	2.5	0.0	2.5
Total	0.0	7.0	2.5	(6.4)	2.5
Bob Dorrance					
Deferred compensation (equity)	0.0	17.8	0.0	(16.8)	0.0
Annual pension payable	N/A	N/A	N/A	N/A	N/A
Severance	0.0	0.0	6.3	0.0	6.3
Total	0.0	17.8	6.3	(16.8)	6.3
Mike Pedersen					
Deferred compensation (equity)	0.0	Eligible for	6.4	(13.5)	16.3
Annual pension payable	0.0	Retirement	0.0	(0.3)	0.0
Severance	0.0	in 2017	6.0	0.0	6.0
Total	0.0	111 2017	12.4	(13.8)	22.3
Teri Currie					
Deferred compensation (equity)	0.0	7.3	0.0	(4.6)	0.3
Annual pension payable	0.0	0.0	0.0	(0.3)	0.0
Severance	0.0	0.0	2.7	0.0	2.7
Total	0.0	7.3	2.7	(4.9)	3.0

- Incremental value of deferred compensation is in addition to any amounts reported under the retirement column, as individuals who (in this scenario) are retirement eligible at the time of termination are entitled to be considered retired for purposes of the deferred compensation plans.
- (2) In the event of termination without cause within the vesting period that occurs within 24-months of a change in control of the Bank, an executive will be entitled to the incremental values indicated, subject to compliance with the conduct provisions
- (3) Executives at the bank do not typically have employment agreements that provide for specific payments in the event employment is terminated without cause. The exception is Ms. Johnston, whose employment agreement provides for a severance payment consisting of 24 months of base salary and annual incentive, with the annual incentive determined using an average of the previous three year actual annual incentive received. Severance payments for other executives above are estimates only.

The following table provides an overview of the treatment of the different elements of compensation under each of the termination scenarios.

Event	Resignation	Retirement	Termination without Cause	Termination with Cause	Change in Control
Salary	Salary ceases	Salary ceases	Salary ceases	Salary ceases	Salary ceases
Incentive Compensation	Forfeited	Eligible for a pro-rated cash incentive based on time worked during the year. Must work for the full fiscal year to be eligible for an equity award	Eligible for a pro-rated cash incentive based on time worked during the year. Must work for the full fiscal year to be eligible for an equity award	Forfeited	Eligible for a pro-rated cash incentive based on time worked during the year. Must work for the full fiscal year to be eligible for an equity award
Share Units (RSUs or PSUs)	Forfeited	Mature in normal course subject to compliance with conduct provisions and other plan terms	Entitled to a pro-rata share based on the number of full 12 month periods since the award date. Units mature in normal course subject to compliance with conduct provisions and other plan terms	Forfeited	Continue to vest and are paid out at the original maturity date
Stock Options	Vested stock options can be exercised within 30 days	Options remain outstanding and vest in accordance with their terms. Options expire on the earlier of the original expiry date and five years from the date of retirement	Vested stock options and those that vest within 90 days may be exercised within 90 days. A pro-rata share (based on the number of full 12 month periods since the award date) of unvested options will vest in normal course and be exercisable for 90 days following after the vesting date	Forfeited	All stock options vest immediately upon termination and remain exercisable for 90 days following termination
DSUs	Redeemable upon resignation	Redeemable upon retirement	Redeemable upon termination	Redeemable upon termination	Redeemable upon termination
VSUs	Forfeited if resignation occurs within vesting period. If resignation occurs after vesting period, VSUs will be redeemable upon resignation	Forfeited if retirement occurs within vesting period. If retirement occurs after vesting period, VSUs will be redeemable upon retirement	Entitled to a pro-rata share based on the number of full 12-month periods since the award date, subject to compliance with conduct provisions. If termination occurs after vesting period, VSUs will be redeemable upon termination	Forfeited	All unvested VSUs vest immediately, and are redeemable upon termination
Pension	Entitled to accrued pension. Executive supplemental pension is subject to conduct provisions	Entitled to accrued pension. Executive supplemental pension is subject to conduct provisions	Entitled to accrued pension. Executive supplemental pension is subject to conduct provisions	Entitled to accrued pension from registered plans. Executive supplemental pension is forfeited	Entitled to accrued pension. Executive supplemental pension is subject to conduct provisions

A 'change of control' occurs when (i) outstanding voting shares of the bank represent less than 50% of the combined voting power of the new entity, (ii) there is, or is expected to be, a change of 50% or more of the directors of the bank, or (iii) the board considers that there are other circumstances where it is appropriate to apply the change of control provision. In addition, under the bank's deferred compensation plans, change of control provisions are applicable only if the executive is terminated within two years following the change of control, subject to compliance with the conduct provisions.

Conduct Provisions Resulting in Forfeiture

Except for DSUs, entitlement to equity awards in all cases is subject to compliance with the conduct provisions and all other plan terms. Conduct resulting in reduction and/or forfeiture of executive portion of pension and equity includes:

· conduct constituting cause for discipline or dismissal;

- solicitation of customers/employees:
- disclosure of confidential information:
- competition with the bank (does not apply to restricted, performance and vesting share units in a termination without cause scenario):
- failure to sign a participation agreement; and
- failure to certify compliance with conduct provisions.

STOCK OPTIONS

The following section includes prescribed disclosure under Form 51-102F5 — Information Circular and Section 613 (Security Based Compensation Arrangements) of the TSX Company Manuals.

Stock options are governed by the 2000 Stock Incentive Plan, which was originally approved by shareholders at the bank's 2000 annual meeting. Under the 2000 Stock Incentive Plan, stock appreciation rights and other stock-based awards (such as restricted shares) may also be awarded. However, to date, only stock options have been issued under this plan. There were also a number of stock option plans assumed as a result of the 2008 Commerce Bancorp, Inc. acquisition, (collectively referred to below as 'legacy plans'). All outstanding Commerce Bancorp stock options, were converted into bank stock options by adjusting both the exercise price and number of options as specified in the merger agreement. As a result, a bank common share will be issued upon the exercise of an outstanding option under the legacy plans. The terms and conditions of the legacy plans will remain in place until all issued and outstanding options are exercised or expire (no option exceeded a 10 year term) and no further grants of stock options will be made under these plans. Participation in the legacy plans extended to middle management and in some cases outside directors of the acquired companies. The information below applies to awards under the bank's 2000 Stock Incentive Plan, unless stated otherwise.

Securities Authorized for Issuance Under the Stock Option Plans

The following table shows, as of January 26, 2017, aggregate information for the bank's stock option plans and the legacy plans which are the only compensation plans under which equity securities of the bank are authorized for issuance from treasury.

The maximum percentage of common shares reserved for issuance to insiders when they exercise stock options may not exceed 10% of the common shares issued and outstanding, and the maximum percentage of common shares reserved for issuance to any one person upon the exercise of stock options may not exceed 5% of the common shares issued and outstanding.

	Securities to be issued upon exercise of outstanding stock options (a)		Weighted- average exercise price of outstanding options (b)	Number of securities remaining available for future issuance (excluding securities reflected in column (a)) (c)		Total stock options outstanding and available for grant (a) + (c)	
Equity Compensation Plans	% of common shares outstanding	Number		% of common shares outstanding	Number	% of common shares outstanding	Number
2000 Stock Incentive Plan	0.84	15,574,408	\$47.36	1.06	19,706,425	1.90	35,280,833
Commerce Bancorp legacy Stock Option Plans ⁽¹⁾	0.04	832,479	US\$32.30	_		0.04	832,479
Overall	0.88	16,406,887	\$47.099	1.06	19,706,425	1.94	36,113,312

(1) Information in the "Commerce Bancorp legacy Stock Option Plans" row has been aggregated for the three Commerce Bancorp legacy plans under which common shares are issuable on a basis consistent with TD's acquisition of the shares of Commerce Bancorp, Inc. All legacy plans received shareholder approval on inception. The bank assumed the legacy plans pursuant to an exemption from shareholder approval under the TSX Company Manual. The TD Banknorth Inc. legacy stock option plans and The South Financial Group, Inc. legacy stock option plans were closed in 2016. The exchange rate used to convert the weighted average exercise price to Canadian dollars was the Bank of Canada exchange rate on January 26, 2017. (C\$1.3098 = US\$1.00).

Plan Features

Currently, bank executives at the senior vice president level and above are eligible to participate in the stock option plan. Details on the term and vesting schedule of stock options are set out in the table describing deferred compensation plans on pages 32 and 33. The term of outstanding stock options under all plans do not exceed 10 years. The following table provides more details on the features of the stock option plans.

Exercise price	The exercise price is equal to the closing price of the bank's common shares on the TSX on the trading day immediately before the date the stock options are granted. Under the legacy plans the exercise price was set at no lower than either the fair market value (or a mean average sale price), or the closing price, of the underlying security on the day of the grant. The bank does not back date stock options.
Stock Appreciation Rights	Upon exercise of a stock appreciation right the holder receives a cash payment equal to the fair market value. This is the difference between the average of daily high and low board lot TSX trading prices of common shares on the exercise date and the stock appreciation right exercise price (being no less than the fair market value on the trading day before the grant). Stock appreciation rights can also be granted with a stock option, in which case, upon exercise the stock option is surrendered and the holder receives a cash payment equal to the difference between the fair market value on the exercise date and the stock option exercise price. Although the 2000 plan allows for the granting of stock appreciation rights, the bank has not granted any to date.
Transfer / Assignment of Stock Options	Stock options may be transferred by will and laws of succession. With the consent of the plan administrator and where permitted by law, stock options may be assigned to a spouse, or the participant's or spouse's personal holding corporation, trustee, custodian, administrator, RRSP, or RRIF. Most legacy plans only permit the transfer of stock options by will and laws of succession; however, in some plans, an award may be transferred with committee consent and where permitted by law, or where required by domestic order.
Circumstances under which an individual is no longer entitled to participate	 The information detailed below excludes any reference to one of the legacy plans designed for outside directors as under that plan outstanding stock options continue under normal plan terms in all termination scenarios. Termination for Cause — Stock options are forfeited. Generally, this also applies to the legacy plans. In some of the legacy plans however, the stock options are not immediately forfeited but do expire early (no later than three years after termination for cause). Termination without Cause — Stock options expire early. Vested stock options can be exercised within 90 days of termination, after which time they are forfeited. A pro-rata share of unvested options will vest in normal course and be exercisable for 90 days after the vesting date, after which time they are forfeited. Generally, stock options under the legacy plans vested as of the date of termination may be exercised within 60 days to three years from the date of termination (depending on the plan). Retirement — Stock options will continue with normal vesting, but may expire earlier depending on the circumstances. All outstanding stock options under the legacy plans that continue following retirement may expire early (depending on the plan). Resignation — Vested stock options can be exercised within 30 days, after which time they are forfeited. Unvested stock options are forfeited immediately. Under the legacy plans, where stock options are not forfeited, generally stock options may be exercised within 60 days to three years from the date of resignation (depending on the plan). Death or Disability — All stock options vest immediately and the exercise period may be reduced, depending on the circumstances, but stock options cannot be exercised after three years following the event. For the legacy plans, the exercise period may vary from three months to up to three years. Other Circumstances — The plan administrator may extend an early expiry date in limited circumstances.

Plan Amendments

Under the specific amendment procedure approved by shareholders at the 2007 annual meeting and amended at the 2011 annual meeting, shareholder approval is required for the following:

- (i) an increase in the number of shares reserved under the plan;
- (ii) a reduction in the exercise price of an outstanding award or cancellation and reissuance of an award under different terms which in effect results in a reduction in the exercise price of the award;
- (iii) an extension of the original stock option expiry date;
- (iv) re-introduction of non-employee directors as being eligible for new award grants under the plans;
- a change that would have the effect of allowing a transfer of an award other than for normal estate planning/settlement purposes;
- (vi) any amendment to remove or to exceed the insider participation limit set forth in the "Award Grant Limitations" section of the Plan; and
- (vii) any amendment to the amendment provisions set forth in section 14 of the Plan.

Approval is required in each case, except where the amendment results from any adjustment made under the anti-dilution or conditional expiry date provisions in the plans. Beyond these material plan amendments, the board of directors may make changes to the plans (such as for administrative matters, of a drafting or clarifying nature, or to address regulatory and other developments). In setting and amending the terms of the bank's stock option plans, the HRC reviews and recommends the terms and conditions of any new plan or any change in the terms and conditions of any existing plan to the board of directors for approval.

Financial Assistance to Participants

Until the end of 2009, the bank offered all Canadian employees an employee banking benefit that could be used to purchase shares under the plans and to achieve share ownership requirements. The bank no longer offers these loans. Loans approved up to December 31, 2009 were in the form of a demand loan for the purchase of common shares, capped at the employee's base salary up to a maximum of \$250,000, with an interest rate equivalent to the dividend yield on common shares set quarterly, in advance, with a 10 year term and amortization. There are no such loans to NEOs to purchase shares under the plans. Otherwise, any loans to purchase shares or facilitate the exercise of stock options were made on market terms and conditions. No financial assistance is available for the exercise of stock options under the legacy plans.

Guidelines on Stock Option Overhang and Burn Rate

The following table summarizes the total number of stock options granted to eligible executives during each of the last eight calendar years.

Year ⁽¹⁾	# of Stock Options Granted	# of Participants
2016	1,991,960	149
2015	2,471,912	150
2014	2,609,172	160
2013	2,594,240	150
2012	3,334,566	159
2011	3,843,992	164
2010	3,461,224	143
2009	4,727,976	135

⁽¹⁾ The number of options granted prior to January 31, 2014 have been adjusted to reflect the issuance of additional common shares as a result of the bank's January 31, 2014 stock dividend of one common share per each issued and outstanding common share, which had the same effect as a two for one stock split.

As of December 31, 2016, the bank's performance against the maximum guidelines set for overhang and burn rate are as follows (including Commerce Bancorp converted options):

Rate	Description	Guideline	2016	2015	2014	2013	2012
Overhang	Overhang is defined as all stock options available for issue and stock options outstanding, divided by the number of total shares outstanding	7.5% or less of the number of shares outstanding	1.97%	2.11%	2.42%	2.70%	3.12%
Burn Rate	Burn rate is defined as the total number of stock options issued in a year, divided by the number of total shares outstanding	Less than 1% of the number of shares outstanding	0.11%	0.13%	0.14%	0.14%	0.18%

As a result of the Commerce Bancorp acquisition, 19.6 million Commerce Bancorp stock options were converted into 10.8 million bank stock options using the exchange ratio set out in the merger agreement. As per the merger agreement, all outstanding Commerce Bancorp options became vested upon the closing of the acquisition. The fair value of the converted options that were vested was \$263 million on the conversion date, which was recorded in contributed surplus and was part of the acquisition consideration.

SHAREHOLDER PROPOSALS

The following seven proposals have been made by holders of common shares of the bank for consideration at the meeting. The board of directors opposes these proposals for the reasons set out after each of them.

Proposals A to C were submitted by Mouvement d'éducation et de défense des actionnaires (MÉDAC) of 82 Sherbrooke Street West, Montreal, Quebec H2X 1X3. These proposals were submitted in French and translated into English by the bank.

Proposals D to G were submitted by Mr. Lowell R. Weir of 4 Armoyan Court, Bedford, Nova Scotia B4A 3L5, with the support of a family member.

Proposal A: Presence in tax havens

It is proposed that the board of directors adopt a policy of withdrawing from tax havens¹ or "jurisdictions with low tax rates."

In the spring of 2016, the *Panama Papers* case attracted the attention of all the media. The case concerned the internal documents of Mossack Fonseca, a law firm established in Panama, with offices around the world and among the largest creators of fictitious companies worldwide.

The case raised the issue of the presence of the five large Canadian banks in tax havens or jurisdictions with low tax rates. With branches in Bermuda and Barbados, the Toronto-Dominion Bank is not immune to this strategy.

In reference to its Code of Ethics, the Toronto-Dominion Bank pointed out, in response to one of the proposals we submitted in 2011, that it was advisable and in the interest of its shareholders "to operate in jurisdictions imposing lower tax rates."

Tax avoidance may not be illegal, but it is immoral.

We would like to share a few figures² to illustrate the extent of tax avoidance in Canada and its impact on public finance:

IMPACT OF TAX AVOIDANCE

- **\$300B** Estimated wealth accumulated by Canadian individuals in tax havens, according to a survey published in 2014 by economist Gabriel Zucman;
- \$6B Estimated annual tax losses for Canada;
- \$800M Estimated annual tax losses for Ouebec.

We are well aware that the Bank's presence in tax havens benefits the Bank, but also its shareholders: by reducing the taxes payable, the Bank generates more profits that allow it to pay its shareholders good dividends. The question is whether the additional amount paid as dividends as a result of the Bank's presence in tax havens and tax avoidance can be quantified. We are certain that a large number of shareholders would be prepared to sacrifice this additional income in order to live in accordance with their values and invest in a financial institution committed to paying its fair share of taxes. All of these issues, including the risk incurred, should be formally addressed by the bank in its documentation, in particular in its CSR report.

Such tax shortfalls affect the services offered to all Canadians, in particular in healthcare and education. In light of the role they play in our economy, Canadian banks must have an unassailable reputation and, to ensure their credibility, cannot allow themselves to have a Code of Ethics that acknowledges tax avoidance and disregards their social responsibility beyond their yearly donations and sponsorships.

THE BOARD OF DIRECTORS RECOMMENDS VOTING <u>AGAINST</u> THE PROPOSAL FOR THE FOLLOWING REASONS:

The bank is a global business that operates in many jurisdictions around the world and we comply with all corresponding tax disclosure and filing laws. There are some jurisdictions where we operate that impose higher tax rates and others that impose lower tax rates than in Canada. The bank is committed to pay all taxes due in

Also, more recently, Bahama Leaks shook the Canadian banking world: http://ici.radio-canada.ca/nouvelles/International/2016/09/21/012-banques-canadiennes-bahamas-leaks-rbc-cibc-scotia.shtml

¹ Tax Havens, that is a "tax hide out" or secrecy jurisdiction, as defined, in particular, in the Financial Secrecy Index of the Tax Justice Network: http://www.financialsecrecyindex.com/

http://www.lapresse.ca/le-soleil/affaires/actualite-economique/201605/06/01-4978965-panama-papers-le-fisc-quebecois-sort-les-crocs-contre-la-banque-royale.php

all jurisdictions where we operate. This includes the payment of corporate income taxes on the profits we earn, and various taxes incurred in our business operations. We believe that when it comes to tax, all companies should compete on a level playing field. The international financial market is highly competitive, and TD will continue to make use of its presence in all jurisdictions in order to compete effectively. Additional information on our tax policy and taxes paid is provided in TD's Corporate Responsibility Report (www.td.com/corporateresponsibility).

Accordingly, the board of directors believes that the action proposed is not necessary or in the best interests of the bank and does not support this proposal and recommends that shareholders vote against it.

Proposal B: CEO compensation and job losses

It is proposed that the board of directors adopt a compensation policy for its highest-ranking executive that provides for a discretionary downward adjustment of his or her compensation in case of major layoffs, in a spirit of internal equity.

In 2015, the Toronto-Dominion Bank eliminated 1,600 jobs, that is, almost 2% of its workforce, giving rise to \$686 million in restructuring costs, the highest among Canadian banks over the last year.

The President and Chief Executive Officer, in office since November 1, 2014, received total compensation of more than \$10 million for his first year in office, including \$8 million in variable compensation.

According to the management proxy circular, the human resources committee currently has the following discretion:

In the event the bank were to experience significant losses or other negative outcomes, the committee would exercise negative discretion to achieve appropriate outcomes, irrespective of the +/-20% impact associated with the internal measures in the plan. Under the plan design, there is no limit to the amount of negative discretion the committee can apply, so if circumstances warrant, incentive awards (including cash and equity) may be reduced to zero.

In connection with the 2007-2008 financial crisis, Edmund Clark, the president at the time, and the human resources committee made the following decision, in light of the magnitude of the crisis and its impact on the population as a whole:

Subsequent to year end, in light of the difficult economic circumstances that Canada and the world face, Mr. Clark asked the Committee to cancel \$3 million of the equity awarded to him in December of 2008. The Committee stands by its original compensation award decision, and believes that the awards granted appropriately reflect Mr. Clark's and the Bank's performance during the fiscal year, but in the circumstances agreed on the reduced amount. Consequently, the total direct compensation received by Mr. Clark for 2008 (post-forfeiture) is \$8 million.

In difficult times, let alone during major downsizing, the compensation of both employees and senior management should be affected. This is a matter of internal equity that must be acknowledged in a compensation policy.

THE BOARD OF DIRECTORS RECOMMENDS VOTING AGAINST THE PROPOSAL FOR THE **FOLLOWING REASONS:**

The HRC already has the ability to make downward discretionary adjustments to compensation pools and individual awards when finalizing its decisions about executive compensation for the year. The board believes that the ability to adjust compensation awards allows for an appropriate alignment of pay and performance. It would not be desirable to constrain the HRC's discretion by reference to a defined list of circumstances triggering predetermined adjustments to compensation awards. Accordingly, the board of directors believes that the action proposed is not necessary or in the best interests of the bank and does not support this proposal and recommends that shareholders vote against it.

Proposal C: A major threat: uberization of banks

It is proposed that the board of directors create a new technology committee to reassure shareholders of its ability to deal with these new challenges, in particular those created by financial technology companies (Fintech companies).

Since the early 2000s and the development of the Internet, consumption patterns have completely changed. The new technologies have created an environment in which innovation is the norm and this development has led to new, technology-based ideas. Companies such as Amazon, Netflix, Airbnb have become giants for one very simple reason: they offer consumers a new way of consuming. They have been able to overcome traditional business barriers, but above all traditional businesses, which are often bogged down in an outdated operating mode.

Even though this digital revolution has transformed several business sectors, others have been affected only very recently, as, until then, they were protected by a specific regulatory environment. Such is the case with the financial sector, which is in turn affected by this digital revolution.

Today, the financial industry business model is shaken to the core by what is commonly referred to as *Fintech companies*, that is, financial technology companies. What all these companies have in common is that they try to get to their clients by proposing new relationships. They do not offer the whole range of traditional services of such institutions, but only one or a few of them, where they bring technical development. They can be found in almost all financial fields of activity: online financial services, personal financial management, mobile payment, money transfer, financial management, credit, insurance.

During the last two annual meetings, Mr. Masrani, President and Chief Executive Officer, emphasized the lack of supervision of these companies, pointing out that these new players in the financial services market that focus on new technologies are not subject to the same rules as traditional banks.

We would add that the Toronto-Dominion Bank has few directors who have declared having a certain expertise in this field, namely Mr. Kepler and Mr. Mohamed. In addition, among the six new independent directors appointed since 2013, only one has experience in technology. Moreover, in its 2015 risk management report, the Bank addressed the issue of new technologies from the perspective of financial security, but did not deal with the impact of new financial technology companies.

It is imperative that the board of directors create a specific committee to deal with both security and competition issues as a result of the new technologies and that it propose to the board strategies to ensure that the Bank embrace this new development paradigm efficiently. If no such committee is created, we are gravely concerned about the Bank's development and the long-term value of our investment.

THE BOARD OF DIRECTORS RECOMMENDS VOTING <u>AGAINST</u> THE PROPOSAL FOR THE FOLLOWING REASONS:

As the proponent suggests, the impact of digitization on the financial services industry is a strategic risk faced by the bank. The board has determined that strategic risk should be addressed by the full board and not delegated to a committee. In 2016, the board's priorities included: overseeing efforts to continue to improve the bank's technology infrastructure and cyber readiness; and monitoring the evolving competitive environment for the bank's businesses, including emerging non-traditional banking and non-banking entrants, and the implications for the bank's strategy. In support of these objectives, the board participated in a comprehensive review of technology and innovation, and received quarterly updates on management's progress. Several directors, including Messrs. Kepler, Mohammed and MacGibbon, met with technology executives to plan the review. The board's annual strategy session included presentations on the future of digital, technology and innovation. The board will continue to devote significant meeting time to discuss related strategies and risks, including digital investments, technological initiatives and the direction taken by the bank as it deals with its evolving competitive environment.

The board was pleased that in 2016, the bank launched a new digital mobile offering in the U.S., and joined with Fintechs to develop and launch the apps TD MySpend and TD for Me. The bank also became the first financial institution in North America to launch Facebook Messenger for customers to communicate with the bank. During the year, the bank received external recognition as a leader in service and convenience, and for its ability to provide that experience to customers in a digital environment. In 2016, the bank was ranked #1 in Canadian mobile banking with the highest number of mobile unique visitors according to Comscore; and was recognized for leadership in customer service excellence among the Big Five Retail Banks in Canada for automated teller machines, online and mobile banking by losos, a marketing research company.

Information about the technology-related activities of the board, its committees' and management is provided throughout this circular.

As the proponent points out, the Fintech challenge is about more than technology. Our board members have competencies in all aspects of this challenge, including strategic leadership, management of emerging technologies, and marketing and brand awareness, in each case gained from senior level involvement in major organizations. The board believes that it is adequately provisioned to effectively oversee management and respond to evolving customer needs and preferences including through our branch network as well as expanded digital offerings.

Accordingly, the board of directors believes that the action proposed is not necessary or in the best interests of the bank and does not support this proposal and recommends that shareholders vote against it.

Proposal D

WHEREAS the Board of Directors (the "Board") of the Toronto Dominion Bank (the "Bank") believe that shareholders of the Bank should have the opportunity to fully understand the philosophy, objectives and principles that the board has used to make executive compensation decisions, and

WHEREAS in 2009 the Board adopted a policy to hold at each annual meeting an advisory vote on the approach to executive compensation as disclosed in the management proxy circular, and

WHEREAS this shareholder advisory vote should form an important part of the ongoing process between shareholders and the board on executive compensation, and

WHEREAS shareholders continue to express major concerns over the advisory vote as well as the approach to and the level of executive compensation at the Bank.

THEREFORE BE IT RESOLVED, that the management disclosure on executive compensation in the management proxy circular to shareholders be simplified and improved through the following amendments.

- (a) The inclusion of the board's objectives and targets on executive compensation for the upcoming fiscal year. These objectives would be compared to actual performance and achievements in the subsequent year's circular and form the basis for shareholder evaluation of management performance and the appropriateness of actual compensation as determined by the board.
- (b) The vote would be based on the appropriateness of the actual compensation as viewed by the shareholder rather than on the approach to compensation taken by the Board.
- (c) The results of the vote to be binding on the Board

Supporting Statement:

Determining senior management compensation is a duty of the Board of Directors. It is a duty that a large number of shareholders feel has not been properly handled over the last number of years. The introduction of the "Say on Pay" advisory vote model in 2009 has done little to alleviate investors concerns. A number of shareholder and shareholder organizations have expressed multiple concerns which in my personal opinion have not been addressed and further when shareholder have spoken directly on the subject at annual general meetings, management and the board have completely Ignored shareholder feedback.

I have concerns that the practice of management selecting and appointing board members outside of the Annual General Meeting has lead to a director's reluctance to properly deal with executive compensation. Further I believe that shareholders are not receiving proper representation from directors on the issue of executive compensation. To remedy this dilemma, I am proposing the following (a) a revised and more effective "Vote on Executive Compensation" and (b) changes in the appointment procedure for directors as detailed in a subsequent shareholder proposal.

I ask all shareholders to join with me in supporting this proposal so that the Toronto Dominion Bank's "Vote on Executive Compensation" provides shareholders with the opportunity to participate in the determination of appropriate levels of executive compensation.

I strongly urge shareholders to vote FOR this proposal.

THE BOARD OF DIRECTORS RECOMMENDS VOTING <u>AGAINST</u> THE PROPOSAL FOR THE FOLLOWING REASONS:

The proponent requests a binding not advisory vote by shareholders on the appropriateness of actual compensation. The purpose of the advisory vote is to provide shareholders with a means annually to express any concerns about the approach to executive compensation at the bank, which the board will take into account. Our current method of receiving shareholder feedback and having the board determine actual compensation is consistent with our view that the board must maintain responsibility for executive compensation decisions as a key element of its legal responsibility to oversee the management of the bank. Changing the say on pay vote from advisory to mandatory would inappropriately lessen the board's accountability for executive compensation and deprive the board of a key tool to hold management accountable for its performance, and would be inconsistent with Canadian corporate practice.

The board strives to provide clear and comprehensive disclosure to allow shareholders to make an informed decision when casting their advisory votes on the approach to executive compensation at the meeting. We have been pleased with the high levels of support the bank has received in these votes – consistently above 90% since inception, contrary to the proponent's assertion.

To support a binding vote, the proponent requests disclosure of the objectives and targets on executive compensation for the upcoming year, as well as comparison to actual performance at the end of next year. Rather than providing information prospectively, the bank provides information on the quantitative performance goals that directly impacted compensation awards for the completed fiscal year, which is consistent with the practice of peer companies in Canada. In addition, the bank explains the corresponding actual performance and how it impacted compensation decisions, as well as the individual performance of the CEO and each other named executive officer that was considered in determining their individual awards.

Accordingly, the board of directors believes that the action proposed is not necessary or in the best interests of the bank and does not support this proposal and recommends that shareholders vote against it.

Proposal E

BE IT RESOLVED, that shareholders of Bank urge the Human Resources Committee of the Board of Directors (the "Board") to establish a policy to seek stockholder approval for future retirement or severance agreements with senior executives that provide total benefits in an amount exceeding the sum of the executive's annual base salary. "Future retirement or severance agreements" mean employment agreements containing severance provisions; change of control agreements; retirement agreements; and agreements renewing, modifying or extending existing such agreements. "Benefits" include lump-sum cash payments; and the estimated present value of periodic retirement payments or arrangements, fringe benefits, perquisites, consulting fees and other amounts to be paid to the executive after or in connection with termination of employment.

Supporting Statement

Recent severance or retirement arrangements have provided senior industry executives with post-employment compensation that in my view was excessive and not in the interest of shareholders.

The retirement or severance agreements of senior industry executives also often provide that the executive would continue to have access to Bank facilities and services on the same basis as during their employment, including an office, secretary, car, chauffer, and club memberships. Corporate governance experts and leading institutional investors favor severance approval policies like the one advocated in this proposal.

I strongly urge shareholders to vote FOR this proposal.

THE BOARD OF DIRECTORS RECOMMENDS VOTING <u>AGAINST</u> THE PROPOSAL FOR THE FOLLOWING REASONS:

Retirement and severance arrangements and policies are elements of executive compensation and an important factor in maintaining market competitive compensation in appropriate circumstances. Specific arrangements with the bank's most highly compensated and senior executives as well as relevant features of generally applicable compensation plans are extensively disclosed annually in response to regulatory requirements. These disclosures enable shareholders to assess such arrangements in the context of comparable disclosure by comparable organizations. Shareholders have this information when they cast their "say on pay" vote. For the same reasons given in the board's response to Proposal D concerning a binding vote, the board recommends that shareholders vote against this Proposal.

Accordingly, the board of directors believes that the action proposed is not necessary or in the best interests of the bank and does not support this proposal and recommends that shareholders vote against it.

Proposal F

"RESOLVED: Article 2.01 of By-law 1.0 of the Bank be amended to read as follows: "The Board shall number not less than 12 and not more than 18. The number of directors to be elected at any Meeting of Shareholders shall be 18 directors. When a vacancy occurs In the Board which reduces the number of directors below 15, the Board may appoint a person qualified under the Act to fill the vacancy, All other vacancies shall be filled by a vote of shareholders at a Meeting of Shareholders."

Supporting Statement

To ensure that corporations are truly managed for the long-term, boards must be composed of diverse, independent and accountable directors.

At most corporations, CEOs and/or directors handpick nominees for election to the board. Usually, they pick themselves and their allies, and the shareowners' right to nominate directors to run against these individuals is largely illusory. Because corporate directors typically are elected by a plurality of votes in uncontested elections, a director can be elected with little support.

The ability to nominate and elect directors is a fundamental shareowner right and the starting point for this transformation. The practice of appointing new directors by existing of directors needs to be maintained at a minimum as well as "Proxy Access" provided to shareholders.

I strongly urge shareholders to vote FOR this proposal.

THE BOARD OF DIRECTORS RECOMMENDS VOTING AGAINST THE PROPOSAL FOR THE **FOLLOWING REASONS:**

The board does not believe that a fixed number of 18 directors to be elected at each meeting of shareholders would be desirable as a permanent feature of the bank's corporate governance architecture. Currently, the board is composed of 14 directors. The board must have the flexibility to nominate directors to remain in compliance with the Bank Act and to maintain an adequate complement of directors with the competencies and experience needed for the board's and committees' work.

The board is currently authorized by the Bank Act to add a director between annual meetings of shareholders. This is common throughout Canadian corporate law and based on long-established corporate governance principles. In practice, the power to add a director between shareholder meetings is typically only exercised where a nominee is identified and the bank wishes to avail itself of that person's experience immediately without incurring the substantial expense and delay inherent in calling a special meeting of shareholders that would otherwise not be needed. Any person so appointed stands for election at the next annual meeting of shareholders, with the result that they must be elected by shareholders within a year or so of their appointment. In addition, the board must be able to meet the composition requirements under the Bank Act at all times. The Bank Act requires that a quorum of directors must fill a vacancy without delay if, as a result of that vacancy, the board of directors fails to meet the residency requirement, the "unaffiliated" directors requirement, the "outside directors" rule, or the number of directors falls below the statutory minimum.

The bank does not believe that it would be in the best interests of the bank to impose on the board of the inflexibility inherent in the proposal. Accordingly, the board of directors believes that the action proposed is not necessary or in the best interests of the bank and does not support this proposal and recommends that shareholders vote against it.

Proposal G

"RESOLVED: Shareholders of the Toronto Dominion Bank (the 'Bank') ask the board of directors (the 'Board') to take the steps necessary to adopt a 'proxy access' bylaw. Such a bylaw shall require the Bank to include in proxy materials prepared for a shareholder meeting at which directors are to be elected the name, Disclosure and Statement (as defined herein) of any person nominated for election to the board by a shareholder or group (the 'Nominator') that meets the criteria established below. The Bank shall allow shareholders to vote on such nominee on the Bank's proxy voting card.

The number of shareholder-nominated candidates appearing in proxy materials shall not exceed one quarter of the directors then serving. This bylaw, which shall supplement existing rights under the Bank's bylaws, should provide that a Nominator must:

have beneficially owned 3% or more of the Bank's outstanding common stock continuously for at least three years before submitting the nomination;

- b) give the Bank, within the time period identified in its bylaws, written notice of the information required by the bylaws, any regulator rules concerning (i) the nominee, including consent to being named in the proxy materials and to serving as director if elected; and (ii) the Nominator, including proof it owns the required shares (the 'Disclosure'); and
- c) certify that (i) it will assume liability stemming from any legal or regulatory violation arising out of the Nominator's communications with Bank shareholders, including the Disclosure and Statement; (ii) it will comply with all applicable laws and regulations if it uses soliciting material other than the Bank's proxy materials; and (iii) to the best of its knowledge, the required shares were acquired in the ordinary course of business and not to change or influence control at the Bank.

The Nominator may submit with the Disclosure a statement not exceeding 500 words in support of each nominee (the 'Statement'). The Board shall adopt procedures for promptly resolving disputes over whether notice of a nomination was timely, whether the Disclosure and Statement satisfy the bylaw and applicable federal regulations, and the priority to be given to multiple nominations exceeding the one-quarter limit.

Supporting Statement

I believe proxy access is a fundamental shareholder right that will make directors more accountable and enhance shareholder value.

I strongly urge shareholders to vote FOR this proposal."

THE BOARD OF DIRECTORS RECOMMENDS VOTING <u>AGAINST</u> THE PROPOSAL FOR THE FOLLOWING REASONS:

The board does not support this proposal because it mirrors the evolving approach to proxy access in the U.S. without taking into account rights already available to the bank's shareholders in Canada. In the U.S., major companies are adopting "proxy access bylaws" to provide shareholders with a right which they do not enjoy by virtue of the most widely used U.S. corporate statutes. The typical U.S. proxy access bylaw is highly prescriptive as to the conditions for access to the nomination right and the manner in which it must be exercised. Unlike the U.S., "proxy access" provisions exist in Canadian corporate statutes and are codified for the bank in the Bank Act. Subsection 143(4) of the Bank Act permits shareholder proposals, if certain criteria are met, to include nominations for the election of directors.

However, the Bank Act and the above shareholder proposal differ in the criteria that must be met. Specifically, the ownership threshold is 5% in the Bank Act compared to 3% in the proposal; the ownership duration is six months in the Bank Act compared to three years in the proposal; and the number of directors that may be nominated is unlimited in the Bank Act compared to 25% in the proposal. Given that the proposal is non-compliant with the Bank Act, it cannot be implemented as proposed. That said, the board remains committed to leading practices for board composition, director nominations and board renewal, as well as open and responsive communications with shareholders including significant attention to each shareholder proposal submitted.

Accordingly, the board of directors believes that the action proposed is not necessary or in the best interests of the bank and does not support this proposal and recommends that shareholders vote against it.

DIRECTORS' AND EXECUTIVE OFFICERS' INDEBTEDNESS AND OTHER TRANSACTIONS WITH THE BANK

Except for routine indebtedness, there is no outstanding indebtedness for any employee, executive officer or director of the bank. In addition, none of the bank's directors or executive officers had a material interest in any material transaction or proposed transaction involving the bank in the last year.

The bank has a number of policies and procedures that govern the review and approval of transactions with directors and officers. Under the bank's Code of Conduct and Ethics, officers and directors must disclose at the earliest opportunity any interest they have in an existing or proposed material contract or transaction involving the bank in which they have some influence or perceived interest. Any such disclosure by officers must be made to their managers or, in the case of the CEO or a director, to the chairman of the board. The bank's Corporate Governance Guidelines also contain procedures regarding director conflicts of interest, which are described in Schedule A — Corporate Governance of this circular. Under the Bank Act and its charter, the audit committee is responsible for oversight of transactions with related parties, a group that includes directors and senior officers as defined by the Bank Act. The audit committee has established procedures that apply to a broad range of transactions with related parties, from the provision of products or services to a related party to the purchase of assets or services from a related party. In general, all transactions with related parties must be on market terms and conditions unless, in the case of banking products and services for bank officers, otherwise stipulated under approved policy guidelines that govern all employees. Any loans to directors and executive officers must also be made in accordance with the U.S. Sarbanes-Oxlev Act of 2002.

DIRECTORS' AND OFFICERS' LIABILITY INSURANCE

The bank maintains a Blended Financial Lines and Executive & Professional Liability insurance program which includes a directors' and officers' liability insurance policy. This insurance provides protection for current and former directors and officers against claims alleging liability or wrongful acts while serving in their capacity as directors and officers of the bank, including its majority-held subsidiaries and entities over which the bank has a controlling influence. This insurance has a dedicated policy limit of \$300 million per claim and in the aggregate for the term ending May 1, 2017. The insurance applies in circumstances where the bank does not indemnify its directors and officers for their acts or omissions. The bank pays the premiums associated with this insurance and there is no deductible for this coverage. Premiums paid by the bank relating to unindemnifiable directors' and officers' liability insurance are approximately \$2 million.

DIRECTORS' APPROVAL

Kasha Elser

The board of directors has approved the contents of this circular and its sending to the common shareholders of the bank.

Rasha El Sissi

Vice President and Corporate Secretary

SCHEDULE A

CORPORATE GOVERNANCE

POLICIES AND PRACTICES

Our board and management believe that sound corporate governance practices contribute to the effective management of the bank and to achieving the bank's strategic and operational plans, goals and objectives.

The board's corporate governance policies, principles and practices focus on the board's responsibilities to the bank's shareholders and other relevant stakeholders and on creating long-term shareholder value. The corporate governance committee reviews them at least annually and recommends amendments to the board for consideration and approval. The board's governance framework includes the charters and key practices of the board and its committees and a set of Corporate Governance Guidelines (www.td.com/governance). The bank's corporate governance policies and practices comply with the Canadian Securities Administrators' National Policy 58-201 Corporate Governance Guidelines (CSA Guidelines), the rules of the TSX, and OSFI's Corporate Governance Guideline.

Although they do not all directly apply to the bank, these policies, principles and practices take into account rules of the New York Stock Exchange (NYSE) and the U.S. Securities and Exchange Commission.

Visit the bank's website for additional governance information, including:

- Code of Conduct and Ethics (the Code)
- Disclosure Policy
- Director Independence Policy

- Position Description for Directors
- Position Description for the Group President and CEO
- Charters of the board and its committees, the chairman of the board, and the chairs of the committees.

BOARD OF DIRECTORS

Our board is independent. Of the 14 nominees proposed for election, 13 (93%) are "independent" under the bank's Director Independence Policy (www.td.com/governance/other_policies.jsp) and the CSA Guidelines and are not "affiliated" under the Bank Act.

Director Independence

To be effective the board must operate independently of management. To that end, all but one of the bank's directors and all committee members are independent — they are not part of management and do not have relationships with the bank that would make them personally beholden to the bank or that would otherwise interfere with the exercise of their independent judgment. Each audit committee member meets additional independence criteria under the Director Independence Policy and applicable law. Because of his position, Bharat B. Masrani, Group President and CEO, TD Bank Group, is not considered to be "independent" under the policy or the CSA Guidelines and is "affiliated" under the Bank Act.

The board has adopted a Director Independence Policy and delegated responsibility to the corporate governance committee for recommending director independence criteria and evaluating director independence at least annually and as needed for director appointments during the year.

Detailed information on director nominees proposed for election this year is provided in the "Director Nominees" section of this circular

How the Board Determines Independence

The board has a robust process annually to evaluate director independence and to meet its goal of having a large majority of the board comprised of independent directors. Directors must complete detailed annual questionnaires about, and provide information relevant to, their individual circumstances in order for the corporate governance committee to determine their independence and, in particular, whether they have a "material relationship" with the bank that would compromise their independence. To determine if a director has a material relationship with the bank, the corporate governance committee considers all relevant facts and circumstances, including the relationship a director may have with the bank, and any relationships that their spouses, children, principal business affiliations and any other relevant individuals may have, and considers whether the director could reasonably be expected to be objective about management's recommendations and performance. The corporate governance committee particularly scrutinizes any outsourcing, consulting, legal, accounting or financial services relationships.

While not required to do so, the corporate governance committee also considers the director independence standards that apply only to NYSE-listed U.S. domestic issuers. Except for Mr. Masrani, all director nominees would be considered independent under these NYSE standards if they applied to the bank.

In addition to the Director Independence Policy, the board has implemented the following policies and practices:

- the board and each committee can meet independently of management at any time. Time to do so is provided on each board and committee meeting agenda. During fiscal 2016, 50 in-camera sessions were held;
- the board and each committee can engage their own independent advisors to provide expert advice at the expense of the bank;
- the non-management directors must annually appoint a strong, independent chairman of the board with a clear mandate to provide leadership for the independent directors; and
- the non-management directors must acquire, within five years of first being elected or appointed to the board, equity ownership in the bank with a value equivalent to at least six times their respective annual cash retainers.

Other Directorships and Board Interlocks

In addition to maintaining their independence, directors must be able to devote sufficient time to their responsibilities to TD. This year, the board formally adopted a policy with respect to directors joining boards of other public companies. Board members will notify the Chair of the corporate governance committee of any opportunity to join another public company board prior to accepting such opportunity. Other than as members of the board of the bank or as designees of the bank on the board of directors of TD Ameritrade Holding Corporation (TD Ameritrade), no more than two board members may sit on the same public company board without the consent of the corporate governance committee. In addition, no member of the audit committee may serve on more than three public company audit committees without the consent of the corporate governance committee and the board. The only board interlock is between Brian Ferguson and Claude Mongeau, who are both directors of Cenovus Energy Inc. as set out below:

Company Name	Director
Conques Energy Inc	Brian Ferguson
Cenovus Energy Inc.	Claude Mongeau

Four of the nominees proposed for election, Mses. Karen Maidment and Irene Miller and Messrs. Brian Levitt and Bharat Masrani, are members of the board of directors of TD Ameritrade. As at December 31, 2016, the bank owns approximately 42% of TD Ameritrade. TD Ameritrade and the bank are party to a stockholders agreement, under which the bank has the right to designate up to five of TD Ameritrade's twelve-member board of directors depending on its ownership position in TD Ameritrade.

Chairman of the Board

The chairman of the board is Brian Levitt. Mr. Levitt has been the chairman since January 1, 2011. Shareholders may communicate directly with the chairman by email c/o TD Shareholder Relations at tdshinfo@td.com.

The chairman is responsible for facilitating the functioning of the board independently of management and for maintaining and enhancing the quality of the bank's corporate governance. The chairman's key responsibilities are set out in the bank's Charter of the Chairman of the Board (www.td.com/governance/charters.jsp). The chairman:

- must be independent and appointed annually by the non-management directors;
- chairs meetings of the board (including in-camera sessions) and the meetings of shareholders;
- is also the chair of the corporate governance committee and a member of the HRC;
- meets regularly with other directors and senior management to monitor the health of relationships among directors and between the board and senior management; and
- maintains a channel of open communication with the bank's regulators, independent of management, to
 engender trust and confidence in the quality of the board's governance and oversight of the bank. In 2016,
 the chairman met, both alone and with the committee chairs, six times with representatives of the bank's

regulators. The chairman's and committee chairs' involvement in these meetings includes preparation as well as attendance and spans all of the bank's various businesses and the jurisdictions in which they are carried out.

For more information about the bank's chairman, Mr. Levitt, see the "Director Nominees" section of this circular or the bank's website at www.td.com/governance/chair.jsp.

Shareholders' Meetings

The chairman of the board is responsible for chairing and is available to answer questions at the bank's annual shareholders' meetings. Directors are expected to attend annual shareholders' meetings. Last year, all but one of the director nominees then standing for election attended the annual shareholders' meeting in Montreal.

BOARD MANDATE

Shareholders elect the board to oversee management and assure that the long-term interests of shareholders are advanced responsibly, including addressing, where appropriate, the concerns of the bank's other stakeholders and interested parties, including the bank's employees, customers, regulators, communities and the public.

The board's responsibilities are set out in its charter and include the following:

- Supervision of the management of the business and affairs of the bank
- Approval of the bank's strategy and major policy decisions the board must understand and approve the bank's strategy, business objectives, be kept current on progress towards those objectives and be part of and approve any major strategy and policy decisions
- Approval of the bank's enterprise risk appetite statement the board must be satisfied that there is a
 framework in place so that the bank only takes risks in accordance with its risk appetite and that a risk
 appetite statement is in place to inform and assess performance relative to its risk appetite
- Evaluation, compensation and succession for key management roles the board must be satisfied that the bank has the right people in the key roles, and the board must monitor and evaluate them and be satisfied that they are appropriately compensated in order to encourage the bank's long-term success
- Oversight of the management of capital, liquidity, risks, and internal controls the board must be satisfied
 that policies are in place to enable the bank to maintain sufficient capital and liquidity and to protect the
 bank's assets; and the board must also be satisfied that the bank's risk culture, compensation policies and
 practices and control functions enable the bank to operate within the confines of its board-approved risk
 appetite
- Disclosure of reliable and timely information to shareholders the board must be satisfied that it is providing shareholders with the right information
- Effective board governance the directors must function effectively as a board in order to meet its responsibilities; the board needs to be comprised of strong members with the right skills and the right information

The board's charter is incorporated by reference into this circular and has been filed with securities regulators on www.sedar.com and www.sedar.com and www.sec.gov and is available at www.td.com/governance/charters.jsp. In addition, shareholders may promptly obtain a free copy of the board's charter by contacting TD Shareholder Relations (contact information is provided on the inside back cover of this circular).

Our employees and officers execute the bank's strategy under the direction of the CEO and the oversight of the board. The Bank Act requires certain important matters to be brought before the board. The board has also reserved certain other key decisions to itself. Under its charter, the board is responsible for the establishment and maintenance of policies and procedures which are effective in supporting its oversight of management and internal controls. The board has also put in place formal policies for approving material business acquisitions, investments and divestitures and for approving major outsourcing projects. In addition, the board has complete authority over the approval of certain other transactions out of the ordinary course of business and for approving the bank's financial statements prior to release to shareholders.

Strategic Planning

The board approves the strategy and business objectives of the bank and oversees their execution. This oversight includes reviewing and approving all major strategy and policy recommendations, including the bank's annual strategic plan, annual financial plan (including the capital, liquidity and funding plans), specific requests for major capital expenditures, and monitoring adequate levels of capital and liquidity. The board assesses the bank's major opportunities and the risk impact of strategic decisions being contemplated, including considering whether they are within the board-approved enterprise risk appetite established for the bank and its individual business units. The board also oversees the strategic planning process and the implementation of strategic plans, and monitors performance against such plans. In addition to reviewing and discussing the bank's strategy at regular board meetings, the board annually participates in a two-day board strategy meeting.

Risk Management

The board oversees the bank's risk culture and that policies and procedures are in place to protect the assets of the bank and assure its continuing viability. The board also oversees the identification and monitoring of the principal risks affecting the bank's businesses, and satisfies itself that appropriate policies, procedures and practices are in place for the effective and independent management of these risks under the bank's enterprise risk framework. The board is aided in this responsibility by the risk committee which, among other responsibilities, reviews and recommends to the board for approval the bank's enterprise risk appetite statement and related measures and satisfies itself that the bank has a sound risk management framework in place to manage its key risks. In addition, the risk committee has been delegated authority to oversee the bank's crisis management recovery and resolution plans as required by applicable regulatory requirements. See the "Managing Risk" section of the bank's 2016 MD&A for a list of the major risk types identified and the structures and processes in place to manage them.

Capital and Liquidity Oversight

The board oversees the bank's capital adequacy and management, including by annually reviewing and approving the bank's Global Capital Management Policy and the capital limits and thresholds therein. As part of this responsibility, the board is responsible for declaring dividends and approving the issuances, redemptions or repurchases of all capital, if appropriate and permitted by applicable law regulations. The board is also responsible for overseeing appropriate liquidity and funding frameworks and policies.

Corporate Responsibility

The corporate governance committee reviews and assesses the bank's corporate responsibility strategy and reporting. For a description of the bank's approach to corporate responsibility, read the most recent Corporate Responsibility Report (www.td.com/corporateresponsibility).

Succession Planning

The board and the HRC are responsible for succession planning for the senior leadership of the bank and for overseeing the bank's talent management strategy. This includes identifying potential succession candidates for the role of CEO, reviewing and approving the succession plans for senior executive positions and the heads of control functions, at least annually satisfying themselves that the senior leadership team is identifying potential succession candidates for other key executive roles, and monitoring development plans for those identified, as well as fostering management depth by rigorously assessing candidates for other senior positions.

Communication

The corporate governance committee must satisfy itself that the bank communicates effectively, both proactively and responsively, with shareholders, other stakeholders (such as employees, customers, regulators, and communities), and the public. The bank's Disclosure Policy (www.td.com/governance/other_policies.jsp) describes the bank's commitment and obligations regarding the timely, accurate and balanced disclosure of all material information to a broad audience. The corporate governance committee periodically reviews the Disclosure Policy and annually receives a report from management, including members of the disclosure committee, on the policy, the design and operation of related disclosure controls, and procedures and any disclosure issues that may have arisen in the past year.

The board or appropriate committees also review and/or approve key disclosure documents, such as the bank's quarterly and annual financial statements, annual report, annual information form, and management proxy circular. The corporate governance committee receives an annual report on shareholder feedback on an enterprise-wide basis from management, with a primary focus on retail shareholders.

Measures for Receiving Stakeholder Feedback

Shareholders may provide feedback to the bank through a number of avenues, including via email, telephone, mail and at events (such as the annual shareholders' meeting and TD investor relations' investor events). The bank also receives feedback through meetings with shareholders, including with those shareholders that are interested in the bank's approach to executive compensation and corporate social responsibility. Shareholders may contact TD Shareholders Relations and may also communicate directly with the bank's independent directors through the chairman of the board (contact information is provided on the inside back cover of this circular or visit www.td.com/investor-relations/ir-homepage/contact.isp).

The bank is committed to proactive, open and responsive communications with shareholders, other interested parties and the public. As part of that commitment, the bank's directors periodically engage certain shareholders and governance stakeholders directly to discuss the bank's approach to executive compensation as part of the board's ongoing review of executive compensation policies, procedures and decisions. The bank also offers shareholders several ways to communicate directly with the independent directors through the chairman of the board (contact information is provided on the inside back cover of this circular). In addition, shareholders are annually provided with an opportunity to vote for or against an advisory resolution on the bank's approach to executive compensation disclosed in the "Report of the Human Resources Committee" and "Approach to Executive Compensation" sections of this circular. The HRC and the board will take the results of this advisory vote into account, as they consider appropriate, when considering future compensation policies, procedures and decisions. Management and the corporate governance committee also carefully consider shareholder proposals as well as feedback and communications from recognized governance groups in Canada and provide regular opportunities for shareholders to communicate with management and the board. All of these inputs help the board understand how it is doing and quide future governance innovations.

Internal Controls and Management Information Systems

The board oversees, and monitors the integrity and effectiveness of, the bank's internal controls and management information systems. The board also oversees adherence to applicable legal, audit, compliance, regulatory, accounting and reporting requirements. Through this process the board satisfies itself that the bank's financial reporting and financial control systems are operating appropriately. Management's report on internal control over financial reporting and related information is available under the heading "Accounting Standards and Policies — Controls and Procedures" in the bank's 2016 MD&A.

The bank maintains a whistleblower program, which provides employees and members of the public worldwide with an open and effective communication channel to report complaints regarding accounting, internal accounting controls or auditing matters and other ethical, legal or regulatory matters. The audit committee monitors reports regarding accounting, internal accounting controls and auditing matters. A description of the program is available at www.td.com/governance/whistleblower.jsp.

Developing the Bank's Approach to Corporate Governance

The board believes the bank's success is based on a culture of integrity which starts with the "tone at the top". As set out in its charter, the board is responsible for setting the tone for the risk, integrity and compliance culture throughout the bank. The board expects the highest level of personal and professional integrity from the CEO, other executive officers and all employees. The corporate governance committee keeps abreast of the latest regulatory requirements, trends and guidance in corporate governance and updates the board on corporate governance issues, as necessary.

POSITION DESCRIPTIONS

The corporate governance committee annually reviews the board-approved written Position Description for Directors, Charter of the Chairman of the Board, and Charter for Committee Chairs and recommends amendments if required. These documents are available at www.td.com/governance/charters.jsp. The HRC also annually reviews and approves a written Position Description for the Group President and CEO. In addition, the HRC reviews the mandates applicable for all senior leadership roles (rank of or equivalent to group head or higher and other key positions as determined from time to time).

ORIENTATION AND CONTINUING EDUCATION

Orientation

The corporate governance committee oversees the implementation and monitors the effectiveness of an orientation program for new directors.

Our director orientation program is comprised of four components:

- 1. Each new director receives a set of orientation reference materials tailored to each director's individual needs and areas of interest, taking into consideration the committee(s) the director is joining. Reference materials include, among other things: the bank's key governance policies and guidelines; information about board and director evaluation processes; board and committee charters; board and relevant committee minutes for the previous year; and business and strategic materials;
- 2. Each new director participates in comprehensive education sessions at which the CEO and other members of the executive management team present and answer questions on how the bank is managed, its business and control functions, strategic direction, capital management, finance, human resources, information technology, regulatory environment, directors' responsibilities, and the significant issues and kev risks the bank face:
- 3. New directors meet with the CEO and the chairman of the board and the chair of each committee the director is joining; and
- 4. New directors are assigned a "buddy" director for the director's first few meetings to answer questions and provide contextual information to better understand materials, presentations and processes.

New directors are also offered an opportunity to visit various sites (e.g., the head office of TD Bank US Holding Company, retail branch, operations centre, trading floor).

Continuing Education

The corporate governance committee oversees continuing education for directors and is a resource for ongoing education about directors' duties and responsibilities.

Presentations are regularly made to the board on different aspects of the bank's operations, and periodically on topical areas, to assist directors in fulfilling their responsibilities. In addition to training and education for the full board, there is specialized training for committees as required or desirable. These educational presentations are made by management and in some cases by external presenters.

Directors are canvassed on specific topics, trends and best practices relevant to the board as a whole or to a specific committee that they would like to learn more about. All non-management board members are expected to receive sufficient continuing education to be effective in their roles.

The continuing education program for directors also includes:

- in-depth sessions ("deep dives") as well as an annual two-day board strategy meeting on different business, economic, enterprise and regulatory topics. Each deep dive includes an element of general education as context for the discussions (e.g., the industry, competitors, trends, and risks/opportunities);
- optional director orientation sessions for directors in their second year of service;
- complete access to management to become and remain informed about the bank's businesses and for any other purposes that may help them fulfill their responsibilities;
- informal board/executive interaction sessions for directors to meet additional members of senior management and the bank's next generation of talent;
- enrollment in, and access to publications and events hosted by, the Institute of Corporate Directors (ICD) to enhance their knowledge of directors' responsibilities and current governance trends;
- regular presentations on different aspects of the bank's operations;

- periodic presentations and reports summarizing significant regulatory and market developments including
 oil & gas updates; Canadian housing market and mortgage exposure; capital planning & stress testing; and
 corporate governance matters of general interest that may help them fulfill their responsibilities;
- access to regularly updated learning and development materials on the board portal, curated against five areas of focus: economic and competitive landscape; strategy and business model; technology and innovation; legal and regulatory; and risk;
- reimbursement of expenses for outside education sessions, which they are encouraged to attend.

The following chart summarizes the number of continuing education sessions held in fiscal 2016 and gives examples of topics to illustrate their nature.

Participant	Total Sessions	Examples of Sessions Held	
Board of Directors	37	Competitive Landscape Technology Update U.S.Retail Banking	 Interest Rate Environment and Balance Sheet Management Asset Management TD Insurance Business & Site Tour
Audit Committee	14(1)	Overview of Capital Transfer Pricing IFRS 9 Implementation Program Update Economic Hedging Overview	 Update on Regulatory Amendments Canada and U.S. Managing Regulatory Compliance Risk
Risk Committee	17(1)	Cyber Security Environmental Risk Management Financial Crimes and Fraud Management	Emerging Risks IFRS 9 Implementation Program Update
Human Resources Committee	8	Market Compensation Trends Retirement Strategy and Implications	Regulatory Changes Impacting Compensation Retirement Plan Funding, Accounting and Stress Testing

⁽¹⁾ Includes two joint sessions of the audit committee and risk committee.

ETHICAL BUSINESS CONDUCT

As a responsible business enterprise and corporate citizen, the bank is committed to conducting its affairs to the highest standards of ethics, integrity, honesty, fairness, and professionalism at all times.

While reaching the bank's business goals is critical to its success, equally important is the way these goals are achieved. There are a number of policies and procedures in place, including the Code and the Anti-Bribery and Anti-Corruption Policy, which encourage and promote a culture of ethical business conduct at the bank.

The board and its committees oversee the culture of integrity or "tone at the top" established throughout the bank, including compliance with the bank's policies and procedures for ethical personal and business conduct. The corporate governance committee receives a periodic report from management discussing the various policies and structures that support this important oversight function.

Code of Conduct and Ethics

The Code applies at all levels of the organization, from major decisions made by the board, to day-to-day business transactions. The Code has been filed with securities regulators on www.sedar.com and www.sedar.com and www.sedar.com and www.sec.gov, and is also available to shareholders at www.sec.gov, and is also available to shareholders at www.sec.gov, and is also available to shareholders at www.sec.gov or by contacting TD Shareholder Relations via the contact information on the inside back cover of this circular.

The Code establishes the standards that govern the way directors and employees deal with each other, shareholders, customers, governments, regulators, suppliers, competitors and the media and the public at large. Within this framework, directors and employees are expected to exercise good judgment and be accountable for their actions. All directors and employees are required to review and attest to compliance with the Code annually.

The corporate governance committee annually reviews the Code and the audit committee oversees monitoring compliance with the Code, including approving, where appropriate, any waiver from the Code to be granted

for the benefit of any director or executive officer of the bank. In fiscal 2016, there were no such waivers sought or granted. Compliance with the Code is monitored by management on an ongoing basis and material issues arising under the Code are reported to the audit committee by the human resources department. An annual report is submitted by the Head of Human Resources to the audit committee on the attestation process confirming compliance with the Code. Employees are encouraged to report violations immediately to TD and various internal contacts are outlined in the Code under "Reporting Violations". Employees who may be uncomfortable using these internal channels can report possible violations through the TD Whistleblower Hotline as described under "Measures for Receiving Stakeholder Feedback" above in this Schedule A. The audit committee oversees that concerns or complaints relating to accounting, internal accounting controls or auditing matters are resolved in a satisfactory manner.

Insider Trading Policies

Safeguards are in place to monitor personal trading of executive officers and other officers and employees in key positions for insider trading. This monitoring is conducted by trained and experienced compliance officers who have access to records of the bank trading accounts in which these individuals hold securities. All officers and employees covered by the bank's insider trading policies are required to disclose trading accounts to the bank and ensure that such accounts are maintained in-house or at an approved financial institution. In addition, covered officers and employees (including the named executive officers listed in the Summary Compensation Table under the "2016 Performance and Compensation" section of this circular) are required to pre-clear any securities trade with the bank's compliance department. Trading in bank securities is restricted during "closed window periods" which span the period when the bank's financial results are being compiled but have not yet been released to the public. Reporting insiders, as required by law, must file insider reports via the internet-based System for Electronic Disclosure by Insiders. Current named executive officers must also disclose to the public the establishment of an automatic disposition plan covering common shares and stock options.

Director Conflict of Interest

Directors may not be eligible to stand for election if they have a potential or actual conflict of interest that is incompatible with service as a director. In addition to their annual questionnaires (discussed above), directors have an ongoing obligation to provide the bank with complete information on all entities in which they have a material interest so that any potential conflicts can be identified. In general, each director is individually responsible for reporting any potential or actual conflict of interest between him or her and the bank to the corporate governance committee, and for providing the committee with any additional information it may request. The committee will determine an appropriate course of action with respect to any such director., Where a director's potential or actual conflict of interest is manageable (for example, by the director being absent for certain deliberations of the board), the director may be eligible for election and the corporate governance committee will monitor the conflict. Should a conflict become incompatible with service as a director, the director must offer his or her resignation.

BOARD COMPOSITION, DIRECTOR NOMINATIONS AND BOARD RENEWAL

Board Size

In considering board size, the board balances the competing goals of keeping the board to a size which facilitates effective discussions, while at the same time offering adequate representation to meet the competency and diversity needs of board and committee work in the context of the bank's business and operating environment.

The board is required to have a minimum of 12 directors. The exact size of the board is set by directors' resolution prior to each annual shareholders' meeting on the recommendation of the corporate governance committee. The board size may be changed by the board from time to time between annual shareholders' meetings.

Approach and Process

The board strives to be constituted of directors with the right mix of experience, expertise and perspectives to enable the board to carry out its wide-ranging responsibilities. The board balances the need for a fresh perspective with the experience needed to oversee a complex banking organization.

The corporate governance committee recommends to the board for approval criteria for the composition of the board, regularly assesses the board's succession and renewal plans in light of such criteria, and satisfies itself that the directors of the bank, taken as a whole, have the competencies most relevant in light of the opportunities and risks facing the bank. The committee annually assesses the board's composition by considering the competencies and personal attributes the board and its committees need to fulfill their wide-ranging responsibilities, and identifies individuals qualified to become director nominees.

In identifying qualified candidates, the committee invites suggestions from other directors and management, and it often engages independent consultants to help in these tasks. The chair leads the process and the CEO is included with a number of directors in the interview process. The bank maintains an evergreen list of potential director candidates. The corporate governance committee regularly considers potential candidates even when the board does not have an immediate vacancy.

The corporate governance committee satisfies itself that prospective candidates fully understand the board and its committees and the contributions expected of individual directors. The committee rigorously assesses each prospective candidate's ability to make a valuable contribution to the board, including considering whether each candidate can devote sufficient time and resources to his or her duties as a board member. Upon the recommendation of the corporate governance committee, the board annually recommends the director nominees to shareholders, who may vote separately on each new director nominee at the annual shareholders' meeting. The nominees identified in the "Director Nominees" section of this circular were recommended to the board by the corporate governance committee.

Competencies and Skills/Experience Matrix

The board is composed of members with a broad spectrum of competencies (e.g., skills, educational backgrounds, experience and expertise from a range of industry sectors and geographies) that reflect the nature and scope of the bank's business. All of the directors have significant expertise in strategic leadership and governance.

The corporate governance committee seeks candidates to fill any gaps in the competencies of the board. The corporate governance committee uses a skills/experience matrix as a tool to identify any gaps in the competencies considered most relevant to the board, taking into consideration the bank's strategy, opportunities, risk profile and overall operations, as set out below:

- Senior Executive/Strategic Leadership
- Financial Services
- Insurance
- Risk Management
- Talent Management & Executive Compensation
- Audit/Accounting
- Capital Markets/Treasury

- Corporate Responsibility
- Governance
- Government/Public Affairs
- Legal/Regulatory
- Marketing/Brand Awareness
- Technology Management

Directors annually self-assess their skills and experiences against the above-listed competencies. The corporate governance committee reviews the matrix annually to confirm that it continues to reflect the most relevant skill and experience competencies. Each director nominee's key competencies are listed in the charts under the "Director Nominees" section of this circular.

Diversity

The bank is committed to diversity and inclusion at all levels of the bank's workforce as a business imperative, and the board's approach to the identification and nomination of candidates for election to the board is in keeping with that commitment.

The bank has a long history of gender diversity on the board. As set out in the bank's corporate governance quidelines, the board's diversity policy sets a goal that each gender comprises at least 30% of the board's independent directors. The corporate governance committee considers this goal, and other diversity criteria, when identifying and considering qualified candidates that can fill vacancies or gaps in board competencies. Women comprise 38% (5 of 13) of the bank's independent director nominees (and 36% (5 of 14) of all director nominees).

The bank takes a similar approach when identifying candidates for executive officer positions, considering both competencies and personal attributes, including gender diversity, to build the strongest leadership team for the enterprise. Although the bank has not adopted a target at the executive officer level (i.e., the bank's senior executive team (SET)) due to the small size of this group, it does set three year goals for representation of women and other groups at the bank's senior management levels. Each business within the bank monitors its respective progress against these diversity objectives on a quarterly basis. For vice president and above roles in Canada, the bank has achieved its 2014 goal to have at least 35% of these roles filled by women and is currently working towards a 2020 goal of 40%. In 2016, 37% of vice president and above roles in Canada were filled by women. Women comprise 31% (4 of 13) of the executive officer positions at the bank. To achieve these results, the bank invests significant resources in diversity and talent initiatives to support the development and advancement of its employees.

Assessments

The board annually evaluates the effectiveness of the board and its chairman, its committees and their chairs, individual directors, and the CEO.

The corporate governance committee is responsible for establishing an effective evaluation process and works with an independent consultant to design the feedback surveys and facilitate the feedback process. The board's approach to the feedback process is meant to be constructive and to assist the corporate governance committee in determining whether the right programs are in place for continuously improving directors' functioning and effectiveness. To provide a 360° view, in the case of the assessment of the board, the chairman of the board and the CEO, senior executive management members are asked to participate in the feedback process. The chart below outlines the feedback process.

Annual Assessments	Participants	Process	
Board Feedback	All directors and select executives	Participants complete a comprehensive feedback survey on board effectiveness and performance.	
		Feedback is sought on a variety of matters, including what the board could do differently, what the board's priorities should be in the coming year, execution of the bank's strategy, oversight of the bank's risk appetite, and overall effectiveness of communications between the board and senior management.	
		Responses are submitted to the independent consultant on a confidential basis. The consultant consolidates and reviews the results with the chairman of the board to identify key themes and possible actions.	
		The chairman leads a preliminary discussion with the corporate governance committee to review the feedback report prepared by the independent consultant and propose board priorities for the coming year to address any development opportunities highlighted by the survey results.	
		 The chairman then leads a discussion with the board on the results and proposed priorities of the board for the coming year, including whether any changes to the structure or composition of the board or its committees may be appropriate. The board priorities for the coming year are then approved by the board. 	
Individual	All directors	The chairman has one-on-one discussions with each director.	
Director Feedback		The chairman first meets with each director to obtain self-assessment input and to receive feedback about the performance and any development needs of the board, its committees and peer directors.	
		The chairman then meets with each director to provide individual feedback.	
Committees and Committee Chairs Feedback	All committee members	Participants complete an assessment survey on the effectiveness and performance of the committees on which they sit and the chairs of those committees.	
		Responses are submitted to the independent consultant on a confidential basis. The consultant consolidates and reviews the results with each committee chair.	
		 Each committee holds an effectiveness self-assessment session to share views and sets objectives to respond to any development opportunities identified in the survey results, and then reviews the results and committee- approved objectives with the board. The senior executive supporting each committee is invited to participate in a portion of the session. 	
Chairman of the Board Feedback	All directors and select executives	As part of comprehensive board feedback survey, participants are asked to assess and comment on the chairman of the board's performance.	
		Responses are submitted to the independent consultant on a confidential basis. The consultant consolidates and reviews the results with the chair of the HRC to identify key themes and possible objectives for the coming year.	
		The chair of the HRC leads an in-camera discussion with the board (with the chairman absent) and meets with the chairman of the board to provide feedback and develop objectives for the coming year.	
		These objectives are reviewed and recommended by the corporate governance committee and approved by the board.	
Chief Executive Officer Feedback	All directors and select executives	As part of the annual board feedback survey, participants are asked to assess and comment on the CEO's performance.	
		Responses are submitted to the independent consultant on a confidential basis. The consultant consolidates and reviews the results with the chairman of the board and the chair of the HRC to identify key themes and possible objectives for the coming year.	
		The chairman of the board, together with the chair of the HRC, leads an incamera discussion of the results with the HRC and then with the board (with the CEO absent), and meets with the CEO to provide feedback.	
		The CEO's corporate goals and objectives, which include performance indicators and key milestones relevant to the CEO's compensation, are reviewed and recommended by the HRC and approved by the board.	

Throughout the year, the corporate governance committee monitors the implementation of the action plans addressing the board priorities and each committee monitors its own activities to address the development opportunities it has identified through the assessment. The corporate governance committee also monitors how well the chairman and the other committees implement action plans against their objectives to see that they are appropriately addressed. Input from the board feedback process is also taken into account when considering the director nominees to be recommended for election at the annual shareholders' meeting.

The corporate governance committee identifies any recurring themes across committees to be dealt with at a governance level and oversees the continued improvement in board and committee processes for agenda time management, advance materials, and presentations.

Retirement Age and Term Limits

The Corporate Governance Guidelines provide that no director will serve beyond the annual meeting following his or her 75th birthday. Subject to this limit, as well as receiving solid annual performance assessments and being annually re-elected by shareholders, directors may serve on the board for up to 10 years. On the recommendation of the corporate governance committee, the board may extend the term of a director for up to five additional years. In exceptional circumstances, on the recommendation of the corporate governance committee, the board may extend the maximum 15-year term of a director for up to five additional years. Pursuant to the Bank Act, the CEO of the bank is required to serve on the board for so long as he or she holds such office. The board has determined that Ms. Miller should be nominated for up to an additional 5 years based on her strong performance as a director of the bank.

Other Considerations

All directors are expected to meet the highest ethical and fiduciary standards, apply sound judgment, be knowledgeable, inquisitive and ready to engage in constructive challenge about the issues facing the bank, and be committed to the board and the bank.

The composition of the board must meet Bank Act residence and affiliation requirements and all directors must meet the qualifications for directors set out in the Position Description for Directors (www.td.com/governance/ charters.jsp). Non-management directors are expected to meet the standards for independence from management established pursuant to the Director Independence Policy.

The corporate governance committee also considers whether each new nominee's ability to make a valuable contribution to the Board, including whether they can devote sufficient time and resources to their duties as a board member. Directors must be committed to diligent attendance at board and committee meetings, and to full preparation for and participation in such meetings. If a director attends fewer than 75% of board and committee meetings during the fiscal year, the corporate governance committee will inquire into the situation and take steps to work with the director to improve attendance. Attendance is taken into consideration in the nomination process.

Election of Directors and Majority Voting Policy

If a director nominee in an uncontested election receives, from the common shares voted at the meeting in person or by proxy, a greater number of shares withheld than shares voted in favour of his or her election (i.e., the nominee is not elected by at least a majority of 50% + 1 vote), he or she must immediately tender his or her resignation to the chairman of the board. The corporate governance committee and the board will expeditiously consider the director's offer to resign. The board will accept the resignation offer unless there are exceptional circumstances, and the resignation will take effect as soon as the board accepts it. The board must make its final determination within 90 days of the relevant shareholders' meeting and promptly announce that decision (including, if applicable, the reasons for rejecting the resignation) through a news release. Any director who tenders his or her resignation pursuant to this policy will not participate in any deliberations on the resignation offer by the corporate governance committee or board. In the event any director fails to tender his or her resignation in accordance with this policy, the board will not re-nominate the director. The board is not limited in any action it may take if a director's resignation is accepted, including appointing a new director to fill the vacancy. This policy does not apply in situations where the number of nominees exceeds the number of directors to be elected.

COMPENSATION GOVERNANCE

Director Compensation

The corporate governance committee reviews director compensation to satisfy itself that it is competitive in the marketplace and aligns directors' and shareholders' interests. The board determines the adequacy and form of director compensation based on the corporate governance committee's recommendation. Further information on director compensation can be found in the "Director Compensation" section of this circular.

Executive Compensation

The objective of the bank's compensation strategy is to attract, retain and motivate high performing executives to create sustainable value for shareholders over the long-term.

The bank's executive compensation program is overseen by the HRC and is based on the principles outlined below and described more fully in the "Approach to Executive Compensation" section of this circular:

- align with the bank's business and talent strategy
- effective risk management
- align to shareholder interests

- good corporate governance
- pay for performance
- · pay competitively

The HRC, in consultation with the committee's independent advisor, Frederic W. Cook & Co., Inc., reviews and approves, or recommends to the board for approval, the salary, annual cash incentive, and equity compensation awards for certain executive officers. These include the named executive officers listed in the Summary Compensation Table in the "2016 Performance and Compensation" section of this circular, other members of the senior executive team, heads of oversight functions, and the 50 highest paid employees across the organization. The HRC also approves aggregate compensation awards under all executive compensation and equity plans, and has oversight accountability for all material employee compensation plans. The HRC also reviewed the executive compensation disclosure in this circular before it was approved by the board and made public. To support the objective of striving to be a market leader on governance issues, the bank has adopted certain policies and processes that align with best practices and ensure that risk is appropriately considered in compensation plans, including:

- at year end, the chief risk officer presents an enterprise risk appetite scorecard to the risk and human resources committees to allow for appropriate consideration of risk when determining the amount of compensation to be awarded and if any adjustments to maturing deferred compensation are appropriate;
- any changes to the plan design for material compensation plans must be reviewed and endorsed by the chief risk officer to ensure that the design does not create an incentive for risk taking beyond the bank's risk appetite;
- all bank executives and all TD Securities employees are evaluated on governance, control, and risk management behaviours as part of the annual performance assessment process. Results from this assessment are considered when year-end performance and compensation decisions are made;
- the HRC has discretion to reduce annual incentive awards (including cash and equity based incentives) to zero under all executive plans;
- the HRC has discretion to reduce or cancel unvested deferred compensation;
- a claw back feature is included in all executive compensation plans;
- a significant portion of compensation for all executives is awarded as equity which vests after a minimum of three years; and
- share ownership requirements including post-retirement holding requirements for the most senior executives

Information on the HRC's independent advisor can be found in the "Independent Advisors" section of the Report of the Human Resources Committee.

CEO Compensation

The board annually assesses the CEO's performance against pre-defined goals and objectives. In consultation with its independent advisor, the HRC recommends the CEO's salary, annual cash incentive and equity compensation to the board for approval. The CEO's evaluation includes an assessment of his personal integrity as well as the culture of integrity he and other executive officers have established throughout the bank. For a detailed analysis of the CEO's compensation in fiscal 2016, see the "CEO Compensation" section of this circular

BOARD COMMITTEES

The board has four committees: audit, corporate governance, human resources, and risk. More information on these committees can be found above in "Report of the Human Resources Committee" and below in the "Reports of the Board of Directors and Committees" section of this Schedule A.

The board of directors is committed to acting in the best interests of the bank and its shareholders. The board fulfills its role directly and through committees to which it delegates certain responsibilities. The composition requirements for each of the board's committees are set out in their respective charters. The board approves the composition of each committee on the recommendation of the corporate governance committee, and can remove members in accordance with applicable rules and regulations and any other relevant considerations. In recommending appropriate membership on committees, the corporate governance committee strives to constitute each committee with directors with the right mix of experience, expertise and perspectives to enable the committee to carry out its responsibilities. Each independent director should serve on at least one committee each year. Each committee may conduct all or part of any meeting in the absence of management. Each committee includes such in-camera sessions on its meeting agendas. For example, the audit committee meets on its own as well as separately with each of the CEO, chief financial officer, chief auditor, chief compliance officer, global anti-money laundering officer and shareholders' auditor at each of its regularly scheduled quarterly meetings.

Each committee reviews its charters annually to satisfy itself that it is operating effectively and meeting or exceeding regulatory and shareholder expectations. The board approves changes to the charters on the recommendation of the corporate governance committee. Each committee establishes annual objectives as a focus for its core responsibilities and activities and to help prioritize the committee's time and effort throughout the year. The committees measure progress against their objectives throughout the year. The charter for each committee is available at www.td.com/governance/charters.isp.

REPORTS OF THE BOARD OF DIRECTORS AND COMMITTEES

The board and its committees are focused on the continued review and improvement of the bank's governance policies and procedures to be sure they meet or exceed evolving regulatory and market environments in which the bank operates. The reports of the board and its committees below are all as at October 31, 2016.

REPORT OF THE BOARD OF DIRECTORS

The board's activities are conducted in accordance with the responsibilities set out in the board's charter (see "Board Mandate" in this Schedule A for details). The board believes that it has fulfilled its responsibilities in fiscal 2016. In carrying out these responsibilities, the board, as a whole, particularly focused on the following initiatives:

Succession Planning

- Reviewed the bank's ongoing succession planning and talent management strategy and plans behind key leadership roles.
- Approved changes to the senior executive team and the bank's organization structure.

Strategy

- Reviewed the bank's strategic plans with management, including by evaluating the major risks facing the bank and the bank's strategy and approach to address these risks, and focusing on organic and acquisition growth opportunities, customer experience in new digital and distribution channels, and the strategic implications of new and potentially disruptive technologies and business models for the bank's competitive position.
- Focused on the bank's technology infrastructure and capabilities, including overseeing and reviewing technology initiatives underway to improve agility, speed and cost effectiveness, as well as the technology initiatives in each of the bank's businesses.
- Regularly engaged management in constructive dialogue regarding the impact strategic decisions could have on the bank's growth and long-term value and provided appropriate challenge and guidance to management.
- Provided input on the draft strategic plan and subsequently approved the bank's 2016 integrated plan, including the long-term strategic plan and the financial, capital and liquidity plans.

Risk Management

- Focused on the bank's risk appetite and, upon the recommendation of the risk committee, approved the bank's risk appetite statement.
- Reviewed the bank's enterprise-wide stress testing, including the impacts of the stress tests on the bank's capital and earnings.
- Reviewed the bank's cyber security program, including threat readiness and resilience and regulatory oversight.

Financial Reporting

• On the recommendation of the audit committee, approved the bank's interim and annual consolidated financial statements, accompanying management's discussion and analysis, and earnings news releases on quarterly and annual results.

Operations

- Considered the risks facing the bank's various businesses as part of the regular reporting by the bank's business leaders, and oversaw the operations of the bank's businesses in light of the board-approved strategic plan.
- Focused on initiatives to reduce costs and manage expenses in a sustainable manner and to achieve greater operational effectiveness.

The reports of the board's committees, outlining their key charter responsibilities and highlighting their key activities and accomplishments for fiscal 2016, are provided in this circular. Detailed disclosure of the bank's corporate governance policies and practices are set out above in this Schedule A. Additional information relating to corporate governance at the bank is also available at www.td.com/governance.

REPORT OF THE CORPORATE GOVERNANCE COMMITTEE

Committee Members (at fiscal year-end)

Brian M. Levitt (chair); William E. Bennett; Karen E. Maidment; and Alan N. MacGibbon

Independence

The committee is composed entirely of independent directors

Meetings

4 during fiscal 2016

Charter Review

The committee reviewed its charter and is satisfied that it has fulfilled its responsibilities for fiscal 2016

Responsibilities

The corporate governance committee, chaired by the chairman of the board, is responsible for fostering a healthy governance culture at the bank and for developing and enhancing the bank's corporate governance practices and standards. The committee's main responsibilities, as set out in its charter, include:

- setting the criteria for selecting new directors and the board's approach to director independence
- identifying individuals qualified to become board members and recommending to the board the director nominees for the next annual shareholders' meeting and recommending candidates to fill vacancies on the board that occur between meetings of the shareholders
- developing and recommending to the board a set of corporate governance principles, including a code of conduct and ethics, aimed at fostering a healthy governance culture at the bank
- reviewing and recommending the compensation of the non-management directors of the bank
- satisfying itself that the bank communicates effectively with its shareholders, other interested parties and the public through a responsive communication policy
- facilitating the evaluation of the board and committees
- overseeing an orientation program for new directors and continuing education for directors
- monitoring the functions of the Ombudsman, including by reviewing with the Ombudsman periodic reports on the activities of the Office of the Ombudsman

The committee meets regularly without management present and separately with the General Counsel.

2016 Highlights

In carrying out its responsibilities, the committee particularly focused on the following initiatives to further improve the bank's governance practices and standards:

Board Composition

• As part of its ongoing oversight of board succession, continued to address board composition, recruitment (including maintaining the balance of fresh perspectives and the necessary experiences, skills and competencies) and continuing education.

Committee Chair Succession

• Considered the structure and composition of the board's committees, and appointed new Audit, Human Resources and Risk Committee Chairs.

Governance **Developments**

- As part of its continued review and improvement of governance policies and practices, approved further enhancements in keeping with evolving regulatory and market expectations.
- Implemented and continued to exceed a goal that women and men each comprise at least 30% of the bank's independent directors.
- Implemented a new board interlock policy

Regulatory Requirements

- Engaged in considerable discussion related to the ways in which the board and each of its committees meets the expectations of the bank's regulators, various supervisory bodies and other stakeholders, all of which continued to increase during 2016, including the governance structure of the bank's U.S. intermediate holding company (IHC).
- Oversaw the effectiveness of the governance structure of the IHC in complying with the enhanced prudential standards established by the Board of Governors of the Federal Reserve System under the U.S. Dodd-Frank Wall Street Reform and Consumer Protection Act.

Subsidiary Governance

 Oversaw enhanced linkages between the bank's board and the board of directors of the IHC and the bank's U.S. banking subsidiaries, including board and committee membership overlaps between the bank, IHC and U.S. banking subsidiaries.

Corporate Responsibility

Reviewed the bank's Corporate Responsibility Report with management and received
a report on the bank's relative performance in various rankings and ratings as well as
an update on progress in setting corporate responsibility goals and targets.

Ombudsman

 Oversaw the Ombudsman and considered key themes for complaints escalated to the Ombudsman or external complaints bodies and efforts within the bank to improve customer problem resolution.

REPORT OF THE AUDIT COMMITTEE

Committee Members (at fiscal year-end)

Alan N. MacGibbon* (chair); William E. Bennett*; Brian C. Ferguson*; Jean-René Halde; Claude Mongeau*; and Irene R. Miller* (*audit committee financial experts)

Independence

The committee is composed entirely of independent directors

Meetings

8 during fiscal 2016 (including 2 joint sessions with the risk committee)

Charter Review

The committee reviewed its charter and is satisfied that it has fulfilled its responsibilities for fiscal 2016

Responsibilities

The audit committee is responsible for supervising the quality and integrity of the bank's financial reporting, which includes overseeing the integrity of the bank's financial controls and the effectiveness of the internal and external audit functions. Members of the committee are expected to be financially literate or willing and able to acquire knowledge quickly, and at least one member must be an audit committee financial expert, as defined in applicable regulatory requirements. The committee's main responsibilities, as set out in its charter, include:

- overseeing reliable, accurate and clear financial reporting to shareholders
- overseeing the effectiveness of internal controls, including internal controls over financial reporting
- directly responsible for the selection, compensation, retention and oversight of the work of the shareholders' auditor — the shareholders' auditor reports directly to the Committee
- receiving reports from the shareholders' auditor, chief auditor, chief compliance officer and global antimoney laundering officer, and evaluating the effectiveness and independence of each
- overseeing the establishment and maintenance of processes that ensure the bank is in compliance with the laws and regulations that apply to it as well as its own policies
- acting as the audit committee and conduct review committee for certain subsidiaries of the bank that are federally-regulated financial institutions and insurance companies
- receiving reports on and approving, if appropriate, certain transactions with related parties

The committee meets regularly without members of management present, and separately with each of the shareholders' auditor, the chief executive officer, the chief financial officer, the chief auditor, the chief compliance officer, and the global anti-money laundering officer.

2016 Highlights

In carrying out its responsibilities, the committee particularly focused on the following initiatives:

Oversight of Internal Controls

- Reviewed information with respect to testing of internal controls over financial reporting and the results thereof, and monitored key internal control issues, the associated risks, and the status of corrective actions.
- Received updates from the internal audit, finance, compliance and global anti-money laundering functions to satisfy itself that there are adequate resources with experience and knowledge in each of the key oversight functions as well as appropriate succession planning for all key resources.
- Received regular updates from the bank's chief auditor on the status of major project audits, effectiveness of key controls, emerging risks, and enterprise-wide themes.
- Reviewed and approved the annual audit plan, including the risk assessment methodology to satisfy itself that the plan is appropriate, risk-based and addresses all the relevant activities and significant risks over a measurable cycle and there are sufficient resources to carry out the plan.

Oversight of Shareholders' Auditor

- Oversaw the bank's annual and quarterly financial reporting process, including the work of the shareholders' auditor.
- Conducted the annual evaluation of the shareholders' auditor, including in respect of: the auditor's independence, objectivity and professional skepticism; quality and qualifications of the engagement team, including the lead partner, and quality of the communication and service provided.
- Received updates on the action plans resulting from the evaluation.
- Reviewed the annual independence report of the shareholders' auditor and received updates from the shareholders' auditor on accounting and auditing developments.
- Recommended to the board for recommendation to the shareholders the appointment of the shareholders' auditor.
- Reviewed recent regulatory developments globally affecting auditors and their impact on the bank, including the SEC concept release on audit committee disclosure.

IFRS and Regulatory Requirements, including Disclosures

- Oversaw the bank's reporting under International Financial Reporting Standards (IFRS).
- Received an educational update and oversaw the Bank's IFRS 9 Impairment Program including the project status, key accounting and risk design concepts, and management's internally assessed level of sophistication in contemplation of the Global Public Policy Committee paper on the Implementation of IFRS 9 Impairment Requirements.
- Reviewed enhanced disclosures mandated by OSFI and by the SEC and management's annual report disclosure improvements.
- Reviewed the correspondence between regulators and the bank related to financial reporting.

Compliance

- Received updates on consumer compliance and the implementation of the U.S. Dodd-Frank Wall Street Reform and Consumer Reform Act.
- Reviewed information with respect to compliance testing and monitoring issues in addition to ongoing regulatory updates.
- Received regular updates from the bank's chief compliance officer on the effectiveness of key regulatory controls and emerging risks.
- Reviewed information with respect to the bank's Volcker Compliance Program including effectiveness reports by Internal Audit and Compliance.
- Provided effective challenge on the approach and methodology of assessing compliance department effectiveness and developing the compliance department's annual plan, and reviewed and approved the compliance department's annual plan.
- Considered the results of the Compliance independent third-party assessment as part of the committee's assessment of the effectiveness of the Compliance function.

Anti-Money Laundering/ Terrorist Financing

- Reviewed and approved the bank's global anti-money laundering (AML) department's annual plan, including the bank's global AML strategic priorities.
- Oversaw the execution of the bank's global anti-money laundering/anti-terrorist financing (ATF) programs, including economic sanctions requirements, including by reviewing regular reports by the global anti-money laundering officer on the design, operation and status of key initiatives of the AML/ATF program.
- Considered the results of the AML independent third-party assessment as part of the committee's assessment of the effectiveness of the AML function.

For further information on the audit committee, see the discussion under the heading "Pre-Approval Policies and Shareholders' Auditor Service Fees" in the bank's 2016 annual information form (www.sedar.com or www.td.com/investor/other.jsp).

REPORT OF THE RISK COMMITTEE

Committee Members (at fiscal year-end)

William E. Bennett (chair); Amy W. Brinkley; Colleen A. Goggins; David E. Kepler; Alan N. MacGibbon; and Karen E. Maidment

Independence

The committee is composed entirely of independent directors

Meetings

9 during fiscal 2016 (including 2 joint sessions with the audit committee and 1 joint session with the HRC)

Charter Review

The committee reviewed its charter and is satisfied that it has fulfilled its responsibilities for fiscal 2016

Responsibilities

The risk committee is responsible for overseeing the management of the bank's risk profile and approving enterprise-wide risk management frameworks and policies that support compliance with the bank's risk appetite and reinforce the bank's risk culture. The committee's main responsibilities, as set out in its charter, include:

- Approving the Enterprise Risk Framework (ERF) and related risk category frameworks and policies that
 establish the appropriate approval levels for decisions and other measures to manage risk to which the Bank
 is exposed
- Reviewing and recommending the Bank's Enterprise Risk Appetite Statement and related measures for approval by the Board
- Overseeing the Bank's major risks as set out in the ERF
- Reviewing the Bank's risk profile and performance against Risk Appetite measures
- Providing a forum for "big-picture" analysis of an enterprise view of risk including considering trends and emerging risks

The committee meets regularly without members of management present, and separately with each of the chief executive officer and the chief risk officer without other members of management present. The committee, together with the full board of directors, remains focused on providing strategic counsel and fostering substantive dialogue with management on risk matters.

2016 Highlights

In carrying out its responsibilities, the committee particularly focused on the following initiatives:

Enterprise Risk and Risk Appetite Frameworks:

- Reviewed and approved the bank's enterprise risk and risk appetite governance frameworks, which continue to enhance the bank's risk culture and organizational understanding of how the bank views risk, its risk tolerances and escalation requirements at the enterprise level as well as the business unit and product line level.
- Received in-depth presentations from executives focused upon the application of and performance against risk appetite in their respective business segments.
- Reviewed and provided input throughout the year on the updates and proposed enhancements to the bank's risk appetite statement prior to recommending the revised risk appetite statement to the board for approval.
- Reviewed Risk Management's assessment of the bank's risk performance against the risk appetite statement as a key consideration in the decision making process for senior management compensation.
- Oversaw the further enhancement and development of risk frameworks for all of the bank's major risk categories.

Governance, Risk and Control:

- Engaged in in-depth presentations on cybersecurity, including updates on the evolving threat landscape, application security, threat detection and intelligence, and enhancements to controls, incident response and resiliency capabilities.
- Reviewed and approved the bank's resolution plan and received reporting on testing activities and preparation for the recovery plan.
- Approved updates to the bank's technology risk management and information security program to align with the enterprise risk framework and risk appetite statement.
- Received reports and engaged in discussions with executives from each of the Bank's primary business segments covering management's oversight of key risks and challenges.
- Reviewed management updates on residential secured lending, environmental risk, supplier risk management, and risk data aggregation and risk reporting (RDARR).

Emerging Risk

 Reviewed emerging risk updates in enterprise risk dashboard reporting and discussed how the bank manages emerging risks, including planning for uncertain, systemic and unexpected impacts.

Risk Culture

- Continued focus on ensuring the bank supports a culture which promotes accountability, escalating and promptly resolving issues, learns from past experiences, and encourages open communication and transparency on all aspects of risk taking.
- Received reporting on the culture of integrity and ethical personal and business conduct.

Risk Management Activities

- Reviewed presentations on risk management activities, including compliance with risk management policies and risk limits, reports relating to the internal capital adequacy assessment process, the results of enterprise stress testing to identify and assess bank specific risks, inform risk tolerances and support strategic decisions, and an in-depth review of the bank's credit portfolio.
- Received management presentations on issues of specific relevance, such as impacts of regulatory change, TD's hedging programs, as well as the direct and indirect impact on the Bank of oil price levels and trends.
- Oversaw Treasury and Balance Sheet Management non-trading market and liquidity risks and related activities.
- Assessed the adequacy of Risk Management's annual budget and resource plan, and assessed the effectiveness of the function.

Risk Management Reports

- Reviewed the quarterly enterprise risk dashboards, and approved further enhancements to improve reporting of the bank's top and emerging risks.
- Formalized the reporting of Model Risk Management as a separate major risk category.
- Received updates on the management of and significant exposures relating to the bank's major risk types.
- Monitored management action plans addressing recommendations from the Risk Management independent third-party assessment as part of the committee's assessment of the effectiveness of the Risk Management function.

SHAREHOLDER INQUIRIES

For information on voting your common shares at the meeting, see the "Voting Information" section in this circular. For other inquiries, see the contact information set out below.

If you:	And your inquiry relates to:	Please contact:
Are a registered shareholder (your name appears on your TD share certificate)	Missing dividends, lost share certificates, estate questions, address changes to the share register, dividend bank account changes, the dividend reinvestment plan, eliminating duplicate mailings of shareholder materials, or stopping (or resuming) receiving annual and quarterly reports	Transfer Agent CST Trust Company P.O. Box 700, Station B Montreal, Quebec H3B 3K3 1-800-387-0825 (Canada or U.S. only) or 416-682-3860 Facsimile: 1-888-249-6189 or 1-866-781-3111 (for sending proxies) Email: inquiries@canstockta.com www.canstockta.com
Hold your shares through the Direct Registration System in the United States	Missing dividends, lost share certificates, estate questions, address changes to the share register, eliminating duplicate mailings of shareholder materials, or stopping (or resuming) receiving annual and quarterly reports	Co-Transfer Agent and Registrar Computershare P.O. Box 30170 College Station, Texas 77842-3170 or 211 Quality Circle, Suite 210 College Station, Texas 77845 1-866-233-4836 1-800-231-5469 (for TDD for hearing impaired) 201-680-6578 (for shareholders outside of U.S.) 201-680-6610 (for TDD shareholders outside of U.S.) www.computershare.com
Beneficially own shares that are held in the name of an intermediary	Your shares, including questions regarding the dividend reinvestment plan and mailings of shareholder materials	Your intermediary

Annual and Quarterly Reports and Voting Results

Beneficial owners who wish to have quarterly financial statements of the bank for the next year delivered to them must complete and return the enclosed Request for Quarterly Reports; registered shareholders must mark the box identified as "Request for Quarterly Reports" on the enclosed form of proxy. Electronic delivery of quarterly reports is not available to shareholders at this time. However, to access the bank's quarterly reports to shareholders as soon as they are released, please go to the Investor Relations section of the bank's website on the day of release (www.td.com/investor/qr_2017.jsp). Registered shareholders may cease to receive the bank's annual reports, containing the bank's annual financial statements and annual MD&A, by marking the annual report waiver box at the bottom of the form of proxy. You will not receive an annual report if you mark the annual report waiver box at the bottom of the form of proxy; otherwise, the annual report will continue to be sent to you. If you previously elected not to receive annual reports and wish to resume their receipt, please contact CST Trust Company, the bank's transfer agent, at the address noted above.

If you wish to receive a copy of the voting results from the meeting, you may find them on the bank's website (www.td.com/investor-relations/ir-homepage/annual-meetings/2017/index.jsp) or on www.sedar.com or www.sec.gov. You may also contact TD Shareholder Relations for a printed copy to be mailed to you.

For all other shareholder inquiries: To communicate directly with independent directors:

Please contact TD Shareholder Relations,

- By phone at 416-944-6367 or 1-866-756-8936
- By mail to:

The Toronto-Dominion Bank c/o TD Shareholder Relations P.O. Box 1, Toronto-Dominion Centre Toronto, Ontario M5K 1A2

• By email to tdshinfo@td.com

You may contact the independent directors through the Chairman of the Board,

By mail to:

Mr. Brian M. Levitt Chairman of the Board The Toronto-Dominion Bank P.O. Box 1, Toronto-Dominion Centre

Toronto, Ontario M5K 1A2

 By email c/o TD Shareholder Relations to tdshinfo@td.com Emails addressed to Mr. Levitt expressing an interest in communicating directly with the independent directors via the chairman will be communicated to Mr. Levitt.



